

# YIRGINIA TECH

# 2010 VOLLEYBALL

#### **Schedule**

		_			
C		1 - 1	11.1	CI .	
( ON	ncast	ı aav	ี่ VOI	( Ia	יככור

Aug. 27 28	Fri. Sat.	vs. Chattanooga vs. Xavier at Tennessee	5 p.m. 10 a.m. 7 p.m.
Sept. <b>3</b>	Hilton ( Fri. Sat.	Garden Hokie Invitational Coastal Carolina Long Island Jacksonville State	7 p.m. Noon 7 p.m.
	Wester	rn Kentucky Tournament	
10	Fri.	vs. Central Arkansas	9 a.m.
		at Western Kentucky	2 p.m.
11	Sat.	vs. Missouri	4 p.m.
	_	avalier Invitational	
17	Fri.	at Virginia*	7 p.m.
18	Sat.	vs. Towson	4 p.m.
24	Fri.	at Miami*	7 p.m.
26	Sun.	at Florida State*	1 p.m.
Oct. 1	Fri.	Clemson*	7 p.m.
2	Sat.	Georgia Tech*	6 p.m.
8	Fri.	at Maryland*	7 p.m.
10	Sun.	at Boston College*	1 p.m.
14	Thu.	Duke*	7 p.m.
15	Fri.	Wake Forest*	7 p.m.
22	Fri.	at North Carolina*	7 p.m.
23	Sat.	at NC State*	7 p.m.
29	Fri.	Florida State*	7 p.m.
30	Sat.	Miami*	6 p.m.
Nov. 5	Fri.	Boston College*	7 p.m.
6	Sat.	Maryland*	6 p.m.
12	Fri.	at Georgia Tech*	7 p.m.
13	Sat.	at Clemson*	6 p.m.
18	Thu.	at Wake Forest*	7 p.m.
19	Fri.	at Duke*	4 p.m.
26	Fri.	Virginia*	7 p.m.

\*Denotes Atlantic Coast Conference match All home matches in **bold** All times local to site and subject to change

#### WHAT IS A HOKIE?

That's the most often-asked question in Virginia Tech athletics. The answer leads all the way back to 1896 when Virginia Agricultural and Mechanical College changed its name to Virginia Polytechnic Institute. With the change came the necessity for writing a new cheer and a contest for such a purpose was held by the student body. Senior O.M. Stull won first prize for his "Hokie" yell, which is still used today. Later, when asked if "Hokie" had any special meaning, Stull explained the word was solely the product of his imagination and was used only as an attention-getter for his yell. It soon became a nickname for all Tech teams and for those people loyal to Tech athletics. The official school colors – Chicago maroon and burnt orange – also were introduced in 1896. They were chosen because they made a "unique combination" not worn elsewhere at the time.

#### **Quick Facts**

#### UNIVERSITY INFORMATION

Location	Blacksburg, Va.
Founded	1872
Enrollment	31,000
Colors	Chicago maroon & burnt orange
Nickname	Hokies
Facility	Cassell Coliseum (10,052)
Conference	Atlantic Coast Conference
President	Charles W. Steger
Director of Athletics.	Jim Weaver
Senior Woman Admi	nistratorSharon McCloskey

#### **VOLLEYBALL STAFF**

Head Coach (Year at Tech)	Chris Riley (5th)
Volleyball by Phone	(540) 231-5037
Volleyball by Email	criley1@vt.edu
Record at Tech/Career	70-55/214-109
Asst. Coach (Year at Tech)	Shelbylynn McBride (5th)
Asst. Coach (Year at Tech)	Jolene Shepardson (1st)
Asst. Coach (Year at Tech)	Aaron Shepardson (1st)

#### **VOLLEYBALL INFORMATION**

2009 Record	19-12
Conference Record	9-11 (T-7th, ACC)
Starters Returning/Lost	5/1+Libero
Letterwinners Returning/Lost	11/6
Newcomers	6
Basic Offense	5-1

#### **VOLLEYBALL HISTORY**

First Year of Volleyball	1977
All-Time Record	591-526-3 (.528)
Home Record	294-126 (.700)

#### **ATHLETICS COMMUNICATIONS**

Assistant AD for Athletics Commu	nications Dave Smith
Volleyball Contact	Marla Glasser
Glasser by Phone	(540) 231-1494
Glasser by Email	marla@vt.edu
Secretary	Donna Smith
Athletics Communications Mai	n Line(540) 231-6726
Athletics Communications Fax.	(540) 231-6984
Website	www.hokiesports.com

Virginia Tech does not discriminate against employees, students, or applicants on the basis of race, color, gender, sexual orientation, disability, age, veteran status, national origin, religion or political affiliation. Anyone having questions concerning discrimination should contact the Equal Opportunity and Affirmative Action Office at (540) 231-7500.

## TABLE OF CONTENTS

2010 Season Outlook	2-3
Head Coach Chris Riley	4
Asst. Coaches/Support Staff	5
2010 Roster	6
Player Profiles	7-18
All-Time Letterwinners	19
2009 Review/Statistics2	
Records2	
All-Time Series Records	25
Year-By-Year Results2	6-29
Honors and Awards 3	0-31
Media Information	32

CREDITS: The 2010 Virginia Tech volleyball media guide is a publication of Virginia Tech Athletics Communications, written to assist the working media and designed to aid all media members in their coverage of Virginia Tech volleyball. This guide was written by Marla Glasser and Kevin Hunt. Design by Glasser, Hunt, and David Knachel. Photography by Knachel. This book was printed by PPI Sports, Minneapolis, Minn.

Additional copies of the media guide may be purchased online at the "Media Guide Store" on www.hokiesports.com.

Guides for all sports will be added to the inventory as they become available.

## 2010 Season Outlook

The Virginia Teach Hokies are coming off a strong 2009 season, finishing with a 19-12 overall record and going 9-11 in ACC play. The Hokies achieved a 12-3 record in Cassell Coliseum, picking up the most home wins since 1998, when the Hokies went 12-2 on their own court. It was just the sixth time in Hokie history that the team has won 12 or more matches at home.

"Last season, we carried on the winning tradition that we've started here and that allowed for our level of success to continue to grow as a program," head coach Chris Riley said. "We were ranked as high as 39th in the nation last year, and we are looking to match that and go even higher in this upcoming season."

The Hokies are still looking for their first ever NCAA tournament bid, and coach Riley believes the time has come for the Hokies to reach the postseason. "Our primary goal is to get better every day," Riley said. "We won't talk about wins and losses, but focus on improving on the floor every time we play. If we take it one day at a time, our postseason goal will take care of itself."

Now, as Tech returns 11 letter winners, including five starters, the Hokies are set for an exciting 2010 season.

#### **SETTERS**

The Hokies return junior setter Erin Leaser this season, and she will be joined by freshman Allison Munter. In her rookie season, Leaser was fifth all-time among Hokie freshmen with 1,084 assists. As a sophomore, she increased



#### **Erin Leaser**

- Led the ACC with 1,335 assists in 2009Second in the ACC and 24th in the nation,
- averaging 11.22 assists per set
   Named VaSID Second-Team All-State
- Tallied eight double-doubles and eight double-digit dig matches
- Second on the team with 21 service aces

her season total to 1,335, averaging 11.22 per set, which ranked her first in the ACC and 24th in the nation. The Allentown, Pa., native had a career-high 65 assists on Oct. 23, 2009, to help lead the Hokies to a 3-2 road victory over Boston College. Leaser also earned a team-best eight double-doubles, including recording 56 assists and 12 digs at North Carolina on Nov. 8.

Munter, a freshman from Chesapeake, Va., will provide depth at the setter position. A three-year letter winner for Grassfield High School and a member of the Coastal Virginia Volleyball Club, she was the Southeastern District Player of the Year and First Team All-Tidewater last season.

"We expect our setters to control the floor and be our quarterbacks at all times," Riley stated. "Erin is able to separate our team from the rest of the conference, which will be a key to continuing to climb in the ACC."

#### **OUTSIDE HITTERS**

Junior Justine Record and sophomore Jennifer Wiker return to the court this year after a very successful 2009 season at outside hitter. Record, who hails from Redwood City, Calif., led the Hokies in kills (333) and service aces (53) last season. Her 53 service aces ranked her second in the ACC and 22nd in the nation. She had a team-best 20 double-digit kill matches, 12 double-digit dig matches, and eight double-doubles on the season. Record was named ACC Player of the Week on Oct. 19 after recording 26 kills and 15 digs in an important 3-2 victory over Clemson. Her outstanding season led to her being named Second Team All-State by the Virginia Sports Information Directors (VaSID).

Wiker enters her second season after a strong year as a redshirt freshman in 2009. The Charlotte, N.C., resident played in 94 sets, appearing in 30 of the Hokies' 31 matches, and recorded 205 kills and 44 blocks on the season. She notched five double-digit kill matches, including earning 17 kills against Albany on Sept. 19, and again at Miami on Sept. 27.

Freshman Samantha Gostling, "one of the most heralded outside hitters to come through this season," according to Riley, joins the two returners in the front row. The Charlotte, N.C., native was the Southwestern Player of the Year in 2009 and selected by prepvolleyball.com as one of the Top 100 Senior Aces. She was named Ardrey Kell's Best All-Around Athlete three years in a row, Hitting Efficiency twice, all-conference three times, and an all-tournament Player in 2007. Additionally she won the United States Marine Corps Distinguished Athlete Award last spring.

"Our outside hitters will be young, but they have a wealth of experience at all levels of play," noted Riley. "Justine is the most veteran, but we have two tremendously talented youngsters, and I expect them to be the most physical group on the pins."



#### **Justine Record**

- Led the Hokies in kills (333), kills per set (2.80) and service aces (53)
- Named VaSID Second-Team All-State
- ACC Player of the Week on October 19
- Had a team-best 20 double-digit kill matches
- Second on the team with 302 digs

#### MIDDLE BLOCKERS

The Hokies hold on to four outstanding middle blockers and pick up the talented Victoria Hamsher to solidify a very talented front row. Senior Felicia Willoughby, who slashed several Tech blocking records in her rookie season, returns to the middle after earning several postseason accolades last year. Willoughby, who hails from Pleasanton, Calif., was third in the ACC in blocks (114), and was one kill shy of the team high, with 332 on the season. After her first three seasons as a Hokie, she is in second place all-time with a career .320 hitting percentage, and she is in fourth in both block assists and total blocks. Willoughby, who averages 142.7 blocks a season, is just 66 blocks away from becoming Tech's all-time blocking leader, and needs just 22 block assists to lead that category as well.

Willoughby is the Hokies' first ever two-time All-America honoree, garnering honorable mentions the past two seasons, and is also a two-time All AVCA-East Region selection, a three-time All-ACC selection, a two-time VaSID First Team All-State selection, a two-time Preseason All-ACC selection, and the 2009 VT Tournament MVP. As a rookie, she led the Hokies to 10th in the nation in blocks per set, and was 20th in the category individually. Additionally, she finished the 2008 season in

ninth in the NCAA in hitting percentage, at .402.

Sophomore Cara Baarendse enters her second season after an outstanding rookie campaign in 2009. The Mason, Ohio, native led the Hokies and was tied for fourth in the ACC in hitting percentage with a .354 clip, which broke Tech's all-time freshman record and is third overall all-time for the Hokies. Baarendse had 14 double-digit kill matches, notching 280 total kills on the season, and was second on the Hokies in blocks, with 67. Following the season, Baarendse was named to the ACC All-Freshman team and earned All-ACC Academic honors.

Junior Kirsty Blue "has developed into a real blocking presence in the front row," according to Riley, "and will compete for playing time early in the season." The Geneva, Fla., resident appeared in just 52 sets last season, but averaged 0.73 blocks per set and 1.35 kills per set, hitting .277 on the season.

Sophomore Liz Trinchere, the Hokies' final returning middle blocker, is "really becoming a better offensive weapon," Riley stated. "She has the ability to hit off one foot, so she will be a solid right side for us in years to come." The Salem, Va., native appeared in just two



#### **Felicia Willoughby**

- Notched 332 kills and a team-high 139 blocks
- First two-time All-American in school history
- Currently leads all Hokies as a career .320 hitter
- Two-time AVCA All-East Region and threetime First-Team All-ACC
- Second all-time in single-match blocks, notching 13 at North Carolina

matches last season, but her development in the spring will positively influence her playing prospects this year.

Victoria Hamsher comes to Tech as "one of the most decorated middle blockers in the country. We see her having a really bright future," Riley commented, "as she physically has all the tools to be a dominant attacker and blocker in the ACC." Hamsher, who hails from Nazareth, Pa., and is a member of Synergy Volleyball Club, was the *Express Times* Player of the Year, first team all-conference, a first

team all-star, a Lehigh Valley Conference Scholar Athlete All-Area Team member, one of prepvolleyball.com's Top 100 Senior Aces, a finalist for the Pennsylvania Gatorade Player of the Year, and a member of the Junior Olympic National All-America Team.

"We ask a lot of our middle blockers," notes Riley. "They are a very good group offensively and we have been working hard in the off-season to make the blocking unit more dynamic and cohesive. They are arguably the best offensive unit in the ACC."

#### **DEFENSE**

The Hokies have a large defensive unit this season, with four returning players and three incoming freshmen. Senior Amy Wengrenovich and sophomore Morgan O'Neill bring the most experience to the libero position. Wengrenovich, one of the team's three captains, appeared in 119 sets last season and recorded 250 digs and 19 service aces. The Lancaster, Pa., native notched 10 double-digit dig matches in 2009.

Morgan O'Neill, originally an outside hitter, will see a lot of time on defense while recovering from shoulder surgery. She is "one of the best ball control players we've ever had, and her athletic ability and great touch on the ball will guarantee her playing time in almost every match." The Atherton, Calif., resident missed the majority of the first half of the 2009 season due to injury, but played in the final 17 matches, starting Oct. 2 at Wake Forest. She recorded 69 kills and 192 digs, placing third on the team with an average of 2.46 digs per game.


Junior Kirsten Higareda worked really hard in the spring and "her defense was fantastic". Higareda, a Woodbridge, Va., native, played in 71 sets last season, appearing in 26 matches, and averaged 1.07 digs per set.

Jessica Wellman, "the heart and soul of our team, always brings with her an abundance of enthusiasm. She plays with incredible dedication and makes our team better every day." The sophomore from McKinney, Texas, appeared in just two sets last season, but hopes to see more playing time this year.

Tech brings in three newcomers to the libero position this season, Rachel Lindsey, Laura Misiewicz, and Corrie Sanders. Lindsey, a native of Summerfield, N.C., and a member of Piedmont Volleyball Club, was a four-year varsity letter-winner and two-time team captain at Northwest Guilford High School. She is a three-time all-conference selection, who earned second team all-area twice and was named to the Chapel Hill All-Tournament Team in 2008.

Misiewicz, who hails from Herndon, Va., and was a member of the Virginia League Volleyball Club, was first team all-district, second team all-region, and a two-time All-Met Honorable Mention. She was the District Tournament MVP in 2008, the 17U NVVA Club Team MVP and an All-Fairfax Girls Team selection.

Sanders, a resident of Virginia Beach, Va., and a member of the Coastal Virginia Volleyball Club, was a VHSL All-State All-Star East team



#### **Amy Wengrenovich**

- Third on the team with 230 digs, averaging 2.10 per set, and 19 service aces.
- Had 10 double-digit dig matches
- Recorded a career-high 22 digs against Virginia Commonwealth on 8/24/07
  Notched 15 kills against Fairfield on 8/31/07

member and an All-Tidewater selection.

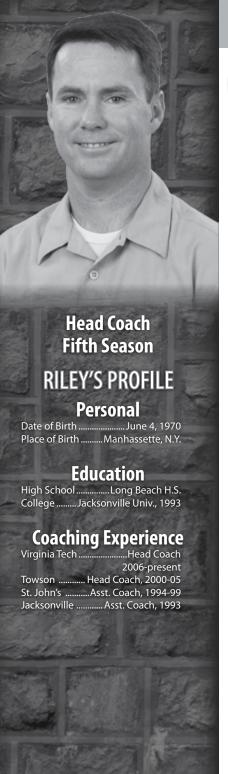
"We've got some tremendous talent in the libero group, with possibly seven players to contribute and challenge for that position, so every day should be competitive within the group."

#### **SCHEDULE**

The Hokies once again open their season with four tournaments. The team, which went 10-2 in tournament play last season, has some big challenges ahead in its 2010 nonconference opponents. The season opens on the road at Tennessee for the Comcast Lady Vol Classic on Aug. 27-28, where the Hokies will face Chattanooga and former A-10 rival Xavier. The team will have its first big challenge against the Lady Vols, who finished 2009 in the top 25.

Tech will then host its fifth annual Hokie Invitational on Sept. 3-4, where the Hokies will face three 2009 NCAA tournament teams—Coastal Carolina, Long Island, and Jacksonville State. Tech returns to the road the following two weekends for the Western Kentucky Tournament and the Cavalier Invitational.

According to Riley, "We have to learn to play better on the road. We had a great home record in 2009, and for us as a program to excel, we need to continue to push ourselves to be a better road team." By participating in such difficult tournaments this season, Riley is challenging his team to step up in the preseason in hopes that they can carry the experience into their tough ACC schedule. The Hokies once again play nine conference games at home and 11 on the road, "so in order to achieve our goal of an NCAA tournament bid, we have to win away; that's what preseason is for," Riley said. The Hokies will play every ACC team twice, once at home and once away, except for North Carolina and NC State, who they will only face on the road. The conference season starts at Virginia during their invitational on Sept. 17, and concludes on Nov. 26 at home against the Cavaliers.



## **Chris Riley**

Chris Riley is entering his fifth season as head coach of the Virginia Tech volleyball team.

Riley led the Hokies to a 12-3 record in Cassell Coliseum in 2009, picking up the most home wins since 1998, when the Hokies went 12-2 on their own court. It was just the sixth time in Hokie history that the team won 12 or more matches at home. Tech finished with a 19-12 overall record, going 9-11 in ACC play and finishing in a tie with Wake Forest for seventh. Under his direction, Felicia Willoughby once again took home several impressive awards, including AVCA First Team All-East Region and All-America Honorable Mention. Sophomores Justine Record and Erin Leaser both earned VaSID Second Team All-State honors. Senior libero Jill Gergen set a new Tech record for digs in a match, registering 37 against Clemson on October 19, and Cara Baarendse broke the record for freshman hitting percentage, going .354 on the season.

In 2008, Riley took a young squad welcoming seven newcomers and turned it into a strong ACC contender. The Hokies went 20-11, 11-9 in the ACC, winning 20 matches for the first time since 2002, and sat atop the ACC standings for much of the conference season. Tech also won 11 straight matches at one point in the season, matching the longest winning streak in school history. Sophomore Felicia Willoughby blossomed under Riley's direction, breaking the school record and leading the ACC in season hitting percentage (.402). Willoughby led the team in kills (326) and blocks (117), and captured honorable mention All-America, First Team All-AVCA East Region, First Team All-ACC and First Team All-State accolades. Riley also helped develop freshman setter Erin Leaser, who tallied 1,084 assists on the year, fifth-most among Tech freshmen all time. Leaser earned a spot on the ACC All-Freshman team, received Second Team All-State honors and was named the state's Rookie of the Year by the Virginia Sports Information Directors of America.

Riley guided a young Tech squad to a 14-18 record in 2007, and an 8-14 mark in the ACC, tying for eighth place in the conference. Riley led the group to the program's 550th victory, coming over Wake Forest on Oct. 20, and its second consecutive sweep of the Hawthorn Suites Hokie Invitational. The Hokies set Virginia Tech records with 611 block assists and 394.5 total blocks as a team in 2007.



Chris Riley, his wife Tara, and their children Quinn, Kieran and Aidan.

Willoughby flourished in her rookie campaign, having one of the best seasons ever for a Hokie freshman. The Pleasanton, Calif., native set a Tech record with 172 total blocks on the season, ranking first in the ACC and 11th in the nation. Willoughby also broke a Hokie record with 143 block assists.

In 2006, Riley led the team to its best finish since joining the ACC. The Hokies finished with a 17-14 overall record, their first winning season since 2002. Tech won a school-record 11 conference matches, including season sweeps of the 2005 Co-ACC Champions and NCAA Tournament participants Maryland and North Carolina, en route to a sixth-place finish in the league.

Prior to coming to Tech, Riley spent six seasons at Towson University, where he led the team to five straight 20-win seasons, three Colonial Athletic Association regular season championships, the 2004 CAA tournament championship and the 2004 NCAA Tournament. He won the CAA Coach of the Year award in 2003, and the America East Coach of the Year award in 2001. Riley had an overall record of 144-54 at Towson.

Before his stint at Towson, Riley spent six years at St. John's University in New York. While serving as an assistant with the Red Storm, Riley helped lead the team in its inaugural year as a Division I program. He implemented off-season training programs and assisted with recruiting. Riley also started the first volleyball camp at St. John's.

Riley also spent one season as an assistant coach at his alma mater, Jacksonville University.

A 1993 graduate of Jacksonville with a bachelor of arts in English, he played for the Dolphins' golf team and formed the men's volleyball club. He was the captain of the volleyball club as a senior.

Riley has competed in beach and USA Volleyball indoor leagues and tournaments. In addition to his college coaching experience, Riley also served as the head coach for the Long Island-Big Apple Volleyball Club, a nationally recognized junior team in Nassau, N.Y., from 1998-2000.

Riley and his wife, the former Tara Cahill, are the parents of sons, Aidan and Quinn, and a daughter, Kieran. They reside in Blacksburg, Va.

#### **RILEY'S YEAR-BY-YEAR RESULTS**

Year	Overall	Pct.	Conf.	Pct.	Finish	Conference	Home	Away	Neutral
2000	15-18	.455	11-5	.688	4th	America East	8-4	5-9	2-5
2001	28-4	.875	13-2	.867	1st	America East	13-4	12-0	3-0
2002	23-10	.697	9-7	.563	4th	CAA	8-4	9-5	6-1
2003	25-6	.806	14-0	1.000	1st	CAA	11-1	12-3	2-2
2004	25-6	.735	13-1	.929	1st	CAA	14-0	7-4	4-5
2005	28-7	.800	14-4	.778	3rd	CAA	7-3	13-2	8-2
2006	17-14	.548	11-11	.500	6th	ACC	10-4	5-8	2-2
2007	14-18	.452	8-14	.364	t8th	ACC	9-5	2-11	3-2
2008	20-11	.645	11-9	.550	7th	ACC	11-3	5-7	4-1
2009	19-12	.613	9-11	.450	t7th	ACC	12-3	4-8	3-1
Total	214-109	.663	111-64	.634			103-31	74-57	34-21

## Shelbylynn McBride

Shelbylynn McBride is in her fifth season at Virginia Tech.

Prior to coming to Tech, McBride worked with current Tech head coach Chris Riley at Towson University as an assistant. While with the Tigers, she helped lead the program to a 28-7 finish in 2005.

In 2004, McBride worked as an assistant at UMBC. The Retrievers went 13-18 overall and 4-10 in the America East, finishing seventh in the league that year. She briefly took over as interim head coach before being hired at Towson.

McBride played both basketball and volleyball as an undergraduate for the George Mason Patriots before finishing her final year of volleyball eligibility as a graduate student at Georgia State University.

At Georgia State, she led the Panthers to the

2003 Atlantic Sun Conference championship game and led the team with 3.46 kills per game. The Panthers ended the season 27-8 overall and 9-1 in the conference.

McBride tallied 688 career kills in three seasons at George Mason. She was Colonial Athletic Association Rookie of the Year in 1999 and was the only freshman to earn second-team All-CAA honors that year. She also lettered in basketball, scoring 719 career points.

McBride coached at Georgia State for eight months as a graduate assistant following her final year of eligibility and served as an assistant coach for the Metro Volleyball Club in Fairfax, Va., between November 2001 and May 2002.

A Valrico, Fla., native, McBride lives in Blacksburg, Va.

## Jolene Shepardson

Jolene Shepardson joins the Virginia Tech coaching staff after a season at American University in 2009, where she worked as an assistant coach and recruiting coordinator for the Eagles volleyball program. Prior to her stint at American, Shepardson coached with Front Range Volleyball Club in Colorado from 2006-08.

Along with her time at American, Shepardson

also brings collegiate coaching experience from Winthrop University in Rock Hill, S.C., and Regis University in Denver, Colo. She graduated with a degree in psychology from the University of South Florida in 2002 where she helped the Bulls to a Conference USA championship and a trip to the second round of the NCAA Tournament in her senior season.

## **Aaron Shepardson**

Aaron Shepardson joins his wife, Jolene, at Tech as an assistant coach. Aaron previously coached at American University where he served as the primary on-court trainer from 2008-2009. Shepardson was the head coach of the Front Range Volleyball Club – Mountain Division from 2006-2008, and in 2002 he was an assistant coach for the 18-Open National Championship team.

He was an assistant coach at Winthrop in 2005 and at the University of Denver in 2002, as well as

a student assistant coach with Baylor University from 1996-1998.

A native of Littleton, Colo., Shepardson graduated from Baylor in 1998 with a degree in psychology. He played on Baylor's men's volleyball club as an outside hitter and setter from 1993-98 and was a member of the USA Men's National Volleyball team in 2000-2001. In 2003, Shepardson played professionally in Indonesia and Belgium.

#### SUPPORT STAFF



**Jeani Walker** Athletic Trainer



Shawn Fizer Equipment Manager



Katie Cross Academic Support



**Megan Evans**Strength and Conditioning



**Jess Emanuele** Team Manager

#### **ROSTER BREAKDOWN**

#### **BY CLASS**

Seniors (2) Amy Wengrenovich Felicia Willoughby

Juniors (4) Kirsty Blue Kirsten Higareda Erin Leaser Justine Record

Sophomores (5) Cara Baarendse Morgan O'Neill Liz Trinchere Jessica Wellman Jennifer Wiker (RS)

Freshmen (6) Samantha Gostling Victoria Hamsher Rachel Lindsey Laura Misiewicz Allison Munter **Corrie Sanders** 

#### **BY STATE**

California (3) Morgan O'Neill Justine Record Felicia Willoughby

> Florida (1) Kirsty Blue

North Carolina (3) Samantha Gostling Rachel Lindsey Jennifer Wiker

Ohio (1) Cara Baarendse

Pennsylvania (3) Victoria Hamsher Erin Leaser Amy Wengrenovich

Texas (1) Jessica Wellman

Virginia (5) Kirsten Higareda Laura Misiewicz Allison Munter **Corrie Sanders** Liz Trinchere

#### PRONUNCIATION GUIDE

Baarendse	bar-END-zee
Gostling	GOS-ling
Higareda	hig-are-EE-dah
Misiewicz	mih-SHEH-vitz
Trinchere	trin-CHAIR-ee
Wengrenovich we	en-gren-OH-vitch
Wiker	wicker

## **2010 Rosters**

#### **NUMERICAL ROSTER**

No.	Name	Pos.	Ht.	CI.	Hometown/High School/Club Team
1	Jessica Wellman	L/DS	5-4	So.	McKinney, Texas/McKinney North/Premier
2	Kirsty Blue	MB	6-1	Jr.	Geneva, Fla./Oviedo/Orlando
3	Allison Munter	S	5-9	Fr.	Chesapeake, Va./Grassfield/Coastal Virginia
4	Rachel Lindsey	L/DS	5-8	Fr.	Summerfield, N.C./Northwest Guilford/Piedmont
5	Erin Leaser	S	5-10	Jr.	Allentown, Pa./Allentown Central Catholic/Philadelphia
6	Laura Misiewicz	L/DS	5-5	Fr.	Herndon, Va./Chantilly/Virginia League
7	Justine Record	OH	5-8	Jr.	Redwood City, Calif./Carlmont/Vision
8	Samantha Gostling	OH	6-1	Fr.	Charlotte, N.C./Ardrey Kell/Carolina Juniors
9	Liz Trinchere	MB	6-0	So.	Salem, Va./Glenvar/Roanoke Juniors
10	Cara Baarendse	MB	6-1	So.	Mason, Ohio/William Mason/Cincy Classics
11	Amy Wengrenovich	L/DS	5-10	Sr.	Lancaster, Pa./Hempfield/R&B
13	Jennifer Wiker	OH	6-3	r-So.	Charlotte, N.C./South Mecklenburg/Carolina Juniors
14	Victoria Hamsher	MB	6-2	Fr.	Nazareth, Pa./Nazareth/Synergy
15	Felicia Willoughby	MB	6-0	Sr.	Pleasanton, Calif./Foothill/Golden Bear
16	Kirsten Higareda	L/DS	5-4	Jr.	Woodbridge, Va./Forest Park/Ichiban
17	Corrie Sanders	L/DS	5-8	Fr.	Virginia Beach, Va./Frank W. Cox/Coastal Virginia
19	Morgan O'Neill	OH/DS	5-9	So.	Atherton, Calif./Archbishop Mitty/Vision

#### **ALPHABETICAL ROSTER**

No.	Name	Pos.	Ht.	CI.	Hometown/High School/Club Team
10	Cara Baarendse	MB	6-1	So.	Mason, Ohio/William Mason/Cincy Classics
2	Kirsty Blue	MB	6-1	Jr.	Geneva, Fla./Oviedo/Orlando
8	Samantha Gostling	OH	6-1	Fr.	Charlotte, N.C./Ardrey Kell/Carolina Juniors
14	Victoria Hamsher	MB	6-2	Fr.	Nazareth, Pa./Nazareth/Synergy
16	Kirsten Higareda	L/DS	5-4	Jr.	Woodbridge, Va./Forest Park/Ichiban
5	Erin Leaser	S	5-10	Jr.	Allentown, Pa./Allentown Central Catholic/Philadelphia
4	Rachel Lindsey	L/DS	5-8	Fr.	Summerfield, N.C./Northwest Guilford/Piedmont
6	Laura Misiewicz	L/DS	5-5	Fr.	Herndon, Va./Chantilly/Virginia League
3	Allison Munter	S	5-9	Fr.	Chesapeake, Va./Grassfield/Coastal Virginia
19	Morgan O'Neill	OH/DS	5-9	So.	Atherton, Calif./Archbishop Mitty/Vision
7	Justine Record	OH	5-8	Jr.	Redwood City, Calif./Carlmont/Vision
17	Corrie Sanders	L/DS	5-8	Fr.	Virginia Beach, Va./Frank W. Cox/Coastal Virginia
9	Liz Trinchere	MB	6-0	So.	Salem, Va./Glenvar/Roanoke Juniors
1	Jessica Wellman	L/DS	5-4	So.	McKinney, Texas/McKinney North/Premier
11	Amy Wengrenovich	L/DS	5-10	Sr.	Lancaster, Pa./Hempfield/R&B
13	Jennifer Wiker	OH	6-3	r-So.	Charlotte, N.C./South Mecklenburg/Carolina Juniors
15	Felicia Willoughby	MB	6-0	Sr.	Pleasanton, Calif./Foothill/Golden Bear

**Head Coach: Assistant Coaches:** 

Chris Riley (Jacksonville '93), Fifth season

Shelbylynn McBride (George Mason '05), Fifth season

Jolene Shepardson (University of South Florida '02), First season

Aaron Shepardson (Baylor '98), First season



## **Amy Wengrenovich**

Riley on Wengrenovich: "Amy is a senior captain who has grown so much as a player. She is somebody that I expect to be a leader on and off the court and to stabilize the group in every way she can."

2009: One of the fastest players on the squad ... Ranked third on the team in digs after serving as a defensive leader from the back row ... Tallied 250 digs in 119 sets on the season ... Averaged 2.10 digs per

set ... Recorded a season-high 14 digs versus Villanova and against Clemson.

2008: Registered a career-high six service aces against Lamar on Sept. 13, the most by a single Hokie in any match on the season ... Landed eight kills on 15 attacks with no errors for a career-high .533 hitting percentage against Tennessee-Martin on Sept. 12 ... Recorded a season-high 16 digs against UNC-Asheville

on Sept. 20, one of three doubledigit dig matches on the year.

2007: Was a solid defensive player for the Hokies in her first season ... Played in 27 matches, starting 18 ... Tallied 103 kills and 198 digs in 88 games ... Reached double-digit digs in eight matches, collecting a team-high 12 against NJIT ... Dug a personalbest 22 attacks against VCU ... Had a double-double against both Marshall and Fairfield.

High School: An All-American right side from Hempfield ... Started four years for Coach Mike Vogel ... Team was a two-time state champion, winning the league title all four years and the district title three times ... Earned all-state and first-team allleague honors after sophomore, junior and senior seasons ... Named second-team all-league as a freshman ... All-district firstteam junior and senior year, and second-team sophomore year ... Played club for Dan LaBonte on R&B Select ... Also played soccer.

Personal: Amy Wengrenovich was born on June 12, 1988, in Lancaster, Pa. ... Daughter of Peter and Robin Wengrenovich ... Has a brother, Scott ... Majoring in psychology.

Libero/Defensive **Specialist** Senior • 5-10 Lancaster, Pa. Hempfield

> **CAREER MATCH HIGHS** Kills...... 15, vs. Fairfield (8/31/07) Attempts...... 37, VCU (8/24/07) Pct ....... .533, vs. Tenn.-Martin (9/12/08) Aces ...... 6 , vs. Lamar (9/13/08) Assists ......3, seven times

**R&B VBC** 

Dias...... 22, VCU (8/24/07) Block Assists.... 5, William & Mary (8/24/07) Total Blocks... 5, William & Mary (8/24/07)

#### **2009 MATCH HIGHS**

Kills...... 4, vs. Albany (9/19/09) Attempts...... 14, vs. Villanova (9/19/09) Pct .......... .231, at Florida State (9/25/09) Aces ......3, vs. Yale (9/12/09) Assists ......3, Wake Forest (11/14/09)



#### AMY'S CAREER STATISTICS

Year	GP	K	E	TA	PCT	AST	SA	DIG	BS	ВА
2007	79	103	68	439	.080	23	13	198	0	5
2008	94	40	28	212	.057	20	28	181	0	3
2009	119	19	4	103	.146	32	19	250	0	0
Total	292	162	100	754	.082	75	60	629	0	8



# Middle Blocker Senior • 6-0 Pleasanton, Calif.

#### **CAREER MATCH HIGHS**

Foothill

Golden Bear VBC

Kills 25, a	t NC State (10/10/08)
Attempts	46, Duke (11/13/09)
Pct700, vs. UN	C-Asheville (9/20/08)
Aces	3, twice
	2, three times
Digs	8, twice
Block Solo 5	5, at Miami (10/27/07)
Block Assists	.12, at North Carolina
	(11/8/09)
Total Placks	12 North Carolina

#### **2009 MATCH HIGHS**

Kills	21, Duke (11/13/09)
Attempts	46, Duke (11/13/09)
Pct	500, twice
Aces	2, at NC State (11/06/09)
Assists	2, twice
Digs	6, vs. Villanova (9/19/09)
Block Solo	4, twice
Block Assists	12, at UNC (11/8/09)
Total Blocks	13, UNC (11/8/09)

## **Felicia Willoughby**

Riley on Willoughby: "Felicia is playing at an entirely different level right now and she always continues to improve. She is never satisfied with where she is as a player and always strives to get better. She hit over .500 in the spring and is on pace to do even better this season. She deserves every accolade she gets and should be a real contender for ACC Player of the Year."

2009: Named honorable mention AVCA All-America for the second straight year, the first two-time All-American in school history ... Also became the first Hokie to earn back-to-back AVCA All-East Region honors and three consecutive All-ACC accolades, after being named to the first team ... Notched VaSID first-team allstate recognition ... Started all 31 matches and played in 119 sets ... Led the Hokies with 139 blocks, including 25 block solos, and was one kill shy of the team lead with 332 on the season ... Ranked third in the conference and 56th in the nation with 1.17 blocks per set ... Earned a double-double with 14 kills and a career-high 13 blocks at North Carolina ... The 13 blocks ranks second all-time in a single match in the Hokie record books ... Also swatted a career-best 12 block solos against the Tar Heels, which ranks third all-time ... Recorded 21 kills in a career-high 46 swings versus Duke ... Hit .296 on the year and averaged 2.79 kills per set ... Sits in first in the school record books with a career hitting percentage of .320 ... Also sits in fourth place all-time with 428 career blocks and 352 career block assists ... Tallied 16 double-digit kill matches, second-most on the team ... Garnered the VT Tournament MVP award ... Received all-tournament team honors at the Hilton Garden Hokie Invite.

2008: One of the best players in the country ... Became the second player in school history to earn All-America honorable mention honors ... Earned All-ACC first-team, All-AVCA East Region and all-state first team honors ... Set the single-season school record in hitting percentage, striking at a .402 clip ... The record-breaking hitting percentage was tops in the ACC and 10th in the nation ... Led the team in kills (326), kills per set (2.83), blocks (117) and blocks per set (1.02) on the year ... Played in all 31 matches, starting 30 of them, and 115 sets ... Tallied 15 double-digit kill matches, leading the team ... Helped Tech to a five-set victory over NC State with a season-high 25 kills and 10 blocks ... Both marks were the highest by a Hokie in a single game on the year ... Hit above a .300 clip in 23 matches ... Received ACC Player of the Week recognition, for the week of Nov. 18, following victories over Boston College and Maryland ... Named

> tournament MVP of both the Arkansas Tournament and the Seahawk Classic ... Also named to the Marshall Tournament's all-tournament squad.

2007: Was among the nation's top freshmen... Named the ACC, AVCA East

Region and VaSID Freshman of the Year ... Named a Rising Star by CVU.com ... Noted as the second-best blocker in the nation's 2007 freshman class ... Led the team and ACC with 1.51 blocks per game, finishing the season tied for 19th nationally ... Started and played in 30 matches and 114 games ... Led the team with 172 blocks and a .274 attack percentage and was second with 303 kills ... Blocked 11 attacks against William & Mary, placing her tied for fifth in Tech's single-match record book for total blocks ... Finished season holding the program's single-season and freshman season records for block assists and total blocks ... Was fifth on Tech's freshman kills records and second in hitting percentage and solo blocks ... Led the team in blocking through 13 matches and hitting percentage six times ... Named to the Hawthorn Suites Hokie Invitational and Panther Invitational all-tournament teams ... Named to the All-ACC Freshman Team, the Virginia All-State first team and was an AVCA East Region Honorable Mention.

High School: A four-year varsity player at Foothill High School ... Led team to the EBAL championship, NCS championship and state finals in 2006, finishing the season with a 38-1 record and earning conference MVP honors ... Was named Bay Area Athlete of the Year her senior year ... Finalist for Athlete of the Year in 2005 and was among Contra Costa Top 100 Athletes ... Earned first-team all-conference honors in 2005 and was named to All-Bay Area Team ... Named first-team all-league her sophomore year and second-team freshman year ... Was a Tri-Valley Herald "Player of the Month" in 2004 ... Played on the Golden Bear Forefront 18-1 club team ... Also played softball and basketball.

Personal: Felicia Willoughby was born on May 18, 1989, in Seoul, South Korea ... Daughter of Doug and Chin Chu Willoughby ... Has a younger brother, Lance ... Majoring in psychology.





<b>Year</b> 2007	<b>GP</b> 114	<b>K</b> 303	<b>E</b> 111	<b>TA</b> 700	<b>PCT</b> .274	AST 8	<b>SA</b> 14	<b>DIG</b> 76	<b>BS</b> 29	<b>BA</b> 143
2008	115	326	83	604	.402	9	8	58	22	95
2009 <b>Total</b>	119 <b>348</b>	332 <b>961</b>	119 <b>313</b>	720 <b>2024</b>	.296 <b>.320</b>	11 <b>28</b>	6 <b>28</b>	59 <b>193</b>	25 <b>76</b>	114 <b>352</b>

(11/8/09)

## **Kirsty Blue**

**Riley on Blue:** "Kirsty is probably our best blocker and is controlling the floor. She is a real presence at blocking and should compete for playing time right away."

**2009:** Played in 18 matches, starting 13, and 52 sets ... Tallied 70 kills and 38 blocks on the season ... Recorded season-high 10 kills versus Villanova ...


Connected on eight of 13 attacks, while committing only one error in a win against Norfolk State.

**2008:** Gained valuable experience and played a pivotal role subbing in at the middle blocker position for the injured Betsy Horowitz in the middle of the season ... Earned career highs with 14 kills and a .355 hitting percentage in a 3-1 win over Wake Forest

... Tallied 66 kills and 33 blocks on the year ... Blocked a career-high five attacks, including two of the solo variety, against Winston-Salem State.

High School: Named second-team all-state in 2007 by the Florida **Sports Writers Association** ... Three-time all-county honoree ... Was team's MVP as a senior ... Named MVP of Trinity Prep Invitational ... Helped lead Oviedo to two district and conference championships ... Won four letters in volleyball for coach Allan Rubenstein ... Played club volleyball for the Inland Volleyball Club and the Orlando Volleyball ... Achieved Club Principal's List honors all four years for having a grade point average above 4.0 ... Member of Tye-Pong Club.

Personal: Kirsty Blue was born June 1, 1990, in Orlando, Fla. ... Daughter of Nancy and David Blue ... Has one brother, Zak ... Majoring in human nutrition, foods and exercise.



#### **CAREER MATCH HIGHS**

**Oviedo** 

**Orlando VB Academy** 

#### 2009 MATCH HIGHS

Kills 10, vs. Villanova (9/19/09)
Attempts 21, vs. Villanova (9/19/09)
Pct538, Norfolk State (9/5/09)
Aces 1, vs. Yale (9/12/09)
Assists 1, three times
Digs3, twice
Block Solo2, three times
Block Assists3, three times
Total Blocks4, Virginia (11/25/09)



#### KIRSTY'S CAREER STATISTICS

Year	GP	K	E	TA	PCT	AST	SA	DIG	BS	ВА
2008	45	66	34	174	.184	3	1	19	4	29
2009	52	70	22	173	.277	3	1	20	11	27
Total	97	136	56	347	.231	6	2	39	15	56



## Kirsten Higareda

Riley on Higareda: "Kirsten worked really hard this spring and her defense was fantastic. As she continues to improve on her serve receive, she will make some big contributions to our team this fall."

2009: Tallied a career-high 16 digs in a five-set victory at Miami ... Registered first career kill against Norfolk State ... Played in 26 matches and 71 sets ... Dug 76 attacks on the season ... Totaled 11 service aces on the season, including a key ace to seal the second set of a 3-0 victory against Liberty.

2008: Played in 10 matches and 19 sets on the season ... Recorded a careerhigh eight digs against Duke ... Tallied three or more digs in six matches in 2008.

Scholar-Athlete in 2008.

Personal: Kirsten Ann Higareda was born on Oct. 15, 1990, in Newport Beach, Calif. ... Daughter of Ken and Vanessa Higareda ... Has one sister, Kenzie ... Majoring in history.

High School: Second-team all-state as a junior and senior ... Earned all-region honors as junior and senior ... Named all-district three times ... Helped lead team to Cardinal District and Northwest Region championships in 2006 and 2007 ... Ranks third all-time in the state of Virginia with 905 career digs ... Made prepvolleyball.com's "Defensive Dandies, Part I: Gym Dandies" list three times ... Earned Gatorade Future Star Award as a freshman ... Received Virginia High School League's "Award of Excellence" in 2006 ... Lettered six times in high school, three in volleyball and three in lacrosse ... Played for the CLASH and Ichiban VA volleyball clubs ... Was a Potomac News





#### **KIRSTEN'S CAREER STATISTICS**

Year	GP	K	E	TA	PCT	AST	SA	DIG	BS	BA
2008	19	0	0	2	.000	4	5	31	0	0
2009	71	1	1	2	.000	7	11	76	0	0
Total	90	1	1	4	.000	11	16	107	0	0

Libero/Defensive

**Specialist** 

Junior • 5-4

Woodbridge, Va.

Forest Park

**Ichiban VBC** 

**CAREER MATCH HIGHS** 

Pct ...... 1.000, Norfolk State (9/5/09)

Aces ......2, three times

**2009 MATCH HIGHS** 

Kills...... 1, Norfolk State (9/5/09)

Pct ...... 1.000, Norfolk State (9/5/09)

Digs......16, at Miami (9/27/09)

..... 1, two times

.....2, NC State (10/8/09)



## **Erin Leaser**

**Riley on Leaser:** "Erin has defined herself as one of the best setters to ever play here at Virginia Tech. She continues to improve and works harder to make herself better every day. She will help guide our group to the next level."

**2009:** Made great improvements in her second season to become one of the best setters in the ACC ... Named second-team VaSID all-state ... Dished out 1,335 assists on the season, most in the ACC, and recorded 232 digs on the year ... Ranked second in the ACC and 24th in the nation, averaging 11.22 assists per set ... Tallied eight double-doubles and eight double-digit dig matches ... Doled out a career-high 65 assists in a victory over Boston College ... Broke the 60-assist mark in a victory over Clemson, where she earned 62 assists ... Matched a career high with 13 digs in a win against Virginia.

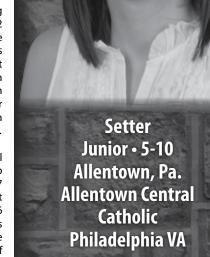
**2008:** Took over starting setting duties for the entire season in the third set against Western Kentucky

... Led squad and ranks fifth all-time among Tech freshmen with 1,084 assists on the year ... Received ACC All-Freshman honors ... Named Rookie of the Year by the Virginia Sports Information Directors of America ... Ranked seventh in the conference, tallying 9.77 assists per set ... Led the Hokies with seven doubledoubles on the year ... Tallied seven double-digit dig matches in 2008 ... Dished out 30 assists or more in 22 matches ... Registered 218 digs and 40 blocks on the year ... Blocked three or more attacks in five matches ... Racked up a season team-high 57 assists against Arkansas in the Arkansas Tournament ... Played in all 31 matches and tied for second on the team with 111 sets played ... Scored 26 service aces on the year ... Earned All-Tournament honors at the Hawthorn Suites Hokie Invitational and the Seahawk Classic ... Achieved academic All-ACC honors.

**High School:** Helped lead Allentown Central Catholic to 2007 Pennsylvania AAA state championship

... Earned team MVP ... 2007 MVP of state tournament ... Was all-state in 2006 and 2007 ... Pennsylvania's Gatorade Player of the Year runner-up ... One of prepvolleyball.com's 250 seniors ... Named high school All-American by prepvolleyball.com ... Was a top 50 finalist for the Andi Collins award for best setter in the country ... Lettered three times in volleyball and four times in swimming ... Swam the freestyle and breaststroke ... Played for Josh Steinback on the Philadelphia Volleyball Club.

Personal: Erin Marie Leaser was born on Sept. 13, 1990, in Allentown, Pa. ... Daughter of Paul and Marisa Leaser ... Has one brother, Paul, and one sister, Kristin ... Majoring in psychology.



#### **CAREER MATCH HIGHS**

Kills7, Georgia Tech (9/27/08)
Attempts 11, twice
Pct 1.000, twice
Aces3, three times
Assists 65, at Boston College (10/23/09)
Digs13, three times
Block Solos1, six times
Block Assists5, twice
Total Blocks 5, twice

#### 2009 MATCH HIGHS

Kills 5, at Maryland (10/25/09)
Attempts 11, at Maryland (10/25/09)
Pct500, at Clemson (11/20/09)
Aces 3, three times
Assists65, at Boston College (10/23/09)
Digs13, twice
Block Solos1, five times
Block Assists5, twice
Total Blocks 5, twice



#### **ERIN'S CAREER STATISTICS**


BA
39
50
89



#### 2009 MATCH HIGHS

Total Blocks.....

Kills	26, Clemson (10/17/09)
Attempt	s 56, North Carolina (10/9/09)
Pct	409, Norfolk State (9/5/09)
Aces	5, Virginia (11/25/09)
Assists	2, three times
Digs	16, twice
Block So	os1, three times
Block Ass	sists3, twice
Total Blo	cks 3, twice



## **Justine Record**

**Riley on Record:** "Justine proved to be our team MVP last season. She attacked at a great clip from the front row and earned the most points serving. She was a tremendous influence against Georgia Tech and Clemson, and she strives to be the best player on the floor at all times. While she is only 5'8", she plays so much bigger and faster, and I expect her to take her game to a whole new level this season."

**2009:** Possibly the most improved player on the team in her sophomore season ... Played in all 31 matches, starting 25 of them, and 119 sets ... Led the team in kills (333), kills per set (2.80) and service aces (53) ... Second on the team in digs, totaling 302 on the year ... Named second-team all-state by VaSID ... Landed 26 kills in a win over Clemson, the most by a

single Hokie in a match since 2004 ... Followed up that performance by drilling 23 kills against Boston College ... Received ACC Player of the Week on Oct. 19 ... Tallied a team-high 20 double-digit kill matches, and tied for the squad lead with eight double-doubles in 2009 ... Averaged 0.45 service aces per set, second-best in the conference and 22nd-best in the country ... Led the team in kills in 12 of 13 matches at one point in the season, including eight straight contests.

2008: Ranked second on the team in digs, with 256, and third on the squad in kills, with 238 on the season ... Averaged 2.31 kills per set, third-highest on the squad ... Recorded five double-doubles and 13 double-digit dig matches on the year, ranking second for the Hokies in both categories ... Tallied 10 double-digit kill matches ... Totaled 23 blocks and 29 service aces on the year ... Played in 30 matches and 103 sets ... Registered a career-high 19 kills in a 3-2 victory over Arkansas in the Arkansas Tournament ... Dug a career-high 16 attacks and

> added 18 kills at North Carolina ... Named to the Arkansas Tournament alltournament team.

> High School: Earned four first-team All-Peninsula Athletic League honors ... Member of U.S. squad which took bronze medal in the 18 open division at the 2008 USA

Junior Nationals for coaches Jason Mansfield and Ryan Cooling ... 2008 Carlmont High School Female Athlete of the Year ... Named player of the year in 2006 by San Mateo County Times ... Three time allarea honoree ... Anchored team that was league champion all four of her years ... Named one of the top high school sophomores by prepvolleyball.com ... Coached by Irene Oliviera, Cindy Wolf and Jennifer Cho ... Played for City Beach and Vision volleyball clubs for Mansfield, Cooling, Jason Dupler and Chris Crader.

**Personal:** Justine Veronica Record was born on Dec. 2, 1989, in Redwood City, Calif. ... Daughter of Kevin and Angie Record and Lorna Iuliano ... Has two sisters, Alma and Veronica ... Majoring in English.



JUSTINE'S CAREER STATISTICS											
Year	GP	K	E	TA	PCT	AST	SA	DIG	BS	ВА	
2008	103	238	162	791	.096	12	29	256	4	19	
2009	119	333	157	879	.200	21	53	302	2	21	
Total	222	571	319	1,670	.151	33	82	558	6	40	



## **Jennifer Wiker**

Riley on Wiker: "Since Jenn is only going to be a sophomore, I am expecting big things from her. She made some great adjustments this spring and is getting faster and stronger as a player. She is definitely going to be on the floor for us a lot during the season." 2009: Racked up 205 kills an 44 blocks in her first year of action ... Played in 94 sets and 30 matches, starting 12 ... Set a career high with 17 kills and a .500 hitting percentage against Albany ... Equaled the career high eight days later with 17 kills on 31 swings in the Hokies first-ever win at Miami ... Earned five double-digit kill matches ... Notched six blocks versus

UNC Greensboro.

#### 2008: Redshirted

High School: Earned four letters for South Mecklenburg High School in volleyball for coach Wade Pearce ... Set North Carolina records for most kills in a single match (42) and a season (457) ... Named Charlotte Weekly Volleyball Player of the Year ... Earned firstteam All-Charlotte Observer ... Named first-team all-region and all-conference ... Played for coach Shannon Wells on the Carolina Juniors volleyball club ... Member of National Honor Society, National Technical Honor Society, National Science Honor Society and is an AP Diploma Graduate ... South Mecklenburg Female Athlete of the Year in 2008.

Personal: Jennifer Ann Wiker was born Sept. 21, 1990, in Charlotte, N.C. ... Daughter of Bob and Peggy Wiker ... Has one sister, Susan Wiker ... Sister Susan played volleyball at University of Delaware ... Majoring in finance.







#### JENNIFER'S CAREER STATISTICS

Year	GP	K	E	TA	PCT	AST	SA	DIG	BS	ВА
2009	94	205	90	569	.202	3	0	36	5	39
Total	94	205	90	569	.202	3	0	36	5	39

## Cara Baarendse

**Riley on Baarendse:** "Cara is an unbelievable athlete who is still learning to control her body, but has made great strides all spring to become one of our premier attackers who could be almost unstoppable."


**2009:** Set a Tech freshman record with a single-season hitting percentage of .354, ranking fifth in the ACC ... The hitting percentage also ranks third all-time among all Hokies ... Named to ACC All-Freshman

team ... Played in 120 sets and all 31 matches, starting 27 of them ... Racked up 280 kills, seventh-best among Tech freshmen, and 67 blocks, second-most on the team, on the year ... Totaled 14 double-digit kill matches, including a career-high 14-kill output at North Carolina ... Blocked 10 attacks in a win at American.

High School: Received Greater Miami Conference Division I Player of the Year award in 2008 ... Led Greater Miami Conference her senior year with 331 kills and 60 service aces ... Named Cincinnati Enquirer first-team Division I as a junior and senior ... Two-time firstteam all-conference honoree ... Garnered all-city honors in 2008 ... Earned all-tournament team honors at the 2006 USA Junior Olympics ... Mason High School's offensive player of the year as a junior ... Won COMET award in 2008 ... Southwest Ohio Volleyball Coaches Association Senior Scholastic Athletic Award winner all four years of high school ... Lettered all four years for coach Tiann Keesling ... Played for Mizuno Cincy Classic Volleyball club ... Graduated cum laude and earned Award of Merit.

**Personal:** Cara Baarendse was born on May 12, 1991, in Cincinnati, Ohio ... Daughter of Marianne and Dale Baarendse ... Has two siblings, Jennifer and Tyler ... Majoring in human development.







#### **CARA'S CAREER STATISTICS**

Year	GP	K	E	TA	PCT	AST	SA	DIG	BS	BA
2009	120	280	62	615	.354	54	6	74	3	64
Total	120	280	62	615	.354	54	6	74	3	64

Middle Blocker

Sophomore • 6-1

Mason, Ohio

William Mason

**Cincy Classics** 

**CAREER MATCH HIGHS** 

Kills....... 14, at North Carolina (11/8/09) Attempts... 38, North Carolina (10/9/09)

Block Assists ....9, at American (9/12/09)

Total Blocks... 10, at American (9/12/09)

Digs..

Block Solos......

.9, Liberty (8/29/09)

......1, three times

## Morgan O'Neill

Riley on O'Neill: "Morgan is one of the best ball control players we've ever had. With her still recovering from shoulder surgery, she could definitely see playing time on defense. Her athletic ability and great touch on the ball will almost guarantee her playing time in every match."

**2009:** Recorded 192 digs and 69 kills on the year, despite being hampered by a shoulder injury ... Saw

action in 78 sets and 22 matches ... Registered two double-doubles on the season, including 12-kill and 24-dig performance in a win versus North Carolina ... Also tallied 10 kills and 12 digs at Duke ... Earned nine double-digit dig matches.

**High School:** Named second-team Under Armor All-American in 2009 ... Was a Max Preps Secret All-American, Senior Ace top 280, first-team Defensive

Dandy and first-team all-WCAL honoree as a senior Helped Archbishop Mitty to the 2009 CIF Division II state title and No. 2 Max Preps ranking as a senior ... Received San Jose Mercury News Athlete of the Week honors as a junior ... All-WCAL and all-county second team sophomore and junior seasons ... Named prepvolleyball.com's Sophomore 79 list ... Coached by Bret Almazan-Cezar at Archbishop Mitty ... Played for Vision Volleyball Club.


Personal: Morgan Shannon O'Neill was born on Feb. 20, 1991 ... Daughter of Martha and Barry O'Neill ... Has one younger sister, Mary Jane ... Majoring in economics.





# BS BA

Year	GP	K	E	TA	PCT	AST	SA	DIG	BS	B
2009	78	69	55	260	.054	11	8	192	1	6
Total	78	69	55	260	.054	11	8	192	1	6



#### CAREER MATCH HIGHS

Roanoke Juniors

..... 1, Norfolk State (9/5/09) Attempts......... 6, Norfolk State (9/5/09) 2, Norfolk State (9/5/09)



Riley on Trinchere: "Liz is really becoming a better offensive weapon. She has the ability to hit off one foot and will be a solid right side for us in years to come."

2009: Saw action in two matches and two sets ... Recorded her first kill and two assists against Norfolk State.

High School: Garnered first-team all-state recognition in 2008 and 2007 ... Two-time firstteam all-region and three-time first-team all-district honoree ... Won District Player of the Year as a junior

... Helped team to state championship in 2006 ... Named second-team all-district as a freshman ... Earned letters in volleyball and tennis in high school ... Was a district champion in tennis in 2009 ... Member of the National Honor Society ... Bnai Brith nominee and valedictorian of high school.

Personal: Elizabeth Trinchere was born on Dec. 25, 1990, in O'Fallon, Ill. ... Daughter of John and Susan Trinchere ... Has two younger siblings, John and Lexie ... Majoring in human nutrition, foods and exercise.





#### LIZ'S CAREER STATISTICS

Year	GP	K	E	TA	PCT	AST	SA	DIG	BS	BA
2009	2	1	2	9	111	2	0	0	0	0
Total	2	1	2	9	111	2	0	0	0	0



## **Jessica Wellman**


Riley on Wellman: "Jessica is the heart and soul of our team who always brings with her an abundance of enthusiasm. She plays with incredible dedication and makes our team better every day."

2009: Played in two matches and two sets as a first-year walk-on ... Recorded two digs against UNC Greensboro.

High School: Two-time all-district first team at

Alyssa Niell ... Member of Skyline Juniors club ... Played guard for McKinney North's basketball team for two years ... Member of the Rotary Club of Academic Excellence for three years ... Won Rotary Club Leadership Award.

Personal: Jessica Ann Wellman was born Dec. 12, 1990, in Portland, Ore. ... Daughter of Scott and Lisa Wellman ... Has one brother, Kevin ... Majoring in





**Outside Hitter** Freshman • 6-1 Charlotte, N.C. **Ardrey Kell** Carolina Juniors

### Samantha Gostling

Riley on Gostling: "Samantha is one of the most heralded outside hitters to come through this season. She is somebody who with her physical tools, touching 10'2", has the ability to play as the best outside hitter we've ever had. We are expecting big things from her; she is going to contribute to our team immediately and will hopefully be a staple to us in her four years".

High School: Four-year volleyball player for Ardrey Kell High School ... Southwestern Player of the Year 2009 ... Best All-Around Athlete 2008, 2009, 2010 ...

Hitting Efficiency 2006, 2007 ... United States Marine Corps Distinguished Athlete Award 2010 ... All-Conference 2008, 2009, 2010... All-Tournament Player 2007 ... prepvolleyball.com Top 100 Senior Aces 2009 ... Made the North Carolina State Finals in 2009.

Personal: Samantha Gostling was born June 15, 1992, in Charlotte, N.C.... Daughter of Bonnie and Luke Hill ... Has an older brother, Zach ... Enjoys volleyball, fencing, and bike riding ... Majoring in business and aspires to own her own business.



Middle Blocker Freshman • 6-2 Nazareth, Pa. Nazareth Synergy VBC

#### Victoria Hamsher

Riley on Hamsher: "Tori comes in as one of the most decorated middle blockers in the country at the high school and club level. We see her having a really bright future here at Virginia Tech and we expect her to carry some of the load in her first year. She physically has all the tools to be a dominant attacker and blocker in the ACC."

High School: Express Times Player of the Year ... First Team All-Conference ... First Team All-Star ... Varsity Captain 2009 ... Lehigh Valley Conference

Scholar Athlete All-Area Team ... prepvolleyball.com Top 100 Senior Aces 2009 ... Pennsylvania Gatorade Player of the Year Finalist ... Junior Olympic National American All-American Team ... Three-time Track and Field letterwinner ... Placed third in Leagues and Districts for Track and Field.

Personal: Victoria Lynne Hamsher was born Oct. 13, 1992, in Buffalo, N.Y. ... Daughter of Leslie and Bradley Hamsher ... Has two younger siblings, lan and Tess ... Plays the piano ... Majoring in engineering.



Libero/Defensive **Specialist** Freshman • 5-8 Summerfield, N.C. Northwest Guilford Piedmont VBC

**Rachel Lindsey** 

Riley on Lindsey: "Rachel brings a lot of speed and athleticism to the libero position and we're looking for her to help make the entire group better everyday and to be ready if called upon in matches."

High School: Four-year letter-winner at Northwest Guilford ... Team Captain 2008, 2009 ... All-Conference 2007, 2008, 2009 ... All-Area Honorable Mention 2007 ... Second Team All-Area 2008, 2009 ... Three-year

starter ... Chapel Hill All-Tournament Team 2008 Played one season of JV Softball and Varsity Golf.

Personal: Rachel Lindsey was born Sept. 16, 1991, in Marietta, Ga. ... Daughter of Jim and Julie Payne and Mark Lindsey ... Has three siblings, Eric, Wil, and Grace ... Enjoys beach volleyball, rock climbing, and playing the clarinet ... Majoring in business.



Libero/Defensive **Specialist** Freshman • 5-5 Herndon, Va. Chantilly Virginia League

#### **Laura Misiewicz**

Riley on Misiewicz: "Laura brings a real steady serve receive to our game which is something that we are always looking for. I am hoping she will continue to improve in that area, which will allow her to see court time in matches."

High School: First Team All-District ... All-Fairfax Girls Team ... Second Team All-Region ... Two-time All-Met Honorable Mention ... District Tournament MVP 2008 ... Won regions with Chantilly High School ... 17U NVVA Club Team MVP.

Personal: Laura Misiewicz was born April 25, 1992, in Philadelphia, Pa. ... Daughter of Joe and Dot Misiewicz ... Has two siblings, Joe and Amanda ... Majoring in human nutrition, foods and exercise ... Wants to be a physical therapist.



Setter Freshman • 5-9 Chesapeake, Va. Grassfield **Coastal Virginia** 

#### Allison Munter

Riley on Munter: "Allison is prepared to learn and help set the second side. She is somebody that we are looking for to help our program in the not too distant future, and she will be ready to go if called upon."

High School: Three-year letter-winner for Grassfield High School ... Southeastern District Player of the Year ... First Team All-Tidewater.

Personal: Allison C. Munter was born June 27, 1992, in Norfolk, Va. ... Daughter of David and Diane Munter ... Has two sisters, Elizabeth and Sally ... Majoring in history ... Would like to be a lawyer or a museum curator.



Libero/Defensive Specialist Freshman • 5-8 Virginia Beach, Va. Frank W. Cox **Coastal Virginia** 

#### **Corrie Sanders**

Riley on Sanders: "Corrie is a fast, athletic libero that will push everyone in the gym."

High School: All-Tidewater Team 2009 ... VHSL All-State All-Star East Team ... Voted "Best Teammate" twice ... Team captain ... Made it to the state tournament all four years with Frank W. Cox High School ... Competed one season of varsity swimming.

Personal: Corrie Lenae Sanders was born Jan. 25, 1992, in Fairfax, Va. ... Daughter of Walt and Paula Sanders ... Has a younger brother, Nick ... Enjoys extreme bike riding and canoeing ... Majoring in human nutrition, foods and exercise ... Wants to be a pharmacist.



## **All-Time Letterwinners**

(current Virginia Tech players are boldface)

	Α
Adams, Sonya	1984, 1985, 1986
Albrecht, Jen	2004, 2005, 2006, 2007
	1979
_	1983
	1989, 1990, 1991
	2001
	1992, 1993, 1994, 1995
	1983, 1984
	В
Baarendse, Cara	2009
Bain, Michelle	1988
Barnes, Megan	1994, 1995, 1996, 1997
Bayer, Ashley	2002, 2003
Bazilwich, Ann	1977, 1978
Beasley, Kerri	1996, 1997
	1989
	1990, 1991, 1992, 1993
	2008
	1980, 1981, 1982, 1983
	2008, 2009
	1995, 1996, 1997, 1998
Brisbin, Rachel	1990, 1991
	2003, 2004, 2005
Bundy, Corrie	1995, 1996, 1997, 1998
	C
Cabaniss, Linda	1985
	1988, 1989, 1990, 1992
	1982, 1983
	2004, 2005, 2006, 2007
	1998, 2001
	1988, 1989, 1990, 1991
Crawford, Karen	1986, 1987, 1988
Crawford, Karen	
Crawford, Karen	
Crawford, Karen Cunningham, Kristen .	1986, 1987, 1988 2007,2008
Crawford, Karen Cunningham, Kristen . Dannenberg, Kelly	
Crawford, Karen Cunningham, Kristen .  Dannenberg, Kelly Disser, Holly	
Crawford, Karen Cunningham, Kristen  Dannenberg, Kelly  Disser, Holly  Donovan, Gemma	1986, 1987, 1988 
Crawford, Karen Cunningham, Kristen  Dannenberg, Kelly  Disser, Holly  Donovan, Gemma  Drummond, Kristen	1986, 1987, 1988 
Crawford, Karen Cunningham, Kristen  Dannenberg, Kelly  Disser, Holly  Donovan, Gemma  Drummond, Kristen  Duben, Rachel	1986, 1987, 1988 
Crawford, Karen Cunningham, Kristen  Dannenberg, Kelly  Disser, Holly  Donovan, Gemma  Drummond, Kristen  Duben, Rachel	1986, 1987, 1988 
Crawford, Karen Cunningham, Kristen  Dannenberg, Kelly  Disser, Holly  Donovan, Gemma  Drummond, Kristen  Duben, Rachel	1986, 1987, 1988 
Crawford, Karen Cunningham, Kristen  Dannenberg, Kelly  Disser, Holly  Donovan, Gemma  Drummond, Kristen  Duben, Rachel  Dulla, Rachel	
Crawford, Karen Cunningham, Kristen  Dannenberg, Kelly  Disser, Holly  Donovan, Gemma  Drummond, Kristen  Duben, Rachel  Dulla, Rachel  Eder, Linda	
Crawford, Karen Cunningham, Kristen  Dannenberg, Kelly  Disser, Holly  Donovan, Gemma  Drummond, Kristen  Duben, Rachel  Dulla, Rachel  Eder, Linda  Emanuele, Jessica  Eppley, Chrys	
Crawford, Karen Cunningham, Kristen  Dannenberg, Kelly  Disser, Holly  Donovan, Gemma  Drummond, Kristen  Duben, Rachel  Dulla, Rachel  Eder, Linda  Emanuele, Jessica  Eppley, Chrys	
Crawford, Karen Cunningham, Kristen  Dannenberg, Kelly  Disser, Holly  Donovan, Gemma  Drummond, Kristen  Duben, Rachel  Dulla, Rachel  Eder, Linda  Emanuele, Jessica  Eppley, Chrys	
Crawford, Karen Cunningham, Kristen  Dannenberg, Kelly  Disser, Holly  Donovan, Gemma  Drummond, Kristen  Duben, Rachel  Dulla, Rachel  Eder, Linda  Emanuele, Jessica  Eppley, Chrys  Esbrook, Katie	
Crawford, Karen Cunningham, Kristen  Dannenberg, Kelly  Disser, Holly  Donovan, Gemma  Drummond, Kristen  Duben, Rachel  Dulla, Rachel  Eder, Linda  Emanuele, Jessica  Eppley, Chrys  Esbrook, Katie	
Crawford, Karen Cunningham, Kristen  Dannenberg, Kelly  Disser, Holly  Donovan, Gemma  Drummond, Kristen  Duben, Rachel  Dulla, Rachel  Eder, Linda  Emanuele, Jessica  Eppley, Chrys  Esbrook, Katie	
Crawford, Karen Cunningham, Kristen  Dannenberg, Kelly  Disser, Holly  Donovan, Gemma  Drummond, Kristen  Duben, Rachel  Dulla, Rachel  Eder, Linda  Emanuele, Jessica  Eppley, Chrys  Esbrook, Katie  Foulkes, Tara	
Crawford, Karen Cunningham, Kristen  Dannenberg, Kelly  Disser, Holly  Donovan, Gemma  Drummond, Kristen  Duben, Rachel  Dulla, Rachel  Eder, Linda  Emanuele, Jessica  Eppley, Chrys  Esbrook, Katie  Foulkes, Tara	
Crawford, Karen Cunningham, Kristen  Dannenberg, Kelly  Disser, Holly  Donovan, Gemma  Drummond, Kristen  Duben, Rachel  Dulla, Rachel  Eder, Linda  Emanuele, Jessica  Eppley, Chrys  Esbrook, Katie  Foulkes, Tara	
Crawford, Karen Cunningham, Kristen  Dannenberg, Kelly  Disser, Holly  Donovan, Gemma  Drummond, Kristen  Duben, Rachel  Dulla, Rachel  Eder, Linda  Emanuele, Jessica  Eppley, Chrys  Esbrook, Katie  Foulkes, Tara	
Crawford, Karen Cunningham, Kristen  Dannenberg, Kelly  Disser, Holly  Donovan, Gemma  Drummond, Kristen  Duben, Rachel  Dulla, Rachel  Eder, Linda  Emanuele, Jessica  Eppley, Chrys  Esbrook, Katie  Foulkes, Tara  Gergen, Jill  Graf, Suzanne	
Crawford, Karen Cunningham, Kristen  Dannenberg, Kelly  Disser, Holly  Donovan, Gemma  Drummond, Kristen  Duben, Rachel  Dulla, Rachel  Eder, Linda  Emanuele, Jessica  Eppley, Chrys  Esbrook, Katie  Foulkes, Tara  Gergen, Jill  Graf, Suzanne	
Crawford, Karen Cunningham, Kristen  Dannenberg, Kelly  Disser, Holly  Donovan, Gemma  Drummond, Kristen  Duben, Rachel  Dulla, Rachel  Eder, Linda  Emanuele, Jessica  Eppley, Chrys  Esbrook, Katie  Foulkes, Tara  Gergen, Jill  Graf, Suzanne  Hanner, Laura  Hargrove, Anne	
Crawford, Karen Cunningham, Kristen  Dannenberg, Kelly  Disser, Holly  Donovan, Gemma  Drummond, Kristen  Duben, Rachel  Dulla, Rachel  Eder, Linda  Emanuele, Jessica  Eppley, Chrys  Esbrook, Katie  Foulkes, Tara  Gergen, Jill  Graf, Suzanne  Hanner, Laura  Hargrove, Anne  Higareda, Kirsten	
Crawford, Karen Cunningham, Kristen  Dannenberg, Kelly  Disser, Holly  Donovan, Gemma  Drummond, Kristen  Duben, Rachel  Dulla, Rachel  Eder, Linda  Emanuele, Jessica  Eppley, Chrys  Esbrook, Katie  Foulkes, Tara  Gergen, Jill  Graf, Suzanne  Hanner, Laura  Hargrove, Anne  Higareda, Kirsten  Hill, Jenny	
Crawford, Karen Cunningham, Kristen  Dannenberg, Kelly  Disser, Holly  Donovan, Gemma  Drummond, Kristen  Duben, Rachel  Dulla, Rachel  Eder, Linda  Emanuele, Jessica  Eppley, Chrys  Esbrook, Katie  Foulkes, Tara  Gergen, Jill  Graf, Suzanne  Hanner, Laura  Hargrove, Anne  Higareda, Kirsten  Hill, Jenny  Horner, Joy	
Crawford, Karen	

Hubbard, Kate	1998, 1999
•	J
	2007
Jones, Pam	1977, 1978, 1979
	1996, 1997, 1998, 1999
Julian, Rachel	1996, 1997, 1998, 1999
	K
	1990, 1991
Kapp, Liz	2002, 2003, 2004, 2005
	2005
Koch, Nikki	1983, 1984, 1985
	1996, 1997, 1998
	2003, 2004, 2005, 2006
	1981, 1982, 1983, 1985
	L
	1998, 1999, 2000
	2000, 2001, 2002
	2006, 2007, 2008, 2009
	2008, 2009
Lessman, Ginny	1980, 1981, 1982, 1983
Little, Wendy	1979, 1980, 1981, 1982
Love, Hilary	1992, 1993, 1994, 1995
	М
Majewski, Kerry	1995, 1996, 1997, 1998
	1985, 1986, 1987, 1988
Markowski, Melissa	2002, 2003, 2004, 2005
	1991, 1992, 1993, 1994
	1983, 1984
	1982
	1984, 1985, 1986
	2001, 2002, 2003, 2004
Mennen Ashley	2001, 2002, 2003, 2001
	2000, 2001
	1997, 1999
Motley III	1985, 1986, 1987, 1988
Muñoz Sarah	1985, 1986, 1987, 1988
	1980
Munson, Cathy	1980 <b>N</b>
Nooly Julio	1985, 1986, 1987
Norse, Julie	1980
W 4 1	
7.7	



0/5    1/   :	0
	2000, 2001
	2009
Overbaugh, Lynn	1987, 1988
	P
Palm. Marie	1983, 1984, 1985
Parrish, Taylor	2006, 2007, 2008, 2009
	1989
	1989, 1990, 1991, 1992
	Q
Quinn, Jess	2001
Desire Caleur	R 2002 2004
Ramirez, Colette	2003, 2004
Ramsey, Caryn	1980, 1981, 1982 1984, 1985, 1986, 1987
	1984, 1985, 1986, 1987
	1980, 1981
	1991, 1992
·	1987, 1988
Rogers, Sarah	2000, 2001, 2002
. 5,	,,
	S
	1981, 1982, 1983
	1984, 1986, 1987, 1988
	1992, 1993, 1994, 1995
	1993
	1998, 1999, 2000, 2001
	1986, 1987, 1988
	1994, 1995, 1996, 1997 2001, 2002, 2003, 2004
	1984
Smith Stenhanie	1991, 1992, 1993, 1994
Spicer Annie	2001, 2002, 2003, 2004
Stinson, Cheryl	1999, 2000, 2001, 2002
Streeter, Carol	1982, 1983, 1984, 1985
	1997, 1999
Sytsma, Kendra	2005, 2006
Szczepanski, Joanna	1977, 1978
	_
T I	T
	1987, 1988, 1989, 1990 1990, 1991, 1992
Tshirret Krissy	1988, 1989, 1990, 1991
1311111et, 1(1133y	1900, 1909, 1990, 1991
	V
Vlamings, Paula	1987, 1988
	W
	2009
_	2007, 2008, 2009
Willoughby Folicia	2009
Willson Flizabeth	1986, 1987, 1988, 1989
	1980, 1987, 1988, 1989
	2008
	1997, 1998, 1999
<i>J</i> ,	,
	Υ
Yelsh, Amanda	1991, 1992, 1993, 1994
	_
	Z



#### **FELICIA WILLOUGHBY**

- Honorable Mention All-American
- All AVCA-East Region
- All-ACC (1st)
- VaSID All-State (1st)
- Preseason All-ACC
- VT Tournament MVP
- · Hilton Garden Hokie Invite all-
- tournament team
- Moved into fourth place all-time in school history in career blocks (428)

#### **CARA BAARENDSE**

- ACC All-Freshman Team
- · Hilton Garden Hokie Invite all-
- tournament team
- · American Tournament alltournament team

#### **ERIN LEASER**

- VaSID All-State (2nd)
- American Tournament MVP
- VT Tournament all-tournament team

#### JUSTINE RECORD

- VaSID All-State (2nd)
- · ACC Performer of the Week on Oct. 19
- American Tournament all-

tournament team

## 2009 Season in Review



The Virginia Tech volleyball squad grew as a unit throughout the 2009 campaign to compile a secondconsecutive winning season, the first time Tech has accomplished the feat back-to-back since 1991-92. Tech went 19-12 overall and 9-11 in the ACC. On the year, the Hokies finished 12-3 in Cassell Coliseum and notched victories over 2009 NCAA Tournament participants Georgia Tech, Clemson and Miami.

Felicia Willoughby earned All-ACC honors for the second straight year, marking the first time a Hokie has claimed All-ACC recognition twice in a career. For the fourth straight year, Tech placed an athlete on the ACC All-Freshman squad, as Cara Baarendse garnered a spot, after leading the team and ranking fifth in the conference with a .354 season hitting percentage and breaking a Tech freshman record.

The Hokies opened the season with a nine-match winning streak, and captured their first three regularseason tournaments. For the fourth straight year, Tech won its own season-opening tournament, the Hilton Garden Inn Invitational. The Hokies defeated Montana, UNC Greensboro and Liberty to take the tournament title. Tech head coach Chris Riley pushed his Hokie Invite record to 12-0 all-time. Tech downed East Carolina, Norfolk State and Arkansas, followed by NJIT, Yale and American to secure their own VT Tournament and the American Tournament, hosted by American University, crowns, respectively.

A tough bout with Virginia in their ACC opener handed the Hokies their first loss of the season at the Marriott Cavalier Invitational in Charlottesville, Va. Tech rebounded with a defeat of Albany, but fell to Villanova

#### **2009 SEASON STATS**

# NAME	S-MP	K	K/S	E	TA	PCT.	Α	A/G	SA	SE	SA/S	RE	D	D/S	BS	BA	TB	B/S	BE	BHE
1 Jessica Wellman	2-2	0	0.00	0	0	.000	0	0.00	0	0	0.00	0	2	1.00	0	0	0	0.00	0	0
2 Jill Gergen	118-31	2	0.02	1	9	.111	30	0.25	12	34	0.10	25	481	4.08	0	0	0	0.00	0	2
3 Betsy Horowitz	71-23	132	1.86	55	280	.275	6	0.08	14	26	0.20	0	35	0.49	9	53	62	0.87	10	1
4 Taylor Parrish	66-22	148	2.24	55	408	.228	4	0.06	0	0	0.00	3	30	0.45	5	25	30	0.45	5	0
5 Erin Leaser	119-31	66	0.55	33	199	.166	1335	11.22	21	48	0.18	1	232	1.95	5	50	55	0.46	8	20
7 Justine Record	119-31	333	2.80	157	879	.200	21	0.18	53	74	0.45	31	302	2.54	3	21	24	0.20	9	3
8 Michelle Lang	7-6	8	1.14	2	19	.316	23	3.29	0	0	0.00	0	8	1.14	0	3	3	0.43	1	4
9 Liz Trinchere	2-2	1	0.50	2	9	111	2	1.00	0	0	0.00	0	0	0.00	0	0	0	0.00	0	0
10 Cara Baarendse	120-21	280	2.33	62	615	.354	54	0.45	6	9	0.05	0	74	0.62	3	64	67	0.56	0	0
11 Amy Wengrenovich	119-31	19	0.16	4	103	.146	32	0.27	19	22	0.16	11	250	2.10	0	0	0	0.00	0	0
13 Jennifer Wiker	94-30	205	2.18	90	569	.202	3	0.03	0	0	0	1	36	0.38	5	39	44	0.47	3	1
14 Gemma Donovan	2-2	0	0.00	0	0	.000	6	3.00	0	1	0.00	0	2	1.00	0	0	0	0.00	0	0
15 Felicia Willoughby	119-31	332	2.79	119	720	.296	11	0.09	6	19	0.05	3	59	0.50	25	114	139	1.17	22	2
16 Kirsten Higareda	71-26	1	0.01	1	2	.000	7	0.10	11	14	0.15	11	76	1.07	0	0	0	0.00	0	2
17 Alison Blasingame	7-14	8	0.57	5	35	.086	1	0.07	1	2	0.07	0	2	0.14	0	6	6	0.43	2	1
18 Kirsty Blue	18-52	70	1.35	22	173	.277	3	0.06	1	5	0.02	0	20	0.38	11	27	38	0.73	2	0
19 Morgan O'Neill	78-22	69	0.88	55	260	.054	11	0.14	8	21	0.10	14	192	2.46	1	6	7	0.09	1	0
TEAM												24								
VIRGINIA TECH	122-31	1674	13.72	663	4280	.236	1549	12.70	152	276	1.25	1241	1801	14.76	67	408 2	271.0	2.22	63	37
Opponents	122-31	1424	11.67	650	4220	.183	1342	11.00	124	204	1.02	1521	1670	13.69	75	235 2	237.5	1.95	64	31

the next day, heading into exclusive ACC play with a 10-2 record.

A brutal road trip caused the Hokies to stumble in their next four matches. Tech traveled to No. 18 Florida State, followed by Miami, Wake Forest and Duke, and finished 1-3 on the trip, but earned its first ever victory over the Hurricanes in Coral Gables. The Hokies were the only ACC school to have to play their first five conference matches on the road.

Tech then returned home to Cassell Coliseum, and the friendly confines proved to be the cure to the Hokies' ails. Tech swept NC State and beat North Carolina, 3-2, in the first two matches of the homestand. The next weekend Tech battled back from a 17-9 deficit in the second set against Georgia Tech to win the frame, 26-24, and eventually sweep the Yellow

The Hokies bettered that performance the next evening against Clemson. Down two sets to none, and facing a 21-14 Tiger lead in the third stanza, Tech stormed back with a 5-0 run and eventually took the set, 26-24. The Hokies fought off Clemson in the next two sets to complete their biggest comeback of the season, winning the contest, 3-2. In the match, Jill Gergen set a school record with 37 digs, while Justine Record tallied a career-high 26 kills, the most kills in a single match by a Hokie since 2004.

The Hokies went 2-2 in their final four matches of the season, winning at home against Wake Forest, falling on the road at Clemson and Georgia Tech, and wrapping up the 2009 campaign with an emphatic 3-1 victory over Virginia.

Many records fell during the year for the Hokies. Baarendse set the Tech freshman record for season hitting percentage and Gergen broke the single-match dig standard. Baarendse's .354 season clip also ranks third all-time among all Hokies, while Gergen moved into third place on the school career digs list, tallying 1,708 digs in her collegiate career. Willoughby moved into fourth place in both career total blocks and block

#### 2009 RESULTS DATE **OPPONENT RESULT MATCH SCORE** Aug. 28 MONTANA † W, 3-1 19-25, 25-23, 25-23, 25-19 Aug. 29 UNC GREENSBORO † W, 3-1 23-25, 25-22, 25-15, 25-8 Aug. 29 LIBERTY # W, 3-0 25-22, 26-24, 25-18 Sept. 4 EAST CAROLINA § W, 3-0 25-17, 25-13, 25-22 Sept. 5 NORFOLK STATE § W, 3-0 25-11, 25-18, 25-15 Sept. 5 ARKANSAS § W, 3-2 20-25, 25-23, 25-20, 19-25, 15-13 Sept. 11 vs. NJIT ^ W, 3-0 25-20, 25-17, 25-16 W, 3-0 Sept. 12 vs. Yale ^ 25-21, 25-1, 26-24 at American ^ Sept. 12 W, 3-1 21-25, 25-13, 25-14, 27-25 at Virginia & \* Sept. 18 L, 1-3 27-29, 19-25, 25-22, 11-25 Sept. 19 vs. Albany & 25-14, 20-25, 25-20, 25-10 W, 3-1 Sept. 19 vs. Villanova & L, 2-3 25-17, 18-25, 22-25, 25-21, 9-15 at #18 Florida State\* Sept. 25 L, 1-3 23-25, 25-23, 17-25, 25-27 Sept. 27 at Miami\* W, 3-2 27-29, 25-21, 22-25, 29-27, 15-11 L, 1-3 Oct. 2 at Wake Forest\* 25-14, 25-27, 10-15, 22-25 Oct. 3 at Duke\* L, 1-3 25-21, 20-25, 18-25, 23-25 Oct. 8 NC STATE\* W, 3-0 25-17, 25-14, 25-21 NORTH CAROLINA\* W, 3-2 Oct. 9 27-29, 25-16, 25-15, 16-25, 15-10 Oct. 16 **GEORGIA TECH\*** W, 3-0 28-26, 26-24, 25-11 20-25, 27-29, 26-24, 25-21, 15-13 Oct. 17 CLEMSON\* W, 3-2

17-25, 20-25, 18-25

25-18, 25-15, 25-16

16-25, 23-25, 19-25

19-25, 21-25, 25-19, 16-25

20-25, 24-26, 25-23, 21-25 22-25, 25-17, 25-19, 25-18

16-25, 25-20, 18-25, 25-27

25-18, 25-15, 22-25, 25-20

W, 3-2

L, 2-3

L, 0-3

L, 1-3

W, 3-0

L, 2-3

L, 1-3

W, 3-1

L, 1-3

L, 0-3

W, 3-1

Nov. 25 **VIRGINIA\*** †- Hilton Garden Hokie Invitational

at Boston College\*

#17 FLORIDA STATE\*

at North Carolina\*

WAKE FOREST\*

at Georgia Tech\*

at Clemson\*

at Maryland\*

at NC State\*

MIAMI\*

**DUKE\*** 

§-VT Tournament,

Oct. 23

Oct. 25

Oct. 30

Oct. 31

Nov. 6

Nov. 8

Nov. 13

Nov. 14

Nov. 20

Nov. 21

^ -American Tournament

& -Marriott Cavalier Invitational

\* - Atlantic Coast Conference Match

Tech extended its winning streak to five with a 3-2 win over Boston College in Chestnut Hill, Mass., but fell the next day at Maryland, 3-2. The loss to the Terrapins began a tough stretch in which the Hokies lost five of six. Following the Terrapin loss, Miami swept the Hokies in Cassell Coliseum, their first home loss of the season, and Florida State dropped the Hokies, 3-1. Tech swept NC State in its next match, but lost to North Carolina and Duke, 3-2 and 3-1, respectively. In the North Carolina match, Willoughby totaled 13 blocks, which ranks second in school history on the individualmatch blocks list, and 12 block assists, ranking third.

#### **INDIVIDUAL HIGHS:**

Blocks 19, UNC Greensboro (8/29/09)

2009

**SUPERLATIVES** 

8-2

6-7

5-3

**RECORD IN:** 

Three-game matches

Four-game matches

Five-game matches

**TEAM HIGHS:** 

Kills

Attempts

Hit Pct.

Assists

Aces

Digs

Kills (3 games)

14, Horowitz vs. NJIT (9/11)

North Carolina (10/9/09)

78, at Miami (9/27/09)

at BC (10/23/09)

10, vs. Yale (9/12/09)

199, Clemson (10/17/09)

. .400, Norfolk State (9/5/09)

70, at Miami (9/27/09) and

96 vs. Villanova (9/19/09) and

Kills (4 games)

21, Willoughby vs. Duke (11/13)

Kills (5 games)

26, Record vs. Clemson (10/17)

56, Record vs. North Carolina (10/9)

Percentage

.667, Baarendse vs. Villanova (9/19)

65, Leaser at BC (10/23)

**Service Aces** 

5, Record vs. Virginia (11/25)

37, Gergen vs. Clemson (10/17)

**Block Solo** 

4, Willoughby vs. East Carolina (9/4) 4, Willoughby at NC State (11/6)

**Block Assists** 

12, Willoughby at UNC (11/8)

**Total Blocks** 

HOKIES

13, Willoughby vs. UNC (11/8)

#### 2000 ACC STANDINGS

onf. Overall
9-1 31-3
7-3 27-6
5-5 21-10
3-7 23-10
1-9 18-13
1-9 15-16
-11 19-12
-11 11-20
-13 12-19
-14 14-19
-18 12-19
-19 8-27

assists in the Tech record books.



## Career Records (current Virginia Tech players are boldface)

	9

Rk	Player	Years	Kills
1.	Lisa Pikalek	1989-92	2,270
2.	Heather Berglund	1990-93	1,612
3.	Annie Spicer	2001-04	1,522
4.	Elizabeth Willson	1986-89	1,447
5.	Katie Esbrook	2003-06	1,285
6.	Jennifer Schmidt	1992-95	1,283
7.	Taylor Parrish	2006-09	1,264
8.	Rachel Julian	1996-99	1,179
9.	Corrie Bundy	1995-98	1,149
10.	Ana Lang	1999-02	1,065

#### **KILLS PER GAME**

Rk	Player	Years	Kills
1.	Lisa Pikalek	1989-92	4.39
2.	Annie Spicer	2001-04	3.63
3.	Julie Neely	1986-87	3.31
4.	Elizabeth Willson	1986-89	3.30
5.	Heather Berglund	1990-93	3.25

#### **HITTING PERCENTAGE**

Rk	Player	Years	Hit %
1.	Katie Esbrook	2003-06	.324
2.	<b>Felicia Willoughby</b>	2007-	.320
3.	Julie Neely	1986-87	.312
4.	Cheryl Stinson	1999-02	.290
5.	Betsy Horowitz	2006-09	.280

#### **ASSISTS**

Rk	Player	Years	Assists
1.	Melissa Markowski	2002-05	5,287
2.	Kelli Craven	1988-91	4,765
3.	Britton Julian	1996-99	4,007
4.	Laura Hanner	1993-97	3,190
5.	Michelle Lang	2006-09	2,936

#### **SERVICE ACES**

Rk	Player	Years	Aces
1.	Lisa Pikalek	1989-92	196
2.	Terrie Zubert	1994-97	181
3.	Kelli Craven	1988-91	179
4.	Jenni McFadden	1991-94	157
5.	Elizabeth Willson	1986-89	148
6.	Annie Spicer	2001-04	146
	Heather Berglund	1990-93	139
8.	Kelly Chambliss	1988-92	129
9.	Hilary Love	1992-95	119
10.	Amanda Cloyd	2004-07	117

#### DIGS

כטוע			
Rk	Player	Years	Digs
1.	Amanda Cloyd	2004-07	2,200
2.	Heather Berglund	1990-93	1,710
3.	Jill Gergen	2005-09	1,708
4.	Lisa Pikalek	1989-92	1,591
5.	Annie Spicer	2001-04	1,244
6.	Meredith Braine	1995-98	1,241
7.	Terrie Zubert	1994-97	1,170
8.	Jenni McFadden	1991-94	1,150
9.	Melissa Markowski	2002-05	1,124
10.	Rachel Julian	1996-99	1,105

	DEOCIN DOED				
Rk	Player	Years	Blocks		
1.	Krissy Tschirret	1988-91	139		
2.	Julie Neely	1986-87	121		
	Jennifer Schmidt	1992-95	121		
4.	Megan Barnes	1994-97	102		
5.	Katie Esbrook	2003-06	87		

#### RIOCK ASSISTS

	DEOCK ASSISTS					
Rk	Player	Years	Blocks			
1.	Katie Esbrook	2003-06	374			
2.	Jennifer Schmidt	1992-95	373			
3.	Cheryl Stinson	1999-02	371			
4.	<b>Felicia Willoughby</b>	2007-	352			
5.	Allie Kupec	2003-06	334			

#### **TOTAL BLOCKS**

Rk	Player	Years	Blocks
1.	Jennifer Schmidt	1992-95	494
2.	Katie Esbrook	2003-06	461
3.	Cheryl Stinson	1999-02	452
4.	Felicia Willoughby	2007-	428
5.	Megan Barnes	1994-97	391
	Corrie Bundy	1995-98	391
7.	Allie Kupec	2003-06	389
8.	Krissy Tschirret	1988-91	332
9.	Jenni McFadden	1991-94	313
10.	Julie Neely	1986-87	302

#### **INDIVIDUAL MATCH RECORDS**

#### **30-KILL CLUB**


KK	Player	versus	r
1.	Lisa Pikalek	So. Miss (11/7/92)	38
2.	Lisa Pikalek	Tulane (10/14/89)	37
	Lisa Pikalek	Furman (9/14/91)	37
4.	Lisa Pikalek	Tulane (11/6/92)	35
	Lisa Pikalek	Liberty (11/10/92)	35
6.	Heather Berglund	Tulane (10/26/91)	31
7.	Lisa Pikalek	App. State (9/15/92)	30

#### **ASSISTS**

Rk	Player	Versus	As
1.	Kelli O'Dell	Liberty (10/17/00)	86
2.	Britton Julian	No. III. (9/4/99)	79
3.	Kelly Chambliss	Radford (10/2/90)	77
4.	Kelly Chambliss	So. Miss. (11/7/92)	76
5.	Kelli Craven	Tulane (10/14/89)	72
	Kelli O'Dell	Tenn. (9/26/00)	72

#### **SERVICE ACES**

Rk	Player	Versus	Ace
1.	Lisa Pikalek	Radford (11/9/90)	9
2.	Annie Spicer	LaMonroe (9-10-04)	8
3.	Terri Pedrotti	West Va. (9-2-89)	7
	Lisa Pikalek	Radford (11-5-91)	7
	Britton Julian	LaSalle (9-21-96)	7
	Britton Julian	No. Illinois (9-4-99)	7



#### **30-DIG CLUB**

Rk	Player	Versus	
1.	Jill Gergen	Clemson (10/17/09)	37
2.	Amanda Cloyd	UNC (11/6/04)	35
3.	Amanda Cloyd	UNC (10/26/06)	33
4.	Heather Berglund	W. Ky. (10/30/92)	32
	Amanda Cloyd	Wake (10/6/06)	32

#### **BLOCK SOLOS**

Player	Versus	BS
Cari Kammerer	App. St. (9/11/90)	7
Jenni McFadden	Dayton (9/10/83)	6
Krissy Tschirret	Tulane (10/14/89)	5
	Cari Kammerer Jenni McFadden	Cari Kammerer App. St. (9/11/90) Jenni McFadden Dayton (9/10/83)

#### **BLOCK ASSISTS**

Rk	Player	Versus	BA
1.	Cheryl Stinson	West Va. (10/5/01)	17
2.	Erika Kuhn	Mass. (11/8/97)	13
3.	<b>Felicia Willoughby</b>	UNC (11/8/09)	12
4.	Erika Kuhn	Mass. (11/22/96)	11
	Kristen Cunningham	o GT (11/2/07)	11

#### **TOTAL BLOCKS**

RI	c Player	Versus	TB
1.	Cheryl Stinson	West Va. (10/5/01)	17
2.	Krissy Tschirret	Furman (9/14/91)	13
	Erika Kuhn	Mass. (11/8/97)	13
	<b>Felicia Willoughby</b>	UNC (11/8/09)	13
5.	Kristen Cunningham	GT (11/2/07)	12
6.	Jennifer Schmidt	Mass. (11/4/95)	11
	Erika Kuhn	Mass. (11/22/96)	11
	Corrie Bundy	Dayton (10/9/98)	11
	Felicia Willoughby	W&M (8/24/07)	11

#### **HITTING PERCENTAGE** (min. 10 att.)

Rk Player (K-E-TA)	Versus	Н%
1. Cheryl Stinson (11-0-13)	vs Prov. (10/14/01)	.846
2. Amanda Yelsh (11-0-14)	vs. Liberty (9/6/94)	.786
3. Felicia Willoughby (14-0	)-18) vs. BC (11/14/08)	.778
4. Terrie Zubert (11-1-13)	vs. Radford (10/2/94)	.769
5. Katie Esbrook (17-1-21)	vs Ga. Tech (11/24/06)	.762

In 2001, the NCAA implemented a 30-point, rally-scoring system, and in 2008 a 25-point rally-scoring system.

Records from 2001-08, and 2008 on, reflect the 30-and 25-point scoring systems, respectively.

## **Single-Season Records**

#### **KILLS**

Rk	Player	Year	Kills
1.	Lisa Pikalek	1992	653
2.	Elizabeth Willson	1989	593
3.	Lisa Pikalek	1991	588
4.	Lisa Pikalek	1990	530
5.	Lisa Pikalek	1989	499
6.	Heather Berglund	1991	498
7.	Julie Neely	1986	480
8.	Heather Berglund	1992	465
9.	Ana Lang	2002	454
10.	Annie Spicer	2004	444
	Taylor Parrish	2006	444

#### **KILLS PER GAME**

ı	Rk	Player	Year	Kills
	1.	Lisa Pikalek	1992	4.77
:	2.	Lisa Pikalek	1990	4.57
:	3.	Elizabeth Willson	1989	4.49
4	4.	Lisa Pikalek	1991	4.45
	5.	Annie Spicer	2003	4.26
		•		

#### HITTING PERCENTAGE

	IIII IIII EIICEIIIAGE			
Rk	Player	Year	Hit %	
1.	Felicia Willoughby	2008	.402	
2.	Julie Neely	1986	.357	
3.	Cara Baarendse	2009	.354	
4.	Betsy Horowitz	2008	.351	
5.	Katie Esbrook	2006	.340	

#### **ASSISTS**

Rk	Player	Year	Assists
1.	Kelly Chambliss	1992	1,698
2.	Kelli Craven	1991	1,533
3.	Melissa Markowski	2002	1,423
4.	Michelle Lang	2007	1,419
5.	Michelle Lang	2006	1,369

#### **SERVICE ACES**

JEHVICE ACES				
Rk	Player	Year	Aces	
1.	Elizabeth Willson	1989	69	
2.	Mary Ramsey	1986	62	
3.	Jill Motley	1986	61	
4.	Kelli Craven	1991	60	
	Terrie Zubert	1994	60	
6.	Sonya Adams	1986	57	
7.	Lisa Pikalek	1990	56	
8.	Karen Crawford	1986	55	
9.	Terri Pedrotti	1989	53	
	Lisa Pikalek	1991	53	



Felicia Willoughby set the Tech record and topped the ACC in 2008 with a .402 hitting percentage.

	D103				
Rk	Player	Year	Digs		
1.	Amanda Cloyd	2007	617		
2.	Amanda Cloyd	2006	569		
3.	Amanda Cloyd	2005	536		
4.	Heather Berglund	1992	514		
5.	Heather Berglund	1991	491		
6.	Lisa Pikalek	1992	488		
7.	Jill Gergen	2008	481		
8.	Amanda Cloyd	2004	478		
9.	Heather Berglund	1993	444		
10.	Ana Lang	2002	437		



Amanda Cloyd finished her career as the ACC's all-time co-digs leader and holds every Tech record for digs as well.

Rk	Player	Year	Blocks
1.	Julie Neely	1986	80
2.	Michelle Bain	1988	55
3.	Krissy Tschirret	1989	54
4.	Cari Kammerer	1990	45
5.	Krissy Tschirret	1990	43

#### **BLOCK ASSISTS**

Rk	Player	Year	Blocks
1.	Felicia Willoughby	2007	143
2.	Cheryl Stinson	2002	116
3.	Felicia Willoughby	2009	114
4.	Katie Esbrook	2006	113
5.	Jennifer Schmidt	1992	108

#### **TOTAL BLOCKS**

Rk	Player	Year	Blocks
1.	Felicia Willoughby	2007	172
2.	Julie Neely	1986	167
3.	Jennifer Schmidt	1992	147
4.	Cheryl Stinson	2002	143
5.	Felicia Willoughby	2009	139
6.	Megan Barnes	1995	138
7.	Julie Neely	1987	135
8.	Katie Esbrook	2006	134
9.	Krissy Tschirret	1991	128
10.	Michelle Bain	1988	126

#### **FRESHMAN RECORDS**

#### **KILLS**

1.	Lisa Pikalek	1989	499
2.	Taylor Parrish	2006	444
3.	Jennifer Schmidt	1992	368
4.	Sarah Muñoz	2005	356
5.	Felicia Willoughby	2007	303
6.	Annie Spicer	2001	290
7.	Cara Baarendse	2009	280
8.	Katie Esbrook	2003	263
9.	Rachel Julian	1996	251
٦.	naciici zanan		
10.	Justine Record	2008	238
10.			
10.	Justine Record		
10. KII	Justine Record	2008	238
10. KII 1.	Justine Record  LLS PER GAME Lisa Pikalek	<b>2008</b> 1989	<b>238</b> 3.78
10. KII 1. 2.	Justine Record  LLS PER GAME Lisa Pikalek Taylor Parrish	2008 1989 2006	<b>238</b> 3.78 3.73
10. KII 1. 2. 3.	Justine Record  LLS PER GAME Lisa Pikalek Taylor Parrish Sarah Muñoz	2008 1989 2006 2005	3.78 3.73 3.46

#### **HITTING PERCENTAGE**

1.	Cara Baarendse	2009	.354
2.	Katie Esbrook	2003	.333
3.	Felicia Willoughby	2007	.274
4.	Cheryl Stinson	1999	.260
5.	Rachel Julian	1996	.253
	RVICE ACES		
1.	,	1989	53
2	Ionni McEaddon	1001	51

SERVICE ACES		
1.	Terry Pedrotti	1989
2.	Jenni McFadden	1991
3.	Katie Esbrook	2003
4.	Kelli Craven	1988
5.	Lisa Pikalek	1989

#### **ASSISTS**

4. 5.	Erin Leaser	2000 2008	1,134
4.	Kelli O'Dell	2000	1,134
3.	Laura Hanner	1993	1,158
2.	Michelle Lang	2006	1,369
1.	Melissa Markowski	2002	1,423

DIGS			
1.	Amanda Cloyd	2004	478
2.	Ashley Bayer	2002	401
3.	Lisa Pikalek	1989	359
4.	Rachel Julian	1996	295
5.	Laura Hanner	1993	275

#### **BLOCK SOLOS**

1.	Jennifer Schmidt	1992	39
2.	Felicia Willoughby	2007	29
3.	Lisa Pikalek	1989	24

#### **BLOCK ASSISTS**

1.	Felicia Willoughby	2007	143
2.	Jennifer Schmidt	1992	108
3.	Katie Esbrook	2003	97

41 40

39

TOTAL BLOCKS			
1.	<b>Felicia Willoughby</b>	2007	172
2.	Jennifer Schmidt	1992	147
3.	Katie Esbrook	2003	118
4.	Michelle Lang	2006	101
5.	Allie Kupec	2003	98

#### **TEAM RECORDS**

All-Time Record	591-526-3 (.528)
Home	294-126 (.700)
Away	141-230 (.380)
Neutral	156-170-3 (.474)
vs. VA Opponents .	178-88-1 (.667)
Home vs. VA Opp.	97-24 (.802)
In Virginia	
In August	20-10 (.667)
In September	209-174 (.546)
In October	253-194-3 (.562)
In November	109-148 (.424)
Season Openers	17-16 (.515)
Longest winning	streak11,
OF PARTY OF THE PA	three times

three time Longest losing streak .....1

(10/18/88 - 9/2/89) Longest home winning streak.....18 (10/16/81 - 9/27/83)

#### **MILESTONE WINS**

First	Sept. 29, 1977, Ferrum
25th	Oct. 5, 1979, UT-Chattanooga
50th	Oct. 23, 1980, VCU
75th	Oct. 15, 1981, Guilford
100th	Oct. 9, 1982, Juniata
150th	Nov. 3, 1983, UNC Charlotte
200th	Oct. 25, 1986, South Alabama
250th	Oct. 10, 1989, James Madison
300th	Nov. 8, 1991, James Madison
350th	Sept. 28, 1994, East Tenn. St.
400th	Sept. 20, 1997, Fordham
450th	Oct. 25, 2000, Charlotte
500th	Sept. 14, 2004, Liberty

550th Oct. 20th, 2007, Wake Forest

## Miscellaneous Records

#### **SEASON RECORDS**

	VILLE	
Wins	36	1982
Win Percentage	703	1992
Conference Wins	15/Metro	1998
ACC Wins		
Matches Played	56	1982
Games Played		
Kills		
Attempts		
Percentage		
Kills Per Game		
Assists		
Aces	341	1989
Digs	2,463	1992
Block Solo		
Block Assist	611	2007
Total Blocks	394.5	2007

#### **TEAM MATCH RECORDS**

Kills	97 .	twice, last vs. No. III. (9/4/99)
Attempts	272 .	vs. So. Miss. (11/7/92)
		vs. Coppin State (9/12/98)
Assists	90 .	vs. Liberty (10/17/00)
Aces	22 .	vs. Davidson (9/8/89)
Digs	143 .	vs. South Florida (10/14/94)
Block Solo	13 .	vs. Tulane (10/14/89)
Block Assist	42	vs. West Virginia (10/5/01)
Total Blocks	22 .	vs. West Virginia (10/5/01)

In 2001, the NCAA implemented a 30-point, rally-scoring system, and in 2008 a 25-point rally-scoring system. Records from 2001-08, and 2008 on, reflect the 30- and 25-point scoring systems, respectively.

#### **CASSELL COLISEUM RECORDS**

#### **TEAM RECORDS**

Kills	97	twice, last vs. No. III. (9/4/99)
Attempts	272	vs. So. Miss. (11/7/92)
Hit %	688	vs. Coppin St. (9/12/98)
Assists	89	vs. No. Illinois (9/4/99)
Aces	16	vs. Marshall (10/20/89)
Digs	143	vs. South Florida (10/14/94)
Block Solo	13	vs. Tulane (10/14/89)
Block Assist	42	vs. West Virginia (10/5/01)
		vs. West Virginia (10/5/01)

#### **INDIVIDUAL RECORDS**

	INDIVIDUA	E ILECONDS
Kills	38	Lisa Pikalek
		vs. So. Miss. (11/7/92)
Attempts	96	Lisa Pikalek
		vs. So. Miss. (11/7/92)
Hit %	846	Cheryl Stinson
		vs. Providence (10/14/01)
Assists	79	Britton Julian
		vs. No. Illinois (9/4/99)
Aces	6Allie	Kupec/Amy Wengrenovich
vs. Ea	ast Tenn. St. (8/	/30/03)/vs. Lamar (9/13/08)
Digs	37	Jill Gergen
		vs. Clemson (10/19/09)
Block Solo	7	Cari Kammerer
	VS	s. Appalachian St. (9/11/90)
Block Assist	17	Cheryl Stinson
		vs. West Virginia (10/5/01)
Total Blocks	17	Cheryl Stinson
		vs. West Virginia (10/5/01)

#### YEAR-BY-YEAR RESULTS

Year	Overall	Pct.	Conf.	Pct.	Finish	Home	Away	Neutral	Won	Lost	For	Against	Coach
1977	15-14	.517				8-3	3-3	4-8	37	35	843	796	John Pierce
1978	8-12-2	.409				4-2	1-3	3-7-2	22	32	598	676	John Pierce
1979	12-21-1	.368				5-3	2-6	5-12-1	33	54	936	1057	John Pierce
1980	22-22	.500	0-6	.000	7th/7-Metro	7-2	6-6	9-14	60	55	1363	1333	John Pierce
1981	33-16	.673	0-5	.000	6th/6-Metro	10-2	8-4	15-10	78	45	1552	1325	John Pierce
1982	36-20	.643	1-5	.167	T5th/7-Metro	12-0	5-3	19-17	85	57	1842	1576	John Pierce
1983	28-14	.667	1-6	.143	7th/8-Metro	7-5	6-3	15-6	73	50	1497	1371	John Pierce
1984	16-19	.457	2-5	.286	6th/8-Metro	9-3	4-10	3-6	57	62	1402	1425	John Pierce
1985	15-19	.441	0-6	.000	7th/7-Metro	6-5	4-7	5-7	57	65	1510	1503	John Pierce
1986	23-14	.622	3-3	.500	4th/7-Metro	15-3	7-9	1-2	78	61	1708	1592	John Pierce
1987	15-18	.455	1-5	.167	6th/7-Metro	9-4	4-9	2-5	53	64	1337	1460	John Pierce
1988	11-21	.344	1-5	.167	6th/7-Metro	5-5	3-7	3-9	47	73	1310	1499	John Pierce
1989	24-15	.615	1-6	.143	7th/8-Metro	13-6	3-5	8-4	83	53	1679	1404	John Pierce
1990	16-18	.471	1-6	.143	7th/8-Metro	7-4	4-9	5-5	55	62	1396	1425	John Pierce
1991	28-12	.700	5-1	.833	2nd/7-Metro	11-3	7-2	10-7	92	51	1837	1519	S. Hawbecker
1992	26-11	.703	5-1	.833	T1st/7-Metro	10-1	9-4	7-6	84	57	1809	1650	S. Hawbecker
1993	17-18	.486	2-4	.333	T5th/7-Metro	9-4	4-9	4-5	62	62	1512	1493	S. Hawbecker
1994	12-20	.375	2-4	.333	5th/7-Metro	7-9	3-8	2-3	50	69	1402	1492	S. Hawbecker
1995	22-12	.647	13-7	.650	4th/11-A-10	15-3	6-5	1-4	74	48	1515	1343	S. Hawbecker
1996	15-17	.469	9-11	.450	T6th/11-A-10	6-8	6-7	3-2	50	60	1363	1345	S. Hawbecker
1997	16-16	.500	11-9	.524	4th/11-A-10	8-4	6-8	2-4	59	55	1398	1329	S. Hawbecker
1998	21-9	.700	15-5	.750	3rd/11-A-10	12-2	7-5	2-2	68	37	1380	1145	S. Hawbecker
1999	9-19	.321	8-10	.444	7th/10-A-10	8-6	1-10	0-3	38	67	1159	1397	S. Hawbecker
2000	13-16	.448				8-3	2-10	3-3	49	60	1321	1415	Greg Smith
2001	9-19	.321	5-7	.417	T8th/13-Big East	6-4	2-12	1-3	37	62	2505*	2702*	Greg Smith
2002	20-11	.645	10-3	.769	2nd/14-Big East	11-3	4-4	5-4	72	46	3149*	2965*	Greg Smith
2003	13-14	.482	7-5	.583	T4th/14-Big East	7-4	4-8	2-2	54	49	2724*	2605*	Greg Smith
2004	13-16	.448	7-9	.438	T7th/11-ACC	10-3	1-10	2-3	49	61	2778*	2923*	Greg Smith
2005	13-18	.419	8-14	.364	9th/12-ACC	7-7	3-10	3-1	46	64	2803*	3046*	Greg Smith
2006	17-14	.548	11-11	.500	6th/12-ACC	10-4	5-8	2-2	64	56	3190*	3089*	Chris Riley
2007	14-18	.438	8-14	.364	T8th/12-ACC	9-5	2-11	3-2	57	64	3254*	3246*	Chris Riley
2008	20-11	.645	11-9	.550	7th/12-ACC	11-3	5-7	4-1	72	44	2603^	2378^	Chris Riley
2009	19-12	.613	9-11	.450	T7th/12-ACC	12-3	4-8	3-1	70	52	2743^	2552^	Chris Riley
33 yrs.	591-526-3	.528	157-193	.449		294-126	141-230	156-170-3	1,965	1,832	59,418	58,076	(4 coaches)
•								*1151	na NCAA	30-noint	system Au	sing NCAA	25-noint system

\*using NCAA 30-point system, \u00b1using NCAA 25-point system

## **All-Time Series Records**

	-				
Opponent		Home			Strk
Akron Alabama	1-4 0-1	1-2 0-0	89 77	02 77	L2 L1
Alabama-Birmingham	2-0	0-0	87	92	W2
Albany	1-0	0-0	09	09	W1
Air Force	0-1	0-0	00	00	L1
American	5-0	1-0	86	09	W5
Appalachian State 22-	-13-1	14-2	79	06	W15
Arkansas	2-0	1-0	80	09	W2
Arkansas State	0-2	0-1	88	94	L2
Arizona State	0-2	0-0	99	06	L2
Auburn	1-2	0-0	89	06	L1
Augusta	1-0	0-0	89	89	W1
Ball State	0-1	0-0	94	94	L1
Bluefield	2-0	2-0	77	78	W2 <b>W3</b>
<b>Boston College</b> Bowling Green	<b>7-5</b> 0-1	<b>4-2</b> 0-0	<b>01</b> 92	<b>09</b> 92	L1
Bradley	1-1	0-0	00	07	W1
California-Irvine	1-1	0-1	89	05	W1
Cal-Santa Barbara	0-1	0-0	99	99	L1
Campbell	1-0	1-0	03	03	W1
Carson-Newman	0-1	0-0	78	78	L1
Catholic	1-0	0-0	82	82	W1
Catonsville	1-0	0-0	81	81	W1
Central Arkansas	0-0				
Central Florida	0-1	0-0	93	93	L1
Charles County CC	5-1	4-0	84	90	W4
Charleston (SC)	2-0	0-0	81	89	W2
Charleston Southern	2-1	2-0	87	89	W1
Charlotte	12-8	6-2	80	03	L1
Chattanooga Christopher Newport	<b>2-0</b> 1-0	<b>0-0</b> 1-0	<b>79</b> 80	<b>91</b> 80	<b>W2</b> W1
Cincinnati	1-12	1-5	77	07	L7
	7-10	5-1	80	09	L1
Cleveland State	1-1	0-1	90	03	L1
Coastal Carolina	3-1	2-0	89	08	W1
Colgate	0-1	0-0	79	79	L1
College of Charleston	0-1	0-0	03	03	L1
Colorado	0-1	0-0	92	92	L1
Colorado State	0-3	0-0	94	05	L3
	4-1-1	2-1	78	81	W4
Connecticut	1-3	0-2	97	03	W1
Cornell	1-0	0-0	92	92	W1
Davidson	2-0 2-11	1-0 1-5	89 79	92	W2 L2
Dayton Delaware	4-0	0-0	83	99 92	W4
DePaul	0-3	0-1	91	94	L3
Duke	1-21	1-6	79	09	L9
Duquesne	6-5	2-3	82	99	L2
East Carolina	6-4	4-0	78	09	W3
East Tennessee State	18-5	11-1	77	80	W5
Eastern Mennonite	1-1	0-0	77	83	W1
Eastern Michigan	0-1	0-0	87	87	L1
Elon	2-0	1-0	87	04	W2
Emory & Henry	1-1	1-1	77	78	W1
Evansville	1-1	1-0	93	01	L1
Fairfield	1-0	0-0	07	07	W1
Ferrum Florida	1-0 0-2	0-0 0-0	77 97	77 01	W1 L2
Florida A&M	1-0	0-0	87	87	W1
	2-22	<b>2-7</b>	80	09	L4
Fordham	10-0	5-0	95		W10
Fresno State	0-1	0-0	92	92	L1
Furman	5-0	2-0	78	06	W5
Gardner-Webb	1-0	0-0	01	01	W1
Georgetown	2-5	2-1	85	05	W2
George Mason	11-7	2-4	79	01	L3
3	0-11	6-1	77	06	W1
Georgia	0-3	0-1	93	04	L3
Georgia Tech	5-8	<b>3-3</b>	<b>78</b>	09	L1
Guilford	5-0	1-0	79	81	W5

		70			
Opponent		Home	First I		Strk
Hampton	2-0	1-0	89	90	W2
High Point	5-2 0-1	3-1	79	03	W2 L1
Hofstra Hollins	1-0	0-0 1-0	93 77	93 77	W1
Howard	3-0	0-0	83	00	W3
Illinois-Chicago	0-1	0-0	86	86	L1
Illinois State	0-1	0-0	86	86	L1
Iowa State	0-1	0-0	91	91	L1
Jacksonville	0-3	0-0	82	87	L3
Jacksonville State James Madison	<b>0-0</b> 25-16	 15-3	 77	04	 W4
Juniata	1-1	0-0	82	82	L1
Kansas	1-2	1-0	77	97	L1
Kansas State	0-2	0-0	94	00	L2
Kent State	0-1	0-0	90	90	L1
Kentucky	0-3	0-0	77	99	L3
Kentucky State	4-0	0-0	79	82	W4 W1
King La Salle	1-0 9-1	1-0 5-0	88 95	88 99	L1
Lamar	1-0	0-0	08	08	W1
Lehigh	2-0	1-0	82	04	W2
Lenoir-Rhyne	2-0	0-0	81	82	W2
Liberty	36-6	22-1	79	09	W3
Long Beach St.	0-1	0-0	07	07	L1
Long Island	0-0				 W2
Longwood Louisburg	3-0-1 0-1	3-0 0-0	77 78	83 78	W2 L1
Louisburg Louisiana-Monroe	1-0	0-0	04	04	W1
Louisiana State	0-1	0-0	01	01	L1
Louisville	3-17	2-5	80	94	L4
Loyola (MD)	0-1	0-0	82	82	L1
Lynchburg	7-0	4-0	82	87	W7
Mansfield Marquette	2-0 1-0	0-0 0-0	83 95	85 95	W2 W1
Marshall	13-5	9-1	93 77	08	L1
Mary Washington	3-0	2-0	77	81	W3
Maryland-Baltimore	1-1	1-0	83	01	W1
Maryland	5-8	3-2	92	09	L1
Maryland-E. Shore	1-0	1-0	08	80	W1
Massachusetts	6-4 1-13	4-1 0-5	95 80	98 90	L1
Memphis Miami University	3-0	1-0	92	05	L7 W3
Miami (Fla.)	5-9	4-2	02	09	L1
Michigan	0-3	0-1	89	04	L3
Middle Tennessee St.	0-1	0-0	79	79	L1
Milligan	1-0	0-0	80	80	W1
Mississippi	0-2	0-0	85	86	L2
Mississippi State <b>Missouri</b>	0-1 <b>0-0</b>	0-1 	05 	05	L1
Montana	1-0	1-0	09	09	W1
Montana State	1-1	1-0	93	95	L1
Morehead State	2-5	0-0	77	96	W1
Morgan State	1-0	0-0	03	03	W1
Navy	2-0	0-0	81	84	W2
New Mexico	0-1	0-0	88	88	L1 W2
New Orleans New York Tech	2-0 1-0	0-0 0-0	88 79	94 79	W1
Nicholls State	0-1	0-0	91	91	L1
NJIT	2-0	0-0	07	09	W2
Norfolk State	1-0	1-0	09	09	W1
North Carolina	4-15	3-5	79	09	L1
North Carolina State		<b>7-1</b>	<b>79</b>	09	W1
Northern Colorado Northern Illinois	1-0 0-2	0-0 0-2	05 99	05 03	W1 L2
Northern Kentucky	0-2	0-2	80	80	L2 L1
Northwestern	1-2	1-0	91	97	L1
Notre Dame	1-2	1-1	01	03	L1
Oakland	1-0	0-0	02	02	W1
Ohio University	0-2	0-0	02	04	L2

,					
Opponent	ΔII	Home	First L	ast	Strk
Oral Roberts	0-1	0-0	86	86	L1
Oregon State	0-1	0-0	05	05	L1
Peace	1-0	0-0	78	78	W1
Pittsburgh	2-3	1-1	93	03	W1
Princeton	0-1	0-0	84	84	L1
Providence	2-0	1-0	01	02	W2
Purdue	0-1	0-0	06	06	L1
Radford	26-6	15-2	77	03	W2
Rhode Island Rice	3-8 0-1	2-3 0-0	83 90	99 90	L1 L1
Rio Grande	1-0	0-0	81	81	W1
Roanoke	2-0	2-0	77	86	W2
Robert Morris	1-0	0-0	02	02	W1
Rutgers	2-2	1-0	00	03	W2
St. Augustine's	2-0	2-0	85	91	W2
St. Bonaventure	8-0	4-0	95	98	W8
St. John's	1-3	1-0	01	07	L2
St. Louis	0-2	0-0	80	81	L2
St. Peter's	0-1	0-0	00	00	L1
Sam Houston	0-1	0-0	90	90	L1
San Diego Seton Hall	1-0 2-2	0-0 1-0	88 00	88 02	W1 W2
South Alabama	1-0	0-0	86	86	W1
South Carolina	1-13	0-3	83	99	L1
So. CarUpstate	1-0	0-0	83	83	W1
South Florida	2-4	1-1	87	94	L2
Southeast Missouri St.	. 0-1	0-0	93	93	L1
Southern Miss.	11-2	4-1	82	94	W9
Southwest Texas	0-2	0-0	98	00	L2
Syracuse	3-1	1-0	93	03	W2
Temple -	4-9	3-2	87	99	L1
<b>Tennessee</b> Tennessee-Martin	1-13	1-3	<b>77</b>	04	<b>L5</b> W2
Tennessee-Martin	2-0 1-1	0-0 0-0	77 79	08 80	W1
Texas	0-1	0-0	94	94	L1
Texas-Arlington	0-2	0-0	92	94	L2
Texas A&M	1-0	1-0	94	94	W1
Texas Christian	1-1	0-0	02	03	L1
Texas-El Paso	0-1	0-0	95	95	L1
Toledo	1-1	0-0	81	90	L1
Towson	0-2	0-1	91	04	L2
Tulane	2-11	0-3	80	94	L3
Tulsa	0-1	0-0	84	84	L1
UNC Asheville UNC Greensboro	8-0 7-1	2-0 4-0	80 79	08 09	W8 W7
UNC Wilmington	2-0	1-0	86	08	W2
Valparaiso	1-1	0-0	86	96	L1
Villanova	5-2	1-1	82	09	W1
Virginia 2	24-30	15-10	79	09	W1
Va. Commonwealth	19-8	5-0	77	07	W14
Virginia Intermont	2-0	2-0	77	78	W2
Wake Forest	23-9	11-1	77	09	W1
Washington State	0-1	0-0	94	94	L1
Western Carolina Western Kentucky	6-3 <b>2-1</b>	1-0 <b>1-0</b>	77 <b>92</b>	01 <b>08</b>	L1 <b>L1</b>
Western Michigan	0-1	0-0	04	04	L1
West Virginia	5-2	2-0	79	03	W4
Wichita State	0-1	0-0	90	90	L1
William & Mary	7-14	2-3	81	07	W2
Winston-Salem St.	1-0	1-0	08	08	W1
Winthrop	1-0	0-0	82	82	W1
Wisconsin-Madison	0-1	0-0	92	92	L1
Wisconsin-Milwaukee		1-1	91	07	L2
Wright State	2-1	0-0	88	05	W2
Wyoming <b>Xavier</b>	0-1 5-5	0-0	88 <b>95</b>	88	L1 <b>W1</b>
Yale	<b>5-5</b> 1-1	<b>4-1</b> 0-0	<b>95</b> 79	<b>99</b> 09	W1
Youngstown State	1-0	0-0	79 84	84	W1
. July stown state	. 0	0 0	<b>J</b> ¬	<b>5</b> -1	•••

(2010 opponents in **bold**)

## **All-Time Results**

Home games in ALL CAPS

#### **HEAD COACH JOHN PIERCE**

#### 1977 15-14

Sept. 29	Ferrum	W	3-0
Oct. 1	James Madison	L	1-2
Oct. 1	Longwood	W	2-0
Oct. 1	George Washington	L	2-1
Oct. 8	VA. COMMONWEALTH	L	0-2
Oct. 8	EAST TENNESSEE ST.	W	2-1
Oct. 8	CINCINNATI	L	0-2
Oct. 9	VIRGINIA INTERMONT	W	2-0
Oct. 9	HOLLINS	W	2-1
Oct. 9	MARSHALL	W	2-1
Oct. 14	East Tennessee State	W	2-0
Oct. 14	Kentucky	L	0-2
Oct. 14	Western Carolina	W	2-1
Oct. 15	Virginia Commonwealth	L	1-3
Oct. 15	Wake Forest	W	2-0
Oct. 15	Morehead State	L	0-2
Oct. 21	Tennessee-Martin	W	2-1
Oct. 21	Alabama	L	0-2
Oct. 22	Tennessee	L	0-2
Oct. 29	Radford	W	2-0
Oct. 29	Marshall	L	0-2
Nov. 1	Eastern Mennonite	L	1-2
Nov. 1	Mary Washington	W	2-1
Nov. 8	ROANOKE	W	2-0
Nov. 8	EMORY & HENRY	L	1-2
Nov. 8	BLUEFIELD	W	2-0
Nov. 11	Virginia Commonwealth	L	0-2
Nov. 12	James Madison	L	1-2
Nov. 12	Radford	W	2-0

#### 1978 8-12-2

Oct. 6	Furman	W	2-0
Oct. 6	Marshall	L	0-2
Oct. 6	Western Carolina	L	0-2
Oct. 7	Carson Newman	L	0-2
Oct. 7	Georgia Tech	L	1-2
Oct. 10	BLUEFIELD	W	2-0
Oct. 10	VIRGINIA INTERMONT	W	2-1
Oct. 10	EMORY & HENRY	W	2-0
Oct. 11	JAMES MADISON	W	2-1
Oct. 11	GEORGE WASHINGTON	L	0-2
Oct. 18	Wake Forest	L	1-3
Oct. 26	RADFORD	L	0-2
Oct. 27	Louisburg	L	0-2
Oct. 27	Peace	W	2-0
Oct. 27	East Carolina	L	0-2
Oct. 28	Concord	Τ	1-1
Oct. 28	Longwood	Τ	1-1
Nov. 4	Radford	W	3-2
Nov. 4	Virginia Commonwealth	L	1-2
Nov. 10	Radford	W	2-1
Nov. 11	James Madison	L	0-2
Nov. 12	Virginia Commonwealth	L	0-2

#### 1979

Sept. 21	George Washington	L	0-2
Sept. 21	Yale	L	0-2
Sept. 21	New York Tech	W	2-1
Sept. 22	West Virginia	L	0-2
Sept. 22	Colgate	L	0-2
Oct. 3	UNC Greensboro	L	0-2
Oct. 3	N.C. State	L	0-2
Oct. 5	Tennessee Tech	L	0-2
Oct. 5	Appalachian State	Т	1-1
Oct. 5	UT-Chattanooga	W	2-0
Oct. 5	Marshall	L	0-2
Oct. 6	Western Carolina	W	2-0

Oct. 6	Appalachian State	L	0-2
Oct. 6	Middle Tennessee State	L	1-2
Oct. 9	VIRGINIA	W	3-0
Oct. 9	RADFORD	W	2-0
Oct. 10	East Tennessee State	L	0-3
Oct. 13	Morehead State	L	0-2
Oct. 13	Kentucky State	W	2-1
Oct. 13	Dayton	L	0-2
Oct. 17	APPALACHIAN STATE	L	1-3
Oct. 20	Tennessee	L	0-3
Oct. 20	Duke	L	0-3
Oct. 22	Appalachian State	L	1-2
Oct. 22	High Point	W	2-1
Oct. 22	LIBERTY	W	3-2
Oct. 30	CONCORD	L	2-3
Oct. 31	James Madison	L	0-2
Nov. 3	VIRGINIA	W	2-0
Nov. 3	GUILFORD	W	2-1
Nov. 3	GEORGE MASON	L	0-2
Nov. 6	North Carolina	L	0-2
Nov. 6	Wake Forest	W	2-0
Nov. 10	Virginia	W	3-0
	-		

#### 1980

#### 22-22, 0-6 (7th-METRO) Sept. 23 MARY WASHINGTON W 2-0

Sept. 23	MARY WASHINGTON	W	2-0
Sept. 23	WAKE FOREST	L	0-2
Sept. 26	Tulane	L	1-2
Sept. 26	Florida State	L	1-2
Sept. 26	St. Louis	L	1-2
Sept. 27	Cincinnati	L	0-2
Sept. 27	Louisville	L	0-2
Sept. 27	Memphis	L	0-2
Oct. 1	Virginia	W	3-0
Oct. 3	UNC Asheville	W	2-0
Oct. 3	Appalachian State	L	1-2
Oct. 3	UNC Charlotte	L	0-2
Oct. 3	Tennessee Tech	W	2-1
Oct. 4	Milligan	W	2-0
Oct. 4	Appalachian State	W	2-1
Oct. 4	East Tennessee State	W	2-1
Oct. 7	Appalachian State	W	2-1
Oct. 9	MARSHALL	L	1-2
Oct. 14	APPALACHIAN STATE	W	2-0
Oct. 16	North Carolina	L	0-3
Oct. 17	Virginia Commonwealth	W	2-0
Oct. 17	UNC Charlotte	L	1-2
Oct. 17	High Point	L	1-2
Oct. 18	Virginia	W	2-0
Oct. 18	East Carolina	L	0-2
Oct. 18	Wake Forest	L	1-2
Oct. 20	LIBERTY	W	3-0
Oct. 21	Marshall	W	2-1
Oct. 21	Concord	W	2-0
Oct. 23	Virginia Commonwealth	W	2-0
Oct. 23	N.C. State	L	0-2
Oct. 24	UNC GREENSBORO	W	2-1
Oct. 24	CHRISTOPHER NEWPORT	W	2-0
Oct. 25	Radford	L	1-3
Oct. 28	CONCORD	W	3-0
Nov. 1	George Mason	L	2-3
Nov. 4	Wake Forest	W	2-0
Nov. 4	Guilford	W	2-0
Nov. 10	Liberty	W	3-1
Nov. 12	VIRGINIA	W	3-0
Nov. 21	Clemson	L	1-2
Nov. 21	Kentucky	L	0-2
Nov. 22	Tennessee	L	0-2
Nov. 22	Northern Kentucky	L	0-2
	,		
	1001		

#### 1981

#### 33-16, 0-5 (6th-METRO)

Sept. 22	Concord	W	3-0
Sept. 24	VA. COMMONWEALTH	W	2-0
Sept. 26	George Mason	W	2-0
Sept. 26	William & Mary	L	0-2
Sept. 26	Mary Washington	W	2-1
Sept. 27	James Madison	W	2-0

Sept. 27	Navy	W	2-1
Sept. 27	Catonsville	W	2-0
Sept. 29	EAST TENNESSEE ST.	L	0-2
Oct. 2	Tennessee	L	0-2
Oct. 2	N.C. State	L	0-2
Oct. 2	South Carolina	L	0-2
Oct. 3	Charleston	W	2-0
Oct. 3	Morehead State	L	0-2
Oct. 6	WAKE FOREST	W	2-0
Oct. 6	LIBERTY	W	2-0
Oct. 7	VIRGINIA	W	3-2
Oct. 9	Marshall	W	3-0
Oct. 9	East Tennessee State	L	0-2
Oct. 9	Guilford	W	2-1
Oct. 10	Appalachian State	L	0-2
Oct. 10	UNC Asheville	W	2-1
Oct. 10	Guilford	W	3-2
Oct. 13	OLD DOMINION	W	2-0
Oct. 13	APPALACHIAN STATE	L	0-2
Oct. 15	UNC Greensboro	W	2-1
Oct. 15	Guilford	W	2-0
Oct. 16	GEORGE MASON	W	3-0
Oct. 20	RADFORD	W	3-0
Oct. 27	LONGWOOD	W	2-0
Oct. 27	CONCORD	W	2-0
Oct. 28	Lenoir-Rhyne	W	2-1
Oct. 28	APPALACHIAN STATE	L	0-2
Oct. 30	Toledo	W	2-0
Oct. 30	Rio Grande	W	2-0
Oct. 30	Kentucky State	W	2-1
Oct. 31	Virginia Commonwealth		1-2
0 . 1 21	A.A It II	14/	~ ~

#### 1982

Marshall

Liberty

Nov. 19 Louisville

Nov. 19 Memphis

Nov. 20 St. Louis

Nov. 21 Cincinnati

Nov. 20 Tulane

Kentucky State

UNC Asheville

WILLIAM & MARY

Wake Forest

Old Dominion

Oct. 31 Oct. 31

Nov. 3

Nov. 3

Nov. 7

Nov. 9

Nov. 13

2-0

2-0

2-1

2-0

3-0

2-0

0-2

1-2

0-2

L 1-2

W 2-0

	36-20, 1-5 (T5th-METRO)		
Sept. 25	Catholic	W	2-0
Sept. 25	Loyola MD	L	0-2
Sept. 25	William & Mary	W	2-0
Sept. 26	Liberty	W	2-0
Sept. 26	Virginia	L	0-2
Sept. 26	William & Mary	L	1-2
Sept. 28	WAKE FOREST	W	2-0
Sept. 28	LYNCHBURG	W	2-0
Oct. 1	Winthrop	W	2-1
Oct. 1	Western Carolina	W	2-1
Oct. 1	Jacksonville	L	0-2
Oct. 2	Clemson	L	0-2
Oct. 2	North Carolina State	L	0-2
Oct. 5	EAST TENNESSEE ST.	W	3-1
Oct. 8	George Mason	W	2-1
Oct. 8	Juniata	W	2-0
Oct. 8	Duquesne	W	2-0
Oct. 9	Lehigh	W	2-0
Oct. 9	Villanova	W	2-0
Oct. 9	Juniata	L	0-2
Oct. 12	APPALACHIAN STATE	W	2-0
Oct. 12	LIBERTY	W	2-1
Oct. 13	UNC CHARLOTTE	W	2-0
Oct. 13	UNC GREENSBORO	W	2-0
Oct. 16	LYNCHBURG	W	2-0
Oct. 16	RADFORD	W	2-1
Oct. 16	MARSHALL	W	2-0
Oct. 16	LYNCHBURG	W	2-0
Oct. 16	RADFORD	W	2-1
Oct. 19	Lenoir-Rhyne	W	2-1
Oct. 19	Wake Forest	W	2-0
Oct. 22	Louisville	L	0-2

Oct. 23	Tulane	L	1-2
Oct. 27	Virginia	W	3-0
Oct. 29	Virginia Commonwealth	W	2-1
Oct. 29	Kentucky State	W	2-1
Oct. 29	Appalachian State	L	0-2
Oct. 30	Marshall	W	2-1
Oct. 30	Appalachian State	L	0-2
Oct. 30	James Madison	W	2-0
Nov. 3	Radford	L	1-2
Nov. 4	Lynchburg	W	3-0
Nov. 9	Liberty	W	3-1
Nov. 13	William & Mary	W	2-1
Nov. 13	Virginia Commonwealth	W	2-1
Nov. 13	George Mason	W	2-1
Nov. 13	James Madison	W	2-1
Nov. 13	Appalachian State	L	2-3
Nov. 21	Southern Mississippi	L	1-2
Nov. 21	Memphis	L	1-2
Nov. 22	Louisville	L	1-2
Nov. 22	Tulane	W	2-1
Nov. 23	Florida State	L	0-2
Nov. 23	Cincinnati	L	0-2

#### 1983

#### 28-14, 1-6 (7th-METRO)

Sept. 21	Appalachian State	L	0-3
Sept. 24	George Mason	W	2-0
Sept. 24	Virginia	W	2-0
Sept. 24	Maryland-Baltimore	W	2-0
Sept. 24	Howard	W	2-1
Sept. 25	Virginia Commonwealth		2-0
Sept. 25	Delaware	W	2-1
Sept. 25	Mansfield	W	2-1
Sept. 27	LYNCHBURG	W	3-0
Sept. 30	MEMPHIS	L	0-3
Sept. 30	CINCINNATI	L	0-3
Sept. 30	FLORIDA STATE	L	1-3
Sept. 30	LOUISVILLE	L	1-3
Oct. 4	VIRGINIA	W	3-1
Oct. 8	LONGWOOD	W	2-0
Oct. 8	WILLIAM & MARY	L	1-2
Oct. 8	UNC CHARLOTTE	W	2-0
Oct. 11	LIBERTY	W	3-0
Oct. 12	EASTERN MENNONITE	W	2-1
Oct. 12	LYNCHBURG	W	2-0
Oct. 14	USC-Spartanburg	W	3-1
Oct. 14	Wake Forest	W	3-0
Oct. 15	UNC Asheville	W	3-0
Oct. 21	Louisville	L	0-3
Oct. 21	Rhode Island	L	1-3
Oct. 22	Morehead State	W	3-0
Oct. 22	George Washington	W	3-1
Oct. 25	East Tennessee State	W	3-2
Oct. 28	South Carolina	L	0-3
Oct. 28	Southern Mississippi	W	3-0
Oct. 29	Tulane	L	0-3
Nov. 1	Liberty	W	2-0
Nov. 1	Wake Forest	W	2-0
Nov. 3	UNC Charlotte	W	2-1
Nov. 3	Western Carolina	L	0-2
Nov. 9	APPALACHIAN STATE	W	3-0
Nov. 12	George Mason	W	2-0
Nov. 12	William & Mary	L	0-2
Nov. 12	Virginia	W	2-1
Nov. 12	James Madison	W	2-0
Nov. 12	William & Mary	L	2-3
Nov. 18	South Carolina	L	0-3

#### 1984

#### 16-19, 2-5 (6th-METRO)

Sept. 18	LIBERTY	W	3-0
Sept. 19	Appalachian State	L	0-3
Sept. 21	George Mason	L	0-2
Sept. 21	Virginia Commonwealth	L	0-2
Sept. 22	Charles County CC	W	2-0
Sept. 22	Navy	W	2-0
Sept. 25	WAKE FOREST	W	3-1
Sept. 28	GEORGE MASON	L	1-3

Oct. 22

Tennessee Oct. 23 Morehead State

			THE RESERVE OF THE PARTY OF THE
Sept. 29 RADFORD W 3-0	Oct. 18 ROANOKE W 3-1	Oct. 29 Memphis L 0-3	HEAD COACH
Sept. 29 WESTERN CAROLINA W 3-1	Oct. 22 Wake Forest W 3-0	Oct. 29 Memphis L 0-3   Oct. 30 Arkansas State L 2-3	HEAD COACH
Oct. 2 EAST TENNESSEE ST. W 3-0	Oct. 22 Wake Forest W 3-0  Oct. 24 Tulane L 1-3	Nov. 4 CINCINNATI L 0-3	STEPHANIE HAWBECKER
Oct. 2 LAST TENNESSEE ST. W 5-0 Oct. 3 James Madison L 2-3	Oct. 24 Tulane L 1-3 Oct. 25 Southern Mississippi W 3-1	Nov. 5 LOUISVILLE L 1-3	
	Oct. 25 South Alabama W 3-1		1991
		]	28-12, 5-1 (2nd-METRO)
Oct. 6 LOUISVILLE L 0-3	Oct. 28 Virginia L 1-3	Nov. 12 Wright State L 0-3	20 12,3 1 (2110 METHO)
Oct. 8 UNC CHARLOTTE W 3-0	Oct. 31 Oral Roberts L 0-3	Nov. 18 South Carolina L 0-3	Aug. 30 Northwestern L 0-3
Oct. 9 JAMES MADISON W 3-0	Nov. 1 Memphis W 3-2	1000	5
Oct. 13 South Carolina L 0-3	Nov. 2 Mississippi L 0-3	1989	1 3 3 1 1 1 1 1 1 1 1 1 1 1 1 1 1 1 1 1
Oct. 14 UNC Charlotte L 2-3	Nov. 5 Appalachian State W 3-2	24-15, 1-6 (7th-METRO)	1 3
Oct. 17 Virginia L 0-3	Nov. 7 LIBERTY W 3-0		Sept. 7 FURMAN W 3-1
Oct. 19 Tulane L 0-3	Nov. 7 VIRGINIA W 3-1	Sept. 1 Michigan L 0-3	Sept. 7 ST. AUGUSTINE'S W 3-0
Oct. 20 Southern Mississippi W 3-0	Nov. 8 AMERICAN W 3-0	Sept. 2 Auburn L 2-3	Sept. 10 LIBERTY W 3-0
Oct. 23 Wake Forest W 3-0	Nov. 8 UNC WILMINGTON W 3-0	Sept. 2 West Virginia W 3-1	Sept. 14 UT-Chattanooga W 3-0
Oct. 26 FLORIDA STATE L 0-3	Nov. 12 James Madison L 1-3	Sept. 5 LIBERTY W 3-1	Sept. 14 Furman W 3-2
Oct. 27 North Carolina L 0-3	Nov. 14 Illinois State L 1-3	Sept. 8 Davidson W 3-0	Sept. 17 UNC Greensboro W 3-0
Oct. 28 Duke L 1-3	Nov. 15 Illinois-Chicago L 1-3	Sept. 8 UNC Greensboro W 3-0	Sept. 21 Duke L 0-3
Oct. 30 Appalachian State W 3-0	Nov. 16 Valparaiso W 3-1	Sept. 9 Augusta W 3-0	Sept. 21 George Mason W 3-1
Nov. 3 Memphis L 2-3	Nov. 21 LOUISVILLE W 3-2	Sept. 9 Virginia Commonwealth W 3-1	Sept. 21 Liberty W 3-1
Nov. 3 Tulsa L 1-3			Sept. 22 Villanova L 1-3
	Nov. 22 FLORIDA STATE L 0-3		Sept. 22 Virginia L 1-3
Nov. 3 Morehead State L 1-3		Sept. 11 Radford W 3-0	Sept. 24 MARSHALL W 3-1
Nov. 6 Liberty W 3-1	1007	Sept. 13 CALIFORNIA-IRVINE L 0-3	Sept. 25 JAMES MADISON L 2-3
Nov. 9 Princeton L 0-3	1987	Sept. 15 UNC ASHEVILLE W 3-0	
Nov. 9 Virginia L 1-3	15-18, 1-5 (6th-METRO)	Sept. 16 HAMPTON W 3-0	Sept. 27 Western Carolina W 3-0
Nov. 10 Youngstown State W 3-0		Sept. 16 VA COMMONWEALTH W 3-0	Sept. 27 Nicholls State L 1-3
Nov. 10 West Virginia W 3-2	Sept. 7 NORTH CAROLINA L 0-3	Sept. 19 James Madison L 1-3	Sept. 28 East Carolina W 3-1
Nov. 16 Florida State L 0-3	Sept. 12 Duke L 1-3	Sept. 22 James Madison W 3-1	Sept. 28 Coastal Carolina W 3-0
	Sept. 15 Liberty W 3-1	Sept. 23 William & Mary L 0-3	Oct. 1 Liberty W 3-1
	Sept. 18 UAB W 3-1	Sept. 23 George Mason W 3-1	Oct. 4 AKRON W 3-1
1985	Sept. 19 Eastern Michigan L 0-3	Sept. 26 RADFORD W 3-1	Oct. 5 VIRGINIA L 1-3
15-19, 0-6 (7th-METRO)	Sept. 19 Tennessee L 0-3	Sept. 29 Cincinnati L 2-3	Oct. 8 RADFORD W 3-0
13-19, 0-0 (7 til-INE 1110)	Sept. 19 Ielinessee L 0-3	Sept. 30 Louisville L 1-3	Oct. 11 South Florida W 3-0
Come 14 DUIVE	· ·	· ·	Oct. 12 Virginia Commonwealth W 3-0
Sept. 14 DUKE L 1-3	Sept. 26 Florida State L 0-3	Oct. 3 APPALACHIAN STATE W 3-0	Oct. 12 UNC Charlotte W 3-2
Sept. 17 APPALACHIAN STATE W 3-2	Sept. 27 Florida A&M W 3-0	Oct. 6 MEMPHIS L 1-3	Oct. 13 WISCONSIN-MILWAUKEE W 3-0
Sept. 20 Delaware W 2-0	Sept. 29 APPALACHIAN STATE W 3-0	Oct. 10 JAMES MADISON W 3-0	
Sept. 20 Virginia Commonwealth L 0-2	Oct. 2 Cincinnati L 1-3	Oct. 13 SOUTHERN MISS W 3-1	
Sept. 20 Charles County CC L 1-2	Oct. 3 Louisville L 1-3	Oct. 14 TULANE L 2-3	Oct. 22 East Tennessee State W 3-0
Sept. 21 Howard W 2-1	Oct. 6 East Tennessee State L 2-3	Oct. 14 AKRON L 0-3	Oct. 25 Louisville L 0-3
Sept. 21 Mansfield W 2-0	Oct. 12 MEMPHIS L 0-3	Oct. 16 East Tennessee State W 3-0	Oct. 26 Southern Mississippi W 3-1
Sept. 21 Delaware W 2-0	Oct. 13 JAMES MADISON W 3-2	Oct. 20 MARSHALL W 3-0	Oct. 26 Tulane W 3-2
Sept. 24 LIBERTY W 3-1	Oct. 16 CHARLES COUNTY CC W 3-0	Oct. 21 CHARLESTON SOUTHERN W 3-0	Nov. 2 UNC ASHEVILLE W 3-0
Sept. 27 JAMES MADISON W 3-0	Oct. 17 ELON W 3-0	Oct. 21 MARSHALL W 3-0	Nov. 5 Radford W 3-1
Sept. 28 GEORGE MASON W 3-0	Oct. 17 HIGH POINT W 3-0	Oct. 24 Liberty W 3-1	Nov. 8 James Madison W 3-0
Sept. 28 ST. AUGUSTINE'S W 3-0	Oct. 20 Lynchburg W 3-2	Oct. 28 SOUTH CAROLINA L 0-3	Nov. 9 Towson State L 1-3
Oct. 2 WAKE FOREST W 3-0	Oct. 23 SOUTHERN MISS W 3-0	Oct. 29 COASTAL CAROLINA W 3-0	Nov. 12 UNC Greensboro W 3-0
Oct. 5 Florida State L 0-3		Oct. 31 VIRGINIA L 1-3	Nov. 22 VA COMMONWEALTH W 3-0
	1		Nov. 23 UNC CHARLOTTE L 1-3
Oct. 5 Mississippi L 2-3	Oct. 28 UNC CHARLOTTE W 3-2	Nov. 4 Florida State L 0-3	Nov. 25 Give en incestre E 15
Oct. 7 East Tennessee State W 3-1	Oct. 30 CHARLESTON SOUTHERN W 3-2	Nov. 7 UNC CHARLOTTE W 3-0	
Oct. 9 VIRGINIA L 2-3	Oct. 31 SOUTH CAROLINA L 0-3	Nov. 10 Virginia L 0-3	1992
Oct. 11 Cincinnati L 0-3	Nov. 3 James Madison L 0-3	Nov. 17 Memphis L 1-3	26-11, 5-1 (T1st-METRO)
Oct. 12 Louisville L 1-3	Nov. 6 George Mason W 3-1	1000	20-11, 5-1 (113t-ME11(O)
Oct. 16 James Madison L 1-3	Nov. 7 Virginia W 3-0	1990	Sept. 1 Virginia W 3-0
Oct. 19 SOUTH CAROLINA L 1-3	Nov. 7 James Madison L 0-3	16-18, 1-6 (7th-METRO)	
Oct. 23 Wake Forest W 3-1	Nov. 13 South Florida L 0-3		Sept. 4 Miami (OH) W 3-1
Oct. 26 MEMPHIS L 1-3	Nov. 13 Jacksonville L 0-3	Sept. 1 Kent State L 1-3	Sept. 5 William & Mary L 0-3
Oct. 29 Liberty W 3-1	Nov. 14 Temple L 0-3	Sept. 1 Akron L 0-3	Sept. 5 N.C. State W 3-0
Nov. 1 Southern Mississippi L 1-3	Nov. 14 Jacksonville L 2-3	Sept. 2 Cleveland State W 3-0	Sept. 9 James Madison W 3-0
Nov. 3 East Carolina L 2-3	Nov. 22 Memphis L 0-3	Sept. 2 Toledo L 1-3	Sept. 10 LIBERTY W 3-0
Nov. 3 William & Mary L 0-3		Sept. 4 LIBERTY W 3-1	Sept. 15 Appalachian State W 3-2
Nov. 5 Appalachian State L 2-3		Sept. 11 Appalachian State W 3-1	Sept. 18 Wisconsin L 0-3
Nov. 8 Virginia W 3-1	1988	Sept. 14 George Washington W 3-1	Sept. 19 Colorado L 0-3
Nov. 9 Virginia Commonwealth W 3-2	11-21, 1-5 (6th-METRO)	Sept. 15 Rice L 0-3	Sept. 19 DePaul L 0-3
Nov. 9 West Virginia L 0-3	., (2	Sept. 15 Wichita State L 0-3	Sept. 22 DAVIDSON W 3-0
Nov. 16 George Washington L 0-3	Sept. 2 George Washington L 2-3	Sept. 16 Sam Houston State L 0-3	Sept. 23 EAST TENNESSEE ST. W 3-1
Nov. 16 Georgetown L 0-3	Sept. 3 William & Mary L 0-3	Sept. 18 RADFORD W 3-0	Sept. 25 George Washington W 3-2
		· ·	Sept. 25 Maryland L 0-3
Nov. 23 South Carolina L 1-3	Sept. 3 San Diego W 3-0	Sept. 21 Virginia L 2-3	Sept. 26 Cornell W 3-2
	Sept. 3 Appalachian State W 3-1	Sept. 22 George Mason W 3-0	Oct. 6 JAMES MADISON W 3-1
1006	Sept. 10 Duke L 0-3	Sept. 22 Hampton W 3-0	Oct. 8 VIRGINIA W 3-1
1986	Sept. 13 LIBERTY W 3-2	Sept. 25 JAMES MADISON W 3-0	Oct. 9 MARSHALL W 3-0
23-14, 3-3 (4th-METRO)	Sept. 16 Memphis L 1-3	Sept. 26 VIRGINIA L 0-3	
	Sept. 17 New Mexico L 0-3	Sept. 28 CINCINNATI L 0-3	
Sept. 13 Duke L 1-3	Sept. 17 Wyoming L 1-3	Sept. 29 LOUISVILLE L 0-3	Oct. 14 Radford W 3-0
Sept. 16 LIBERTY W 3-0	Sept. 20 EAST TENNESSEE ST. W 3-2	Oct. 2 Radford W 3-2	Oct. 16 South Florida W 3-2
Sept. 19 Western Carolina W 3-2	Sept. 23 Liberty L 1-3	Oct. 5 Florida State L 0-3	Oct. 20 UNC Charlotte W 3-1
Sept. 20 N.C. State L 1-3	Sept. 24 James Madison L 0-3	Oct. 6 South Florida L 2-3	Oct. 30 Western Kentucky W 3-1
Sept. 20 North Carolina L 0-3	Sept. 24 Virginia Commonwealth W 3-1	Oct. 13 South Carolina L 1-3	Oct. 31 Louisville W 3-2
Sept. 26 CINCINNATI L 2-3	Sept. 27 JAMES MADISON W 3-1	Oct. 16 Liberty L 0-3	Nov. 3 RADFORD W 3-0
Sept. 27 LOUISVILLE W 3-1	Oct. 2 FLORIDA STATE L 0-3	Oct. 19 FURMAN W 3-0	Nov. 6 TULANE L 2-3
Sept. 30 EAST TENNESSEE ST. W 3-1	Oct. 8 Southern Mississippi W 3-1	Oct. 20 CHARLES COUNTY CC W 3-0	Nov. 7 SOUTHERN MISS W 3-2
·			Nov. 10 Liberty W 3-2
Oct. 1 JAMES MADISON W 3-0			Nov. 14 UAB W 3-2
Oct. 3 EAST CAROLINA W 3-0	Oct. 11 Liberty W 3-0	Oct. 27 Tulane L 0-3	Nov. 14 OAB W 32
Oct. 5 FLORIDA STATE L 0-3	Oct. 14 CHARLES COUNTY CC W 3-1	Oct. 28 Southern Mississippi W 3-2	Nov. 14 Duke C 0-3 Nov. 20 Virginia Commonwealth W 3-0
Oct. 7 WAKE FOREST W 3-1	Oct. 15 HIGH POINT L 1-3	Nov. 1 EAST TENNESSEE ST. W 3-0	
Oct. 8 APPALACHIAN STATE W 3-1	Oct. 15 KING W 3-0	Nov. 3 MEMPHIS L 0-3	Nov. 21 UNC Charlotte W 3-1
Oct. 11 South Carolina L 0-3	Oct. 18 James Madison L 1-3	Nov. 6 James Madison L 0-3	Nov. 22 Louisville L 1-3
Oct. 14 Liberty W 3-0	Oct. 21 South Carolina L 0-3	Nov. 9 Georgia Tech W 3-0	Dec. 4 Fresno State L 0-3
Oct. 17 HIGH POINT W 3-0	Oct. 22 Charleston Southern L 1-3	Nov. 10 Clemson W 3-1	

L 0-3 L 1-3

L 2-3

W 3-1

L 0-3

Nov. 10 Clemson

Nov. 16 Florida State

VIRGINIA

Oct. 22

Oct. 25

W 3-0

Charleston Southern

Oct. 18 CHARLES COUNTY CC W 3-2

Oct. 14 Liberty
Oct. 17 HIGH POINT

Oct. 17

Continued on next page

	1-3	Sept. 2	Texas-El Paso		2-3		DAYTON	L 0-3		<b>HEAD COACH</b>	
Dec. 5 Delaware W Dec. 5 Texas-Arlington L	3-1 2-3	Sept. 6 Sept. 8	LIBERTY VIRGINIA	W	3-0 3-0	Oct. 3 Oct. 4	Massachusetts Rhode Island	W 3-1 L 0-3		<b>GREG SMITH</b>	
Dec. 3 lexas-Affiligion L	2-3	Sept. 8	APPALACHIAN STATE		3-0	Oct. 4	TEMPLE	L 0-3 L 2-3	-	2000	
		Sept. 9	NORTHWESTERN		3-1	Oct. 11	LA SALLE	W 3-0		2000	
1993		Sept. 15	FORDHAM	W	3-0	Oct. 17	DUQUESNE	L 1-3		13-16	
17-18, 2-4 (T5th-METRO)			LA SALLE	W	3-0	Oct. 18	ST. BONAVENTURE	W 3-0	Sept. 1	MARSHALL	W 3-2
Comt 1 LIDEDTY W			TEMPLE		3-0	Oct. 24	FORDHAM	W 3-0	Sept. 1	APPALACHIAN STATE	W 3-1
Sept. 1 LIBERTY W Sept. 3 Georgia L	7 3-0 1-3		GEORGE WASHINGTON WILLIAM & MARY		3-2 1-3	Oct. 25 Oct. 28	GEORGE WASHINGTON Virginia	W 3-1 L 0-3	Sept. 2	N.C. STATE	W 3-2
Sept. 4 Duke L			RADFORD		3-0	Oct. 31	Dayton	L 1-3	Sept. 2	SOUTHWEST TEXAS	L 0-3
Sept. 4 American W	3-0		WESTERN KENTUCKY	W	3-1	Nov. 1	Xavier	L 2-3	Sept. 8	Air Force	W 3-0
Sept. 8 Virginia L	-	Sept. 29		L	0-3	Nov. 7	RHODE ISLAND	L 0-3	Sept. 9 Sept. 9	Bradley Kansas State	L 1-3 L 0-3
	3-2	Sept. 30			3-0	Nov. 8	MASSACHUSETTS	W 3-2		Radford	L 1-3
	3-0	Oct. 6 Oct. 7	MASSACHUSETTS RHODE ISLAND	L	3-2 0-3	Nov. 14 Nov. 15	La Salle Temple	W 3-0 L 0-3		GEORGE MASON	L 0-3
	1-3	Oct. 13	St. Bonaventure		3-1	Nov. 21	St. Bonaventure	W 3-0		Howard	W 3-0
Sept. 18 South Carolina W	2-3	Oct. 14	Duquesne	W	3-0	Nov. 22	Duquesne	W 3-2		Seton Hall	L 0-3
	1-3	Oct. 20	George Washington		0-3	Nov. 28	Temple	L 0-3		James Madison Tennessee	L 0-3 L 2-3
Sept. 19 UNC Asheville W Sept. 24 Kansas L	3-0 1-3	Oct. 21 Oct. 25	American Virginia	W L	3-1 0-3					MdBaltimore County	L 0-3
Sept. 24 Kansas E Sept. 25 Syracuse W		Oct. 23	XAVIER	W	3-0		1998			Virginia Commonwealth	
Sept. 25 Pittsburgh L		Oct. 28	DAYTON		1-3	21	I-9, 15-5 (3rd-ATLANTIC 1	0)	Sept. 30	,	L 0-3
Sept. 29 James Madison W		Nov. 3	Rhode Island	L	1-3				Oct. 7 Oct. 8	EAST CAROLINA JAMES MADISON	W 3-0 W 3-1
Oct. 1 EVANSVILLE W		Nov. 4	Massachusetts	L	2-3	Sept. 4	Southwest Texas State	L 0-3	Oct. 8	Duke	L 0-3
	3-0	Nov. 7 Nov. 10	TENNESSEE DUQUESNE		3-1 3-0	Sept. 5 Sept. 5	Southern Methodist Louisiana Tech	L 0-3 W 3-0	Oct. 13	Rutgers	L 0-3
Oct. 8 Southern Mississippi W		Nov. 10	ST. BONAVENTURE	W	3-0	Sept. 8	VIRGINIA	L 1-3	Oct. 14	St. Peter's	L 2-3
Oct. 9 Tulane L	0-3	Nov. 17	Fordham	W	3-0	Sept. 11	RADFORD	W 3-1	Oct. 17	Liberty	L 2-3
Oct. 12 VIRGINIA W		Nov. 18	La Salle		3-1		COPPIN STATE	W 3-0	Oct. 20 Oct. 21	RADFORD VIRGINIA	W 3-0 L 1-3
Oct. 17 N.C. STATE L		Nov. 18	Temple	Ļ	0-3		SETON HALL	W 3-0	Oct. 21	UNC Charlotte	W 3-1
Oct. 19 UNC CHARLOTTE L Oct. 23 William & Mary L	2-3 0-3	Nov. 23	George Washington	L	0-3		Duquesne ST. BONAVENTURE	W 3-1 W 3-0	Oct. 31	EAST TENNESSEE ST.	W 3-1
Oct. 24 Virginia Commonwealth W							James Madison	W 3-1	Nov. 1	LIBERTY	W 3-2
	0-3		1996			Sept. 25	Massachusetts	W 3-1	Nov. 4	N.C. State	L 1-3
Nov. 2 TENNESSEE L		15-	17, 9-11 (T6th-ATLANTIC	10)			Rhode Island	W 3-0	Nov. 18	East Carolina	W 3-1
Nov. 5 South Florida L		۸ ۵۵	CEORCETOWN		0.3	Oct. 2	TEMPLE	W 3-1			
Nov. 6 Central Florida L Nov. 9 JAMES MADISON W	0-3 3-1	Aug. 30 Aug. 31	GEORGETOWN AMERICAN	L W	0-3 3-1	Oct. 3 Oct. 9	LA SALLE Dayton	W 3-0 L 1-3		2001	
	3-1	Aug. 31	NORTH CAROLINA	L	0-3	Oct. 10	Xavier	L 1-3		9-19, 5-7 (T8th-BIG EAST)	Į
Nov. 13 George Washington L	0-3	Sept. 1	William & Mary	W	3-1	Oct. 16	George Washington	L 1-3	A 21	Cauda au Malala	W 3-0
Nov. 13 Hofstra L		Sept. 6	Colorado State		1-3	Oct. 17	Fordham	W 3-0	Aug. 31 Sept. 1	Gardner-Webb Evansville	W 3-0 L 1-3
Nov. 19 UNC Charlotte L	2-3	Sept. 7	Clemson Appalachian State	L	0-3 3-0	Oct. 21 Oct. 23	DUQUESNE St. Bonaventure	W 3-0 W 3-0	Sept. 1	Western Carolina	L 0-3
		Sept. 7 Sept. 13	Wright State		3-0	Oct. 23	RHODE ISLAND	W 3-0	Sept. 4	Virginia	L 1-3
1994			Morehead State		3-2	Oct. 31	MASSACHUSETTS	W 3-1	Sept. 7	MDBALTIMORE COUNTY	W 3-0
12-20, 2-4 (5th-METRO)		Sept. 14	Valparaiso	L	0-3	Nov. 6	La Salle	W 3-0	Sept. 7	EAST CAROLINA AKRON	W 3-0 L 0-3
6 . 2 . 2524.11	2.2		Fordham	W	3-2	Nov. 7	Temple	L 1-3	Sept. 8 Sept. 18	LIBERTY	L 0-3
Sept. 2 DEPAUL L Sept. 2 MARYLAND L	2-3 1-3	Sept. 21 Sept. 21		W L	3-0 1-3	Nov. 13 Nov. 14	XAVIER DAYTON	W 3-1 L 0-3		St. John's	L 2-3
•	3-2		GEORGE WASHINGTON		3-0	Nov. 14	FORDHAM	W 3-1	Sept. 23	Seton Hall	L 1-3
•	1-3	Oct. 1	Radford		3-0	Nov. 21	GEORGE WASHINGTON	W 3-2		Notre Dame	L 0-3
Sept. 9 Washington State L		Oct. 4	DAYTON		1-3	Nov. 27	Dayton	W 3-0	Sept. 30 Oct. 5	Syracuse WEST VIRGINIA	L 0-3 W 3-2
Sept. 9 Colorado State L		Oct. 5	XAVIER	L	1-3	Nov. 28	Temple	L 0-3	Oct. 7	PITTSBURGH	W 3-2 W 3-1
Sept. 10 New Orleans W Sept. 16 WILLIAM & MARY L	3-0 2-3	Oct. 11	Duquesne St. Bonaventure	L W	0-3 3-1				Oct. 10	RADFORD	L 0-3
·	3-1	Oct. 12	Rhode Island		0-3		1999		Oct. 14	PROVIDENCE	W 3-0
Sept. 17 MICHIGAN L	1-3	Oct. 19	Massachusetts	L	2-3	9-	19, 8-10 (7th-ATLANTIC 1	0)	Oct. 16	Tennessee	L 1-3 W 3-2
	0-3		VIRGINIA	L	0-3				Oct. 19 Oct. 20	James Madison Radford	W 3-2 L 0-3
•	0-3 1-3	Oct. 25 Oct. 25	TEMPLE FORDHAM		3-0 3-0	Sept. 1 Sept. 4	Virginia VILLANOVA	L 0-3 W 3-0	Oct. 23	Liberty	L 1-3
	3-0	Oct. 25	LA SALLE		3-0	Sept. 4	KENTUCKY	VV 3-0 L 1-3	Oct. 27	Villanova	W 3-0
•	3-1	Nov. 1	George Washington		3-1	Sept. 4		L 1-3	Oct. 28	Rutgers	L 1-3
Oct. 4 Virginia Commonwealth W		Nov. 8	Xavier		1-3		Cal-Santa Barbara	L 0-3	Nov. 2 Nov. 4	BOSTON COLLEGE CONNECTICUT	W 3-0 L 1-3
	3-1	Nov. 9	Dayton	Ļ	0-3		Arizona State	L 0-3		Georgetown	L 0-3
	3-1 0-3		DUQUESNE ST. BONAVENTURE	L W	0-3 3-0		Georgia Tech South Carolina	L 0-3 L 0-3		George Mason	L 0-3
, ,	2-3		MASSACHUSETTS		1-3		Fordham	W 3-2	Nov. 23		L 0-3
	1-3	Nov. 24	RHODE ISLAND	L	0-3		Duquesne	L 2-3	Nov. 24	Louisiana State	L 1-3
	3-0						LA SALLE	W 3-2			
	0-3 1-3		1997			•	TEMPLE TENNESSEE	W 3-2 L 2-3		2002	
	3-1	16-	-16, 11-9 (4th-ATLANTIC 1	0)		Oct. 1	GEORGE WASHINGTON	W 3-1	2	20-11, 10-3 (2nd-BIG EAST	-)
Nov. 5 TULANE L	1-3			•		Oct. 5	JAMES MADISON	L 0-3	A 20	Ohio	1 00
	0-3		North Carolina		0-3	Oct. 8	Dayton	L 0-3	Aug. 30	Auburn	L 0-3 W 3-0
	1-3 0-3		Connecticut		1-3 3-0	Oct. 9	Xavier	L 0-3 W 3-0		Wake Forest	L 2-3
	1-3	Sept. 5	Southern Illinois Florida	L VV	0-3	Oct. 15 Oct. 16	RHODE ISLAND MASSACHUSETTS	W 3-0 W 3-0	Sept. 6	Oakland	W 3-0
	3-0	Sept. 6	Northwestern	Ĺ	0-3	Oct. 10	DUQUESNE	L 1-3	Sept. 7	Robert Morris	W 3-0
Nov. 19 Louisville L	0-3	Sept. 6	Kansas	L	2-3	Oct. 23	FORDHAM	W 3-2	Sept. 7	Akron VIRGINIA	L 1-3 W 3-0
		Sept. 9	RADFORD Wake Forest		3-0	Oct. 29	Temple	L 0-3		CHARLOTTE	W 3-0 W 3-2
1995			Wake Forest William & Mary		3-0 3-0	Oct. 30 Nov. 5	La Salle George Washington	L 1-3 L 2-3	Sept. 14	APPALACHIAN STATE	W 3-0
22-12, 13-7 (4th-ATLANTIC 10)			JAMES MADISON		3-0	Nov. 12		W 3-0		GEORGIA	L 1-3
		Sept. 19	George Washington	L	2-3	Nov. 13	DAYTON	L 1-3		TENNESSEE	L 0-3
	3-2		Fordham		3-0		Massachusetts	L 0-3	Sept. 20 Sept. 21	Clemson TCU	L 0-3 W 3-1
Sept. 1 Montana State L	0-3	Sept. 26	XAVIER	W	3-1	Nov. 20	Rhode Island	L 0-3	Japa 21		5 1

Sept. 21	Coastal Carolina	L 2-3
Sept. 28	Providence	W 3-0
Sept. 29	Boston College	W 3-2
Oct. 5	Georgetown	L 1-3
Oct. 6	Villanova	W 3-1
Oct. 11	SETON HALL	W 3-0
Oct. 13	RUTGERS	W 3-2
Oct. 16	LIBERTY	W 3-0
Oct. 22	Radford	W 3-2
Oct. 26	MIAMI	W 3-0
Oct. 29	JAMES MADISON	W 3-2
Nov. 1	CONNECTICUT	L 0-3
Nov. 3	ST. JOHN'S	W 3-0
Nov. 9	West Virginia	W 3-1
Nov. 10	Pittsburgh	L 2-3
Nov. 15	SYRACUSE	W 3-0
Nov. 17	NOTRE DAME	W 3-0
Nov. 24	Miami	L 2-3

#### 2003

13-14, 7-5 (T4th-BIG EAST)

Aug. 29	MIAMI (OHIO)	W	3-1
Aug. 30	CAMPBELL	W	3-0
Aug. 30	EAST TENNESSEE ST.	W	3-0
Sept. 2	Charlotte	L	2-3
Sept. 5	High Point	W	3-0
Sept. 6	Texas Christian	L	1-3
Sept. 6	N.C. State	L	2-3
Sept. 9	Virginia	L	1-3
Sept. 12	College of Charleston	L	1-3
Sept. 12	Morgan State	W	3-0
Sept. 13	Maryland	L	0-3
Sept. 16	RADFORD	W	3-0
Sept. 19	NORTHERN ILLINOIS	L	1-3
Sept. 20	CLEVELAND ST.	L	1-3
Sept. 26	Rutgers	W	3-0
Sept. 28	Seton Hall	W	3-1
Oct. 3	BOSTON COLLEGE	L	1-3
Oct. 10	VILLANOVA	L	2-3
Oct. 12	GEORGETOWN	W	3-1
Oct. 14	Liberty	L	1-3
Oct. 24	St. John's	L	0-3
Oct. 26	Connecticut	W	3-2
Oct. 31	PITTSBURGH	W	
Nov. 2	WEST VIRGINIA	W	3-0
Nov. 7	#12 Notre Dame	L	
Nov. 9	Syracuse	W	3-2
Nov. 15	Miami	L	0-3

#### 2004

13-16, 7-9 (T7th-ACC)

Sept. 1	Ohio	L	0-3
Sept. 3	APPALACHIAN STATE	W	3-1
Sept. 4	LEHIGH	W	3-0
Sept. 4	TOWSON	L	0-3
Sept. 10	Louisiana-Monroe	W	3-0
Sept. 11	Elon	W	3-0
Sept. 11	Georgia	L	2-3
Sept. 14	LIBERTY	W	3-1
Sept. 17	Michigan	L	0-3
Sept. 17	Tennessee	L	0-3
Sept. 18	Western Michigan	L	2-3
Sept. 23	FLORIDA STATE	W	3-2
Sept. 26	MIAMI	W	3-2
Oct. 1	CLEMSON	W	3-0
Oct. 3	GEORGIA TECH	L	0-3
Oct. 8	North Carolina	L	1-3
Oct. 9	N.C. State	W	3-2
Oct. 12	JAMES MADISON	W	3-1
Oct. 15	WAKE FOREST	W	3-0
Oct. 17	Duke	L	1-3
Oct. 22	Florida State	L	0-3

L	0-3 0-3
_	
- 1	
L	1-3
W	3-2
W	3-2
L	0-3
L	1-3
L	2-3
	W

#### 2005

13-18, 8-14 (9th-ACC)

#### **HEAD COACH CHRIS RILEY**

#### 2006

17-14, 11-11 (6th-ACC)

Aug. 25	Furman	W	3-1
Aug. 26	William & Mary	W	3-0
Aug. 26	East Carolina	W	3-1
Sept. 1	#16 Purdue	L	3-1
Sept. 2	Auburn	L	0-3
Sept. 2	Arizona State	L	0-3
Sept. 8	GEORGE WASHINGTON	W	3-0
Sept. 9	LIBERTY	W	3-1
Sept. 9	APPALACHIAN STATE	W	3-2
Sept. 15	VIRGINIA	W	3-0
Sept. 21	NORTH CAROLINA	W	3-0
Sept. 22	NC STATE	W	3-0
Sept. 26	Virginia	L	1-3
Sept. 29	Maryland	W	3-1
Oct. 1	Boston College	L	2-3
Oct. 6	Wake Forest	L	2-3
Oct. 7	Duke	L	0-3
Oct. 13	FLORIDA STATE	L	1-3
Oct. 14	MIAMI	W	3-1
Oct. 20	GEORGIA TECH	L	0-3
Oct. 22	CLEMSON	W	3-1
Oct. 26	North Carolina	W	3-1
Oct. 27	NC State	W	3-0

#### **ALL-TIME COACHING RECORDS**

Coach	Years	Seasons	Overall	Pct.	Conf.	Pct.
John Pierce	14	1977-1990	274-243-3	.531	11-58	.159
Stephanie Hawb	ecker 9	1991-1999	166-134	.552	70-52	.625
Greg Smith	6	2000-2005	81-94	.463	37-38	.493
Chris Riley	4	2006-2009	70-55	.560	39-45	.464
Total	33	1977-2009	591-526-3	.528	157-193	.449



Nov. 3	<b>BOSTON COLLEGE</b>	L	2-3
Nov. 4	MARYLAND	W	3-2
Nov. 10	Miami	L	0-3
Nov. 12	Florida State	L	0-3
Nov. 17	DUKE	L	0-3
Nov. 18	WAKE FOREST	W	3-2
Nov. 22	Clemson	L	2-3
Nov. 24	Georgia Tech	W	3-1

#### 2007 14-18, 8-14 (T8th-ACC)

	, (		
Aug. 24	WILLIAM & MARY	W	3-1
Aug. 24	VCU	W	3-1
Aug. 25	MARSHALL	W	3-1
Aug. 31	vs. Fairfield	W	3-1
Aug. 31	at St. John's	L	1-3
Sept. 1	vs. NJIT	W	3-0
Sept. 1	vs. #24 Long Beach St.	L	0-3
Sept. 7	at WiscMilwaukee	L	1-3
Sept. 7	vs. Bradley	W	3-0
Sept. 8	vs. Cincinatti	L	0-3
Sept. 14	at Virginia	L	0-3
Sept. 20	MIAMI	L	2-3
Sept. 21	FLORIDA STATE	W	3-0
Sept. 28	at Clemson	L	0-3
Sept. 29	at Georgia Tech	L	1-3
Oct. 5	MARYLAND	W	
Oct. 6	BOSTON COLLEGE	W	
Oct. 9	VIRGINIA	W	
Oct. 12	NORTH CAROLINA	L	1-3
Oct. 13	NC STATE	W	3-1
Oct. 19	at #17 Duke	L	0-3
Oct. 20	at Wake Forest	W	3-1
Oct. 26	at Florida State	L	1-3
Oct. 27	at Miami	L	2-3
Nov. 2	GEORGIA TECH	L	2-3
Nov. 3	#24 CLEMSON	L	1-3
Nov.9	at NC State	W	3-0
Nov. 10	at North Carolina	L	0-3
Nov. 16	at Boston College	L	2-3
Nov. 17	at Maryland	L	1-3
Nov. 21	WAKE FOREST	W	3-0
Nov. 23	DUKE	L	0-3

#### 2008 20-11, 11-9 (7th-ACC)

Aug. 29	MDEASTERN SHORE	W	3-1
Aug. 30	WINSTON-SALEM ST.	W	3-0
	COASTAL CAROLINA	W	3-1
Sept. 5	at Marshall	L	2-3
Sept. 6	vs. Western Kentucky	L	2-3
	vs. East Tennessee St.	W	3-0
Sept. 12	vs. Tennessee-Martin	W	3-0
Sept. 13	vs. Lamar	W	3-2
	at Arkansas	W	3-2

Sept. 19	at UNC Wilmington	W	3-0
Sept. 20	vs. UNC Asheville	W	3-0
Sept. 23	VIRGINIA	W	3-0
Sept. 26	CLEMSON	W	3-1
Sept. 27	GEORGIA TECH	W	3-0
Oct. 3	at Maryland	W	3-0
Oct. 5	at Boston College	W	3-0
Oct. 9	at North Carolina	L	2-3
Oct. 10	at NC State	W	3-2
Oct. 17	WAKE FOREST	W	3-1
Oct. 18	DUKE	L	1-3
Oct. 24	FLORIDA STATE	L	0-3
Oct. 25	MIAMI	W	3-1
Oct. 31	at Georgia Tech	L	0-3
Nov. 1	at Clemson	L	0-3
Nov. 7	NC STATE	W	3-0
Nov. 8	NORTH CAROLINA	L	0-3
Nov. 14	BOSTON COLLEGE	W	3-0
Nov. 15	MARYLAND	W	3-0
Nov. 20	at Wake Forest	L	1-3
Nov. 21	at Duke	L	2-3
Nov. 28	at Virginia	L	2-3

#### 2009

2005		
19-12, 9-11 (T7th-ACC)		
MONTANA	w	3-1
UNC GREENSBORO	W	3-1
LIBERTY	W	3-0
EAST CAROLINA	W	3-0
NORFOLK STATE	W	3-0
ARKANSAS	W	3-2
vs. NJIT	W	3-0
vs. Yale	W	3-0
vs. American	W	3-1
at Virginia	L	1-3
vs. Albany	W	3-1
vs. Villanova	L	2-3
at #18 Florida State	L	1-3
at Miami	W	3-2
at Wake Forest	L	1-3
at Duke	L	1-3
NC STATE	W	3-0
		3-2
	W	3-0
CLEMSON	W	3-2
at Boston College	W	3-2
at Maryland	L	2-3
MIAMI	L	0-3
#17 FLORIDA STATE	L	1-3
at NC State	W	3-0
at North Carolina	L	2-3
DUKE	L	1-3
	W	3-1
	_	1-3
at Georgia Tech	L	0-3
VIRGINIA	W	3-1
	19-12, 9-11 (T7th-ACC)  MONTANA UNC GREENSBORO LIBERTY EAST CAROLINA NORFOLK STATE ARKANSAS vs. NJIT vs. Yale vs. American at Virginia vs. Albany vs. Villanova at #18 Florida State at Miami at Wake Forest at Duke NC STATE NORTH CAROLINA GEORGIA TECH CLEMSON at Boston College at Maryland MIAMI #17 FLORIDA STATE at NC State at NOrth Carolina DUKE WAKE FOREST at Clemson	19-12, 9-11 (T7th-ACC)  MONTANA W UNC GREENSBORO W LIBERTY W EAST CAROLINA W NORFOLK STATE W ARKANSAS W vs. NJIT W vs. Yale W vs. American L vs. Albany W vs. Villanova L at #18 Florida State L at Miami W at Wake Forest L at Duke L NC STATE W NORTH CAROLINA W GEORGIA TECH CLEMSON W at Boston College W at Maryland L MIAMI L #17 FLORIDA STATE W AN NORTH CAROLINA L W AKE FOREST W AT NORTH CAROLINA W GEORGIA TECH CLEMSON W AT BOSTON W AT BOSTON W AT BOSTON W AT BOSTON COLLEGE W AT NORTH CAROLINA L WAKE FOREST L AT NC STATE W AN ANTICAL COLLEGE W AT NORTH CAROLINA L WAKE FOREST L AT CHORDINA STATE L AT NC STATE W AT NORTH CAROLINA L AN NORTH CAROLINA L AN NORTH CAROLINA L AN ANTICAL CAROLINA L ANTICAL




#### KATIE ESBROOK All-America Honorable Mention

Katie Esbrook already had her place among Virginia Tech's all-time greats at middle blocker heading into the 2006 season, her senior year. But, by the time the season was complete, her name would forever be etched in Tech's record books and her place among the greats secured.

The Barrington, III., native put together a stellar final season, en route to becoming Tech's first All-American, by being selected as an honorable mention by the American Volleyball Coaches Association (AVCA).

The two-time preseason All-ACC selection was also the first to garner first-team AVCA All-Region status and to earn a spot on the All-ACC first team.

Esbrook finished her career holding Tech's all-time hitting percentage clip and top block assists record. Hitting .324 in her career, she also holds four of the top seven single season percentage marks. Defensively, she tops all other blockers with 374 assists, while ranking fifth with 87 solo blocks for second place in Tech's total blocks category, with 461.



## **Individual Awards**

Melissa Markowski (2005)

- //	W	III .		A
H	W	,	v.	н

All-America (HM)Katie Esbrook (20	06)
Felicia Willoughby (2008, 20	09)
East Rookie of the YearFelicia Willoughby (20	07)
All-East Region (1st)Katie Esbrook (20	06)
Felicia Willoughby (2008, 20	09)
All-East Region (HM)Katie Esbrook (20	03)
Ana Lang (20	02)
Cheryl Stinson (20	02)
All-South Region (3rd)Lisa Pikalek (19	92)

#### ACC

All-ACC (1st)	Katie Esbrook (2006)
	Felicia Willoughby (2008, 2009)
All-ACC (2nd)	Felicia Willoughby (2007)
Freshman of the Year	Felicia Willoughby (2007)
All-ACC Freshman Tea	amTaylor Parrish (2006)
	Felicia Willoughby (2007)
	Erin Leaser (2008)
Preseason All-ACC	Felicia Willoughby (2008)
	Taylor Parrish (2007)
	Katie Eshrook (2005, 2006)

## Sportsmanship Award.....Team (2004) **BIG EAST**

210	
All-Big East (1st)	
All-Big East (2nd)	Annie Spicer (2003)
	Ana Lang (2002)
All-Big East (HM)	Melissa Markowski (2003)
	Annie Spicer(2001)
Coach of the Year	Greg Smith (2002)

#### **INDEPENDENT**

Player of the Year	Ana Lang (2000)
All-Independent (1st)	Ana Lang (2000)
	Kelli O'Dell (2000)
	Cheryl Stinson (2000)

#### **ALL-ATLANTIC 10**

All-Atlantic 10 (1st)	Meredith Braine (1996)
All-Atlantic 10 (2nd)	Jennifer Arbuckle (1995)
	Jennifer Schmidt (1995)
All-Atlantic 10	Britton Julian (1998)
	Corrie Bundy (1997, 1998)
A-10 All-Tournament Team	Corrie Bundy (1998)
	Britton Julian (1998)
	Kerry Maiewski (1998)

#### **METRO**

All Matra (1st)

All-Metro (1st)	LISA PIKAIEK (1992)
All-Metro (2nd)	Jennifer Schmidt (1994)
	Heather Berglund (1993, 1992)
All-Metro	Heather Berglund (1991)
	Kelli Craven (1991)
	Lisa Pikalek (1991, 1990, 1989)
	Elizabeth Willson (1989, 1988)
	Julie Neely (1987, 1986)
	Kelly Chambliss (1986)
	Sonya Adams (1986)
Rookie of the Year	Jennifer Schmidt (1992)
All-Tournament Team	Lisa Pikalek (1992)
	Jennifer Schmidt (1992)
	Jenni McFadden (1991)

Coach of the Year..... Stephanie Hawbecker (1992)

#### **VASID**

Player of the YearLisa Pikalek (1992	)
Rookie of the YearFelicia Willoughby (2007	)
Erin Leaser (2008	)
All-State (1st) Felicia Willoughby (2007,2008, 2009	)
Katie Esbrook (2006	)
Ana Lang (2002	)
Cheryl Stinson (2002, 2001	)
Lisa Pikalek (1991	)
All-State (2nd)Justine Record (2009	)
Erin Leaser (2008, 2009	)
Taylor Parrish (2007, 2006	)
Amanda Cloyd (2007	)
Melissa Markowski (2005, 2004, 2003	)
Katie Esbrook (2003	)
All-StateCorrie Bundy (1998	)
Heather Berglund (1993	3
Lisa Pikalek (1992	)
Coach of the Year Stephanie Hawbecker (1992	)
WIVC	
Player of the Week Analang (Oct 31 2000	١

**	114
Player of the Week	Ana Lang (Oct. 31, 2000)
	Ana Lang (Oct. 10, 2000)
	Holly Disser (Sept. 5, 2000)

#### CVU.COM


Rising Star	Felicia	Willoughb	y (2007	)
-------------	---------	-----------	---------	---

#### NIVC

Steve Lowe Award.....Team (1992)

#### **CANADIAN NATIONAL TEAM**

Team Member...... Cheryl Stinson (2003)



Julie Neely (1986)

Lica Pikalak (1002)

## **Academic Accolades**

#### **AVCA**

Academic Award......Team (2003-04)
Academic Award.....Team (2002-03)

ACC All-ACC Academic Team...... Cara Baarendse (2009) Erin Leaser (2008) Jill Gergen (2008, 2009) Kristen Cunningham (2007, 2008) Jen Albrecht (2007) Amanda Cloyd (2007, 2006) Allie Kupec (2006, 2005) Katie Esbrook (2006) Melissa Markowski (2005) Honor Roll .. Jennifer Albrecht (2007, 2006, 2005, 2004) Alison Blasingame (2008) Kirsty Blue (2008) Amanda Cloyd (2005, 2006, 2007) Kristen Cunningham (2007, 2008) Gemma Donovan (2007, 2008) Jessica Emanuele (2007) Jill Gergen (2007, 2008) Cathy Jansen (2007, 2006, 2005) Michelle Lang (2007) Erin Leaser (2008) Taylor Parrish (2008) Amy Wengrenovich (2007, 2008) Jennifer Wiker (2008) Felicia Willoughby (2007) Katie Esbrook (2005, 2006) Rachel Fahlenkamp (2006) Sarah Muñoz (2006, 2008) Kendra Sytsma (2005, 2006) Liz Kapp (2004, 2005) Sarah King (2004, 2005) Allie Kupec (2004, 2005) Melissa Markowski (2004, 2005) Kaitlin McPeak (2004) Emily Smith (2004)

#### **BIG EAST**

Annie Spicer (2004)

Big East All-Star ..... Erin Brugger (2003) Katie Esbrook (2003) Jennifer Hill (2001, 2002, 2003) Liz Kapp (2002, 2003) Allie Kupec (2003) Melissa Markowski (2002, 2003) Kaitlin McPeak (2003) Ashley Bayer (2002) Jamie Meyer (2002) Sarah Rogers (2001, 2002) Annie Spicer (2002) Cheryl Stinson (2001, 2002) Emily Smith (2002) Holly Disser (2001) Ana Lang (2001) Christine Shubat (2001)

#### **ATLANTIC 10**

All-Atlantic 10 Academic ...... Meredith Braine (1998)
Jennifer Arbuckle (1995)

Lisa Pikalek (right) was named the GTE Academic All-American of the Year in 1992.

#### METRO

All-Metro Academic Team ...... Jennifer Arbuckle (1994)
Laura Hanner (1994)
Jenni McFadden (1992, 1993, 1994)
Lynelle Slade (1994)
Amanda Yelsh (1993, 1994)
Kelly Chambliss (1989, 1990, 1992)
Lisa Pikalek (1989, 1990, 1992)
Ginny Lessman (1982)

#### **VASID**

Academic All-State (1st) .....Lisa Pikalek (1992) Academic All-State .....................Jennifer Albrecht (2006)

#### GTE

GIE	
All-America of the YearLisa Pikalek (19	992)
Academic All-AmericaLisa Pikalek (1992, 19	991)
Julie Neely (19	987)
All-District III (1st)Lisa Pikalek (1991, 19	992)
Ginny Lessmann (19	982)
All-District III (2nd)Lisa Pikalek (19	990)
All-District IIIMeredith Braine (19	998)
Laura Hanner (19	996)
Julie Neely (19	987)

#### **ESPN THE MAGAZINE**

#### **VERIZON**

All-District III (2nd) ......Holly Disser (2001)



#### HALL OF FAME

#### GINNY LESSMAN-STONICK



Ginny Lessman-Stonick played at Tech from 1980-83. As a four-year starter, Stonick was regarded as one of the top setters in the east and helped lead Tech to a 119-70 record, including an AIAW regional appearance in 1980.

The star setter and co-captain of the 1983 squad was the only player from District III to garner first-team Academic All-America honors that season. With a 3.88 GPA in electrical engineering, Stonick was also selected to the Academic All-America team her junior year.

In 1994, Stonick's first year of being eligible for induction into the Tech Sports Hall of Fame, she was elected, becoming the youngest member of the Hall. She was also only the second woman selected.

#### **LISA PIKALEK**



Lisa Pikalek played at Tech from 1989-92. In four years, the standout helped the Hokies to a 94-56 record, while maintaining over a 3.9 GPA in her dual major of psychology and sociology.

By the time she graduated, she was a three-time Academic All-American and four-time All-Metro conference selection, a first in Metro Conference history. She was also named the GTE Academic All-American of the Year in 1992.

Pikalek, who still holds three career records and two single-season top spots at Tech, became one of two Tech female student-athletes to have their jerseys retired in 1993.

Pikalek was a 2004 inductee into the Tech Sports Hall of Fame.

## **Media Information**

Virginia Tech volleyball home matches are held in Cassell Coliseum and are free of charge. No credentials are needed for entrance. Media interested in attending these matches are encouraged to notify the Virginia Tech Athletics Communications Office for further information.

#### **INTERVIEWS**

Please schedule all interviews through the Virginia Tech Athletics Communications Office at (540)231-6726.

For interviews with head volleyball coach Chris Riley or any of the Hokies, please contact Marla Glasser at the Virginia Tech Athletics Communications Office at (540) 231-1494.

Coach Riley is usually available for interviews during the week. Interviews with players will be available according to class and practice schedules.

At no time will an athlete's telephone number be released, and members of the media are asked not to contact athletes at home, on their cell phones or via E-mail.

#### **POST-GAME**

Coach Riley and players will be available for interviews after home contests on the court. Please make all requests with Marla Glasser on press row.

#### **MATCH RESULTS**

Box scores will be available immediately following the conclusion of the game, and will also be faxed to the opposing team's athletics communications office. Media can access the statistics either in the athletics communications office or via the Internet. Log onto www. hokiesports.com for complete results, stats, bios and stories.

#### **LIVE STATS AND BROADCASTS**

Fans and media can keep up with the Hokies via the Internet with live stats. At all home games, and selected away contests, play-by-play, as well as up-to-date box scores and stats, are available by clicking on the live stats link on Tech's athletic homepage, www.hokiesports.com.

#### **DIRECTIONS TO BLACKSBURG**

From the north or east, take Interstate 81 south to exit 118B, following US 460 west to Blacksburg.

From the south, take Interstate 81 north to exit 118B, following US 460 west to Blacksburg.

From West Virginia, take Interstate 77 south (West Virginia Turnpike) to exit 9. Exit and turn left onto 460 east. Follow 460 east to Blacksburg.

Once in Blacksburg, use the 460 bypass around the downtown area. Follow 460 to the traffic light at Southgate Drive (Va. 314).

Turn into campus, and proceed one-half mile on Southgate Drive. Turn left onto Spring Road at the traffic light, just before the football stadium. Cassell Coliseum is on the right.

#### **HOKIE STONE STORY**

Most of the buildings on the beautiful Tech campus are constructed using Hokie Stone. This natural rock is a 475-million-year-old dolomite limestone, some of which is mined from a quarry located not far from campus. In constructing the buildings at Tech, a stonemason shapes individual stones, arranges them and cements them together with mortar to create walls of great strength and durability.



#### ATHLETICS COMMUNICATIONS

**Virginia Tech Athletics Communications Office** 460 Jamerson Athletic Center Blacksburg, VA 24061 Office Phone: (540) 231-6726 Office Fax: (540) 231-6984

**Volleyball Contact** Marla Glasser Phone: (540) 231-1494 Cell: (610) 291-6657 Email: marla@vt.edu



## Opponents' Directory

School	Location	Nickname	Conf.	Head Coach	'09 Record (conf.)	Volleyball SID	SID Phone	Email	Website
Boston College	Chestnut Hill, Mass.	Eagles	ACC	Chris Campbell	12-19 (2-19, 11th)	Joshua Lentine	(617) 552-1188	lentinej@bc.edu	www.bceagles.com
Central Arkansas	Conway, Ark.	Sugar Bears	Southland	Steven McRoberts	27-3 (16-0, 1st)	Cody Usher	(501) 450-5695	cusher@uca.edu	www.ucasports.com
Chattanooga	Chattanooga, Tenn.	Lady Mocs	SoCon	Lisa Rhodes	12-17 (4-8, 4th Div)	Nate Blythe	(423) 425-2116	Nate-Blythe@utc.edu	www.gomocs.com
Clemson	Clemson, S.C.	Tigers	ACC	Jolene Jordan Hoover	23-10 (13-7, 4th)	Jeff Kallin	(864) 656-1920	jkallin@clemson.edu	www.clemsontigers.com
Coastal Carolina	Conway, S.C.	Chanticleers	Big South	Kristen Bauer	20-14 (10-6, 4th)	Teresa Garbee	(843) 349-2848	tgarbee@coastal.edu	www.goccusports.com
Duke	Durham, N.C.	Blue Devils	ACC	Jolene Nagel	27-6 (17-3, 2nd)	Chris Cook	(919) 684-8708	ccook@duaa.duke.edu	www.goduke.com
Florida State	Tallahassee, Fla.	Seminoles	ACC	Chris Poole	31-3 (19-1, 1st)	Steve Stone	(850) 644-4836	sstone@fsu.edu	www.seminoles.com
Georgia Tech	Atlanta, Ga.	Yellow Jackets	ACC	Tonya Johnson	21-10 (15-5, 3rd)	Seth Gerard	(404) 894-5445	sgerard@athletics.gatech.edu	www.ramblinwreck.com
Jacksonville State	Jacksonville, Ala.	Gamecocks	OVC	Rick Nold	27-8 (17-1, 1st)	Josh Underwood	(256) 782-5279	underwood@jsu.edu	www.jsugamecocksports.com
Long Island	Brooklyn, N.Y.	Blackbirds	NEC	Kyle Robinson	21-14 (16-0, 1st)	Shawn Sweeney	(718) 488-1420	shawn.sweeney@liu.edu	www.liuathletics.com
Maryland	College Park, Md.	Terrapins	ACC	Tim Hormsmon	14-19 (6-14, 10th)	Sara Reichbaum	(301) 314-7063	sreichba@umd.edu	www.umterps.com
Miami	Coral Gables, Fla.	Hurricanes	ACC	Nicole Lantagne Welch	18-13 (11-9, t-5th)	Bryan Harvey	(305) 284-3249	bharvey@miami.edu	www.hurricanesports.com
Missouri	Columbia, Mo.	Tigers	Big 12	Wayne Kreklow	18-14 (9-11, 7th)	Shawn T. Davis	(573) 884-9486	stdrgd@mail.missouri.edu	www.mutigers.com
North Carolina	Chapel Hill, N.C.	Tar Heels	ACC	Joe Sagula	15-16 (11-9, t-5th)	Chris Gallo	(919) 962-1160	cgallo@uncaa.unc.edu	www.tarheelblue.com
NC State	Raleigh, N.C.	Wolfpack	ACC	Bryan Bunn	8-27 (1-19, 12th)	Brythe Blankenship	(919) 21-4475	brytheb14@gmail.com	www.gopack.com
Tennessee	Knoxville, Tenn.	Lady Volunteers	SEC	Rob Patrick	24-8 (16-4, t-2nd Div)	Cameron Harris	(865) 974-8876	CHarri48@utk.edu	www.utladyvols.com
Towson	Towson, Md.	Tigers	CAA	Bruce Atkinson	8-21 (1-13, 10th)	Megan O'Brien	(410) 704-4972	mobriend@towson.edu	www.towsontigers.com
Virginia	Charlottesville, Va.	Cavaliers	ACC	Lee Maes	12-19 (7-13, 9th)	Amanda McClure	(434) 982-5977	amanda@virginia.edu	www.virginiasports.com
Wake Forest	Winston-Salem, N.C.	Demon Deacons	ACC	Heather Kahl Holmes	11-20 (9-11, t-7th)	Steven Wright	(336) 758-4120	wrights@wfu.edu	www.wakeforestsports.com
Western Kentucky	Bowling Green, Ky.	Lady Toppers	Sun Belt	Travis Hudson	25-9 (13-4, 3rd Div)	Melissa Anderson	(270) 745-3756	melissa.anderson@wku.edu	www.wkusports.com
Xavier	Cincinatti, Ohio	Musketeers	A-10	Mike Johnson	20-12 (11-4, 3rd)	Jenna Willhoit	(513) 745-3691	willhoitj@xavier.edu	www.goxavier.com

