


Three consecutive NCAA appearances, a first-class university with a picturesque campus, and improvements to terrific athletic facilities put Virginia Tech in a great position to rise to the next level on the national softball scene







Virginia Tech's official tribute ribbon logo remembering the victims of the April 16, 2007 tragedy appears on athletes' uniforms as an inspiration and celebration of the victims' lives and the unforgettable mark they left on the Virginia Tech community, the nation and the world.

The logo, a student-inspired design, consists of the well-known maroon VT athletic logo that symbolizes the innovative and dynamic nature of Virginia Tech, over an orange ribbon that is a recognition of the lives lost on April 16 and is a symbol of the prevailing Hokie spirit.

## Virginia Tech Quick Facts

<b>Location:</b> Virginia Tech is located in Blacksburg (pop. 39,000) in scenic southwest Virginia. The campus lies on a plain between the Blue Ridge and Allegheny Mountains, 2,100 feet above sea level.
<b>History:</b> Founded in 1872 as the land-grant university of the state
Enrollment: 28,000
Colors: Chicago maroon & burnt orange
Nickname: Hokies
Conference: Atlantic Coast (ACC)
President: Charles W. Steger
Director of Athletics: Jim Weaver
Senior Woman Administrator: Sharon McCloskey
Head Softball Coach: Scot Thomas (East Tennessee State, '91) Record at Tech: 434-288 (13th year) Career Record: same Assistant Coach: Al Brauns (Penn State, '73)
Year at Tech: 10th
Assistant Coach: Tiffany McVay (East Tennessee State, '04) Year at Tech: Second
Volunteer Assistant Coach: Alan Bayse (Radford, '79)
Year at Tech: Second
Softball Office: (540) 231-3671
<ul> <li>Home Field: Tech Softball Park (1,082)</li> <li>Dimensions: Lines 200'; center 220'</li> <li>Press Box Phone: (540) 231-6061</li> <li>2007 Record: 49-16</li> <li>2007 ACC Record: 15-5</li> </ul>
2007 ACC Finish: 1st regular season/1st tournament
2007 Postseason: 1-2 at Columbus Regional
Final Rankings: 14th USA Softball/ESPN; 17th NFCA/USA Today
Starting Position Players Returning/Lost: 8/0
Pitchers Returning/Lost: 2/2
Newcomers: 6
Letterwinners Returning/Lost: 12/3
In 2008, Virginia Tech softball will have three new sets of uniforms as part of a a multi-year contract the athletic
department has with Nike for team apparel and equipment.

## **Table of Contents**

QUICK Facts	
Media Guide Credits	1
Hokie Softball Excitement	2-3
Media Information	4
What's a Hokie?	4
2008 Rosters	
Pronunciation Guide	5
2008 Outlook	6-7
Head Coach Scot Thomas	8
Assistant Coaches	9
Player Profiles	10-28
hokiesports.com	22
Computer Services Department	24
Travel Accommodations	
The Atlantic Coast Conference	29
2007 Season in Review	
2007 Statistics & Results	
All-Time Individual and Team Records	
Individual Game Records	
Team Game Records	
Single-Season Individual Records	34-35
No-Hitters and Perfect Games	
Career Individual Records	
Year-by-Year Results	
Records vs. All Teams Played	
Series Results	41-45
Longest Winning and Losing Streaks; Game Superlatives	
All-Time Letterwinners	45
All-Time Award Winners	
All-America and All-Region Honorees	
Louisville Slugger	
Facilities	
Support Staff	
Administration	50
Athletic Training	
Student-Athlete Academic Support Services	51
Athletic Office of Student Life	51
Athletic Performance	


The 2008 Virginia Tech softball media guide is a publication of the Virginia Tech Athletics Communications Office, written to assist the working media and designed to aid all media members in their coverage of Virginia Tech softball.

The 2008 softball media guide was written and designed by Associate Director of Athletics Communications Bryan Johnston. Additional writing done by Kelsey Hoffman; Cover design and photographs were contributed by David Knachel of the Athletics Communications office. This book was printed by Southern Printing Company, of Blacksburg, Va. A special thanks to the Tech softball staff for its assistance.

Virginia Tech does not discriminate against employees, students, or applicants on the basis of race, color, sex, sexual orientation, disability, age, veteran status, national origin, religion, or political affiliation. Anyone having questions concerning discrimination should contact the Equal Opportunity and Affirmative Action Office at (540) 231-7500.



The Virginia Tech softball program has





2008 VIRGINIA TECH SOFTBALL

In front of nearly 70,000 fans in Lane Stadium this fall, the Virginia Tech softball team was honored for winning the 2007 ACC championhip.

Angela Tincher was honored at a Tech basketball game for helping the USA Softball squad win the gold medal at the World University Games in Taiwan during the summer of 2006. Virginia Tech provides excellent resources and support to enable student-athletes to excel both on the field and off.





2005, 2006 & 2007 NCAA Regional Participant

## MEDIA INFORMATION

#### **GAME CREDENTIALS**

Home games are held at Tech Softball Park and are free of charge. No credentials are needed for entrance. Media interested in attending the games are asked to call the Athletics Communications Office in advance.

#### **COACH/PLAYER INTERVIEWS**

#### PLEASE SCHEDULE ALL INTERVIEWS THROUGH THE VIRGINIA TECH ATHLETICS COMMUNICATIONS OFFICE AT (540) 231-3387.

For interviews with head softball coach Scot Thomas or any of the Hokie softball players, please contact **Bryan Johnston** at the Virginia Tech Athletics Communications Office — **(540) 231-3387.** 

Coach Thomas is usually available for interviews between 9 a.m.-1 p.m., Monday-Thursday. Interviews with players will be available according to class and practice schedules. At no time will an athlete's telephone number be released and media are asked not to contact athletes at home, on their cell phones or via e-mail.

#### **POST-GAME INTERVIEWS**

Coach Thomas and players will be available after the second game of the doubleheader, following a short cool-down period. Please make all requests for interviews with Associate Athletics Communications Director **Bryan Johnston** in the press box.

#### **GAME RESULTS**

Box scores will be available immediately following the conclusion of the game, and will also be faxed to the opposing team's sports information office. A story, complete with box score, will be sent to the Richmond Associated Press, as well as to selected covering newspapers.

Team and individual statistics will be updated and available following each game. Results, a game story and statistics, as well as information on Tech's entire athletic program, can also be obtained via the Internet on Tech's homepage: *www.hokiesports.com* 

#### LIVE STATS AND BROADCASTS

Fans and media can keep up with the Hokies via the Internet with live stats. At all home games, and selected away games, play-by-play, as well as up-to-date box scores and stats, are available by clicking on the live stats link on Tech's homepage. Once again this year, audio broadcasts can be found on hokietv.com. Jerry Massey will call the games, providing fans another option to keep up with the Hokies.



Internet Radio

Fans will also be able to watch select home and away games thanks to a new broadband network called ACC

Select. Hokie fans can visit vt.accselect.com to sign up or view a schedule of events. Fans can watch events live or on-demand on a per-event basis (\$4.99 per event) or with an all-event pass which will allow unlimited access to Virginia Tech games and will also allow Hokie fans to check out the competition throughout the ACC. The all-event pass runs \$9.99 per month.

## WHAT IS A HOKIE?

That's the most often-asked question regarding Virginia Tech. The answer leads all the way back to 1896

A HOKIE? when Virginia Agricultural and Mechanical College changed its name to Virginia Polytechnic Institute.

With the change came the necessity for writing a new cheer and a contest for such a purpose was held by the student body.

Senior 0.M. Stull won first prize for his "Hokie" yell which still is used today. Later, when asked if "Hokie" had any meaning to it, Stull explained the word was solely the product of his imagination and was only used as an attentiongetter for his yell.

It soon became a nickname for all Tech teams and for those loyal to Tech athletics.

## **ATHLETICS COMMUNICATIONS**

**Bryan Johnston** 

Associate Director



Bryan Johnston is in his ninth year with both the Virginia Tech Athletics Department and the Hokie softball team. He became a full-time employee at Virginia Tech after serving as an intern in the sports information office during the 1999-2000 school year.

As the athletics communications director for softball, Johnston oversees the press box at home games, serving as the official statistician. On the road, he keeps the Web site and team stats updated. He has served as both the official scorer and announcer at several NCAA Softball Championships, games involving the U.S. Olympic Softball team, and served as the SID for the gold-medal winning USA Junior National Team, traveling with them to the Netherlands last summer.

A native of Chesapeake, Va., Johnston is a 1999 graduate of the University of South Carolina with a degree in sport administration.

#### Virginia Tech Athletics Communications Office

460 Jamerson Athletic Center Blacksburg, VA 24061 Office Phone: (540) 231-3387; Home Phone: (540) 392-1994 E-Mail Address: blj@vt.edu

#### SOFTBALL HOTLINE

Shortly after each game, fans and media can call the Virginia Tech Softball Hotline and listen to a recording recapping the action. To access the hotline, call (540) 232-3719 and press "3" during the introduction.

#### DIRECTIONS TO BLACKSBURG

From the north or east, take Interstate 81 south to exit 118B, following US 460 west to Blacksburg.

From the south, take Interstate 81 north to exit 118B, following US 460 west to Blacksburg.

**From West Virginia**, take Interstate 77 south (West Virginia Turnpike) to exit 9. Exit and turn left onto 460 east. Follow 460 east to Blacksburg.

**Once in Blacksburg**, use the 460 bypass around the downtown area. Follow 460 to the signal at Southgate Drive (Va. 314). Turn into campus, and proceed one-half mile on Southgate Drive. Turn left onto Spring Road at the signal, just before the football stadium. Tech Softball Park will then be on the left, across the street from Lane Stadium.

## LOCAL MEDIA OUTLETS

	Phone	Fax
Associated Press	804-643-6646	804-643-6223
Collegiate Times	540-231-9865	540-231-5057
Roanoke Times	540-981-3221	540-981-3392
WDBJ-7 (Roanoke, CBS)	540-985-3623	540-343-7269
WSLS-10 (Roanoke, NBC)	540-981-9126	540-343-2059



## 2008 HOKIE ROSTER

No.	Name	Pos.	Ht.	Class	B-T	Exp.	Hometown	High School/Other
1	Angela Tincher	Р	5-7	Sr.	R-R	3L	Eagle Rock, Va.	James River
2	Erin Ota	2B	5-2	Jr.	L-R	2L	Irvine, Calif.	Northwood
3	Charisse Mariconda	3B	5-2	Jr.	R-R	2L	Hollywood, Fla.	St. Thomas Aquinas
4	Whitney Davis	OF	5-4	So.	L-L	1L	Tazewell, Va.	Tazewell
6	Dori Nunley	3B	5-6	r-So.	R-R	2Y	Wexford, Pa.	North Allegheny
7	Kim Jalm	1B/P	5-9	JrTR	R-R	JC	West Palm Beach, Fla.	Jupiter/Indian River C.C.
8	Jessica Everhart	OF	5-7	Jr.	R-R	2L	Purcellville, Va.	Loudoun Valley
9	Kelsey Hoffman	С	5-6	Sr.	R-R	3L	Tequesta, Fla.	W.T. Dwyer
10	Jess Hodge	SS	5-11	Fr.	R-R	HS	Vancouver, B.C., Canada	Point Grey Secondary
11	Amber Walker	С	5-9	SoTR	R-R	TR	Galax, Va.	Galax/Roanoke College
12	Caroline Stolle	OF	5-5	Sr.	R-R	3L	Chester, Va.	L.C. Bird
13	Elly Gosby	Р	5-7	r-SrTR	L-L	JC	Sydney, Australia	Concord/Indian River C.C.
14	Beth Walker	3B/1B	5-7	Jr.	R-R	2L	Galax, Va.	Galax
15	Jenna Rhodes	OF	5-6	Jr.	L-R	2L	Broadway, Va.	Broadway
16	Kenzie Roark	Р	5-8	Fr.	R-R	HS	Old Hickory, Tenn.	Mt. Juliet
17	Heather Lowry	Р	5-5	So.	R-R	1L	Riverdale, Ga.	Jonesboro
18	Misty Hall	C/SS	5-11	SoTR	R-R	JC	Dayton, Va.	Turner Ashby/Louisburg College
20	Anna Zitt	SS/2B/OF	5-10	So.	R-R	1L	Virginia Beach, Va.	Kellam
23	Stephanie Savre	1B	5-7	Sr.	L-L	3L	Simi Valley, Calif.	Westlake
24	Morgan Harris	С	5-6	r-So.	R-R	2Y	Lovingston, Va.	Nelson County
		/					a second s	

Head Coach: Scot Thomas (East Tennessee St., 1991, 13th Season) Overall Record: 434-288 (13th season) Virginia Tech Record: same Assistant Coach: Al Brauns (Penn State, 1973, 10th Season) Assistant Coach: Tiffany McVay (East Tennessee St., 2004, Second Season) Volunteer Assistant: Alan Bayse (Radford, 1979, Second Season)

**ROSTER BREAKDOWN** 

## **Hokies by States**

Trainer: Katie Baer Manager: Kevin Price

Virginia	
Florida	
California	
Georgia	
Pennsylvania	
Tennessee	
Canada	
Australia	

## Hokies by Class

Seniors	5
Juniors	6
Sophomores	7
Freshmen	2

## **Pronunciation Guide**

Brauns	Brawns
Charisse Mariconda	. shuh-REECE mare-uh-CON-duh
Dori Nunley	DOOR-ee
Kenzie Roark	ROH-ark
Savre	SAVE-ree
Caroline Stolle CARE	-oh-line; last rhymes with holly



All four members of the 2007 NFCA Northeast Region Coaching Staff of the Year return for the Hokies this year — from left, head coach Scot Thomas, assistant coach Al Brauns, assistant coach Tiffany McVay and volunteer assistant Alan Bayse.

## ALPHABETICAL ROSTER

Name	No.
Whitney Davis	4
Jessica Everhart	8
Elly Gosby	13
Misty Hall	18
Morgan Harris	24
Jess Hodge	10
Kelsey Hoffman	9
Kim Jalm	7
Heather Lowry	17
Charisse Mariconda	3

Name	No.
Dori Nunley	6
Erin Ota	2
Kenzie Roark	16
Jenna Rhodes	15
Stephanie Savre	23
Caroline Stolle	12
Angela Tincher	1
Amber Walker	11
Beth Walker	14
Anna Zitt	20



## INFIELD

Charisse Maricor

Dori Nunley

Beth Walker

Anna Zitt

23 Stephanie Savre

RETURNERS

No. Name

2

3

6

14

20

Erin Ota

#### HEADLINES

• Four starters from last year's infield return, but the positions have been switched up a bit.

• Stephanie Savre returns at first base. She swings a powerful bat from the left side, hitting 22 career home runs. Beth Walker will also be used here, but could also be used at third base. She, too, has a powerful bat and whoever is hitting the best will likely get the nod that day. Transfer Kim Jalm showed some promise in the fall and could also be used here.

• **Erin Ota** won the starting spot at second base early as a freshman and has held it down since. Ota is a speedy lefty who can power slap to the gaps and is a good contact hitter.

• The shortstop position could see several starters

throughout the year depending on the lineup. Transfer **Misty Hall** will be used here when she's not catching. She has an extremely strong arm and is expected to be dangerous at the plate. Freshman **Jess Hodge** is a natural fielder who makes plays look effortless, but must continue to improve at the plate. Sophomore **Anna Zitt** saw a lot of action as the starter last year. She is a versatile player who could also play second base and may be used some in the outfield as well.

• **Charisse Mariconda** makes the move back to her natural position of third base after rotating between shortstop and third last year. She's a competitive player who leaves it all out on the field. Along with Walker, **Dori Nunley** is a solid fielder who could also be an option at third base.

#### COACH BRAUNS ON THE INFIELDERS

"We're very fortunate to have our core group of starters back this year and we'll base our infield around them. A big key is getting Charisse Mariconda back to her natural position at third base. She took one for the team last year in playing some shortstop, but having Jess Hodge, Misty Hall and Anna Zitt at shortstop will put her back at third and Dori Nunley gives us another option at third. Erin Ota is a gamer at second base and she always gives top effort. It'll be a battle at first base between Stephanie Savre and Beth Walker, so that'll be exciting."

	ClExp.	Pos.	Notes
	Jr2L	2B	65 GS, .271 BA, 55 H, 8 2B, 9 SB
nda	Jr2L	3B	65 GS, .253 BA, 14 2B, 4 HR, 31 RBI
	r-So1Y	3B	12 GP, 3 H, 1 HR, 1 2B, 4 RBI
	Jr2L	1B/3B	37 GP, 23 GS, 7 H, 1 HR, 5 RBI
	So1L	SS/2B	40 GP, 31 GS, 11 H, 4 2B, 1 HR, 9 RBI
j	Sr3L	1B	65 GS, .294 BA, 5 2B, 8 HR, 26 RBI
	ClExp.	Pos.	Notes

## NEWCOMERS


So.-JC

Fr.-HS

SS/C

SS

110.	Name
18	Misty Hall
10	Jess Hodge
7	Kim Jalm



First-team all-region at LC, .496 BA

Played for Canadian Junior National Team

#### HEADLINES

- The outfield will return all three starters.
- **Caroline Stolle** started all 65 games last year in left field and should anchor this spot once again. Last year, she led the team in batting average, home runs and RBI.
- Jessica Everhart will hold down the centerfield spot once again after earning all-state honors last year. She has started every game in centerfield over the past two years. Speedy Jenna Rhodes will battle for playing time as the designated player, but could also be used in centerfield.

• In right field, sophomore **Whitney Davis** returns after starting 44 games there last year as an invited walk-on. She has the strongest arm of all the outfielders, and is coming on at the plate.

• Anna Zitt, an outfielder in high school who played shortstop last year for the Hokies, will likely be used as a defensive replacement late in games.

#### **COACH BAYSE ON THE OUTFIELDERS**

"Defensively, the outfield will probably be one of the best in the ACC. All three starters return to their position. This year there will be good depth provided by defensive specialist Anna Zitt, Jenna Rhodes and possibly some help from Heather Lowry when she isn't pitching. All of the outfielders are capable of being starters, we just need to see who will step up to the plate. Jenna was one of the leading hitters in the fall and she may just take her sister's place as the designated player at the top of the lineup."

## OUTFIELD

RETU	RNERS			
No.	Name	ClExp.	Pos.	Notes
4	Whitney Davis	So1L	RF	53 GP, 44 GS, 27 H, 6 2B, 11 RBI
8	Jessica Everhart	Jr2L	CF	Second-team all-state, 52 H, 4 HR
12	Caroline Stolle	Sr3L	LF	All-ACC, All-region, .326 BA, 10 HR
15	Jenna Rhodes	Jr2L	CF/DP	42 GP, 16 R, 11 SB
NEW	COMERS			
No.	Name	ClExp.	Pos.	Notes
20	Anna Zitt	So1L	OF/IF	Starter as SS in '07 who can also play $OF$





## **PITCHERS**

### RETURNERS

No.	Name	
1	Angela Tincher	
17	Heather Lowry	

Cl.-Exp.

Sr.-3L

So.-1L

Cl.-Exp.

Fr.-HS

r-Sr.-JC


Jr.- JC

Pos.	Notes
RHP	First-team All-American, 38-7, 0.56 ERA
RHP	96.1 IP. 9-7. 2.47 FRA. 69 K

### **NEWCOMERS**

- No. Name 16 Kenzie Roark 13 Elly Gosby
  - 7 Kim Jalm

Pos.	Notes
RHP	First-team TSWA all-state as a senior
LHP	2006 NJCAA third-team All-American
RHP	2006 first-team All-Southern Conference



#### HEADLINES

• Two veterans and three newcomers will handle the pitching duties this year.

- Senior All-American Angela Tincher returns and is the ace of the staff. She made it through the 2007 season with no major injuries and her numbers showed. She led the nation in ERA and was second in strikeouts.
- Finding a reliable No. 2 pitcher behind Tincher is paramount.

• Elly Gosby transfers in from the University of South Carolina and is expected to help out both in the circle and at the plate. Two years ago, she went 14-0 at Indian River Community College, earning All-America honors.

• Sophomore Heather Lowry is a hard thrower who continues to develop. She was very good in spots last year, but needs to finish games and show a little more consistency.

• Kenzie Roark is a raw talent who performed well in the fall. Her contribution level this year will be determined by how quickly she can continue to adjust to the college game. Kim Jalm could also contribute to the rotation.

### COACH McVAY ON THE PITCHERS

"I like the makeup of this group. They all work hard and expect to do great things this year. Obviously, Angela leads the staff and we know what she can do. Our success this year will be determined by the other four on the staff. All of them are talented and we need them to come along and be able to give us guality outings each time they take the field."

## CATCHERS

#### RETURNERS

No.	Name
9	Kelsey Hoffman
24	Morgan Harris

#### NEWCOMERS

No. Name Cl.-Exp. Misty Hall So.-JC 18 11 Amber Walker So.-1Y

#### Pos. Notes

45 GS, .277 BA, 31 H, 15 RBI Redshirted last year

#### Pos.

٢

С

С

Cl.-Exp.

r-So.-2Y

Sr.-3L

Notes 8 HR, 42 RBI, 16 2B at Louisburg C/SS .309 BA at RC, 4 HR, 22 RBI



#### **HEADLINES**

• Senior Kelsey Hoffman brings the most experience to the position. She's a strong defensive catcher who calls a great game. Last year, she started 45 games and hit .277. She will be the main backstop behind the plate, especially when Tincher is pitching, and will also provide senior leadership. • Misty Hall could play several positions, including behind the plate. She will likely see action at shortstop when not catching and even played first base at JUCO. The transfer has a strong arm and batted .496 as a freshman a year ago at Louisburg College.

• Morgan Harris is a Virginia product who brings a good work ethic to the team. She will help with the pitching staff, serving as the bullpen catcher. She redshirted last year. Amber Walker, the sister of junior Beth, transfers in from Roanoke College and is expected to be a big help to the pitching corps.

#### **COACH THOMAS ON THE CATCHERS**

"With five pitchers, we're fortunate to have four catchers who can get the job done. Kelsey Hoffman is a great leader behind the plate. It's like having another coach on the field with her. She's become a clutch hitter and we're looking for great things out of her. Misty Hall is one of the best overall athletes we've ever had here, but she still needs to learn a little bit about calling games, but we're excited about what she brings to the team. Morgan Harris and Beth Walker also do a great job with our staff and I have confidence in putting all four of them into a game. It's not a situation most teams have, but we're fortunate to be in this spot."



# scot THOMAS

- POSITION: HEAD COACH
- SEASON: 13th
- ALMA MATER: EAST TENNESSEE STATE
- YEAR: 1991
- HOMETOWN: BLACKSBURG, VA.
- **RECORD:** 434-288
  - ★ 2007 Atlantic Coast Conference Coach of the Year ★
    ★ 2007 NFCA Northeast Region Coaching Staff of the Year ★
    ★ 1999 Atlantic 10 Coach of the Year ★
    ★ 1999, 2000, 2002 & 2005 VaSID State Coach of the Year ★

Now entering his 13th season, Scot Thomas has positioned Hokie softball as one of the most respected programs, not only in the state and region, but has put in on the national map as well. With nine winning seasons under his belt, including three straight NCAA Regional appearances, Thomas is looking to lead his veteran team to new heights.

Last year, he saw his team post 49 wins, including the ACC's regular season and conference tournament championships. Those titles were the first in the program's history and helped him earn ACC Coach of the Year honors. He also picked up his 400th career win, a 3-0 victory over Stetson, and saw his team finish ranked 14th in the country, a program high. Additionally, Thomas — along with his three assistants — were named the Northeast Region Coaching Staff of the Year by the NFCA.

In 2006, the Hokies won 39 games and were a No. 2 seed at the Knoxville Regional, despite starting seven sophomores or freshmen down the stretch. He helped coach Tech's first softball All-American, as well as five all-region, four all-conference and seven all-state selections.

In 2005, Tech picked up 44 wins and was selected to the NCAA Tournament, a first in the program's history. After finishing seventh in the conference, the Hokies made a dramatic run to the championship game to secure the bid. Three players earned all-region honors and over two dozen school records were broken by either the team or individuals.

In 2004, he led Tech to its sixth winning season while picking up his 300th win. Three players earned All-BIG EAST honors while two took home all-region accolades as Tech posted a 36-23 record.

Thomas became Tech's first head softball coach when he was hired on

THO	MAS' CA	RE	ER MILE	STONES
Wins	Date	0p	ponent	Score
1	3/15/96	UN	1ES	9-1 (5)
50	3/11/98	Ya	le	8-0 (5)
100	4/2/99	Sa	int Peter's	7-1
200	4/29/01	St	. John's	2-1
300	4/27/04	Viı	rginia	6-3 (8)
400	3/4/07	St	etson	3-0
Year	0vera	all	Conferen	ice
1996	16-32	2	6-10 (Atl	antic 10)
1997	24-32	2	8-8 (Atla	ntic 10)
1998	32-31	L	8-8 (Atla	ntic 10)
1999	54-16	5	14-2 (Atl	antic 10)
2000	41-22	2	12-4 (Atl	antic 10)
2001	36-23	3	12-8 (BIO	G EAST)
2002	42-18	3	12-8 (BIO	G EAST)
2003	21-29	)	6-12 (BIO	G EAST)
2004	36-23	3	9-11 (BIO	G EAST)
2005	44-25	5	4-13 (AC	C)
2006	39-21	L	12-8 (AC	C)
2007	49-16	5	15-5 (AC	C)
Overal	<b>l:</b> 434-288	(1	16-97) in 7	22 games

July 7, 1995. Since then, he has recorded 434 wins, averaged 36 wins per season and made the conference tournament championship game six times.

The Hokies finished a spectacular 1999 season ranked 25th in the nation with a 54-16 record. In just its fourth year as a varsity sport, the team placed second at the A-10 tournament, falling to Massachusetts for the second year in a row. For his team's play, Thomas was named the Atlantic 10 Coach of the Year. Tech's hopes for a regional at-large bid were denied, but it did receive the national attention it had been working for. An upset of No. 4 Michigan highlighted the season. Tech finished the year undefeated at home and 14-2

in Atlantic 10 play, losing only to UMass. The Hokies had the third-longest winning streak in the nation at 26, and at one point won 35 of 36 games.

In 2000, his first recruiting class left its mark on the program as the Hokies went 41-22 and finished second in the A-10 Tournament. Atlantic 10 Player of the Year and two-time GTE National First-Team Academic All-American Michelle Meadows led the team both on the field and off.

In 2002, Thomas led the Hokies to their third 40-win season and a runner-up finish at the BIG EAST Softball Championship.

While success on the field is important, Thomas also places a strong emphasis on success in the classroom. In 12 seasons, he has had four players earn Academic All-America honors. Michelle Johnson made the 1998 second-team squad while Meadows was a three-time selection, the last two being on the first team. Following the 2002 season, Ashlee Dobbe earned first-team honors and Angela Tincher is a two-time Academic All-American, to go along with two NFCA/Louisville Slugger All-America honors.

In the 1999-2000 season, the Hokies finished tied for ninth in the nation for team grade point average (3.28).

Respected by many, Thomas has been named the Virginia State Coach of the Year by the Virginia Sports Information Directors (VaSID) four times (1999, 2000, 2002 and 2005). He has had over 23 different players named to the all-state team 41 different times, including at least three on every team in nine of the last 10 seasons.

Thomas graduated from East Tennessee State University in 1991 with a bachelor's in physical education. He is on the Louisville Slugger advisory staff for the 13th straight year. He was also selected to be the head coach of a group of local collegiate all-stars who took on the U.S. Olympic Softball Team in Salem, Va., in the summer of 2004 and will do so again in the summer of 2008.

Thomas is also an active ballplayer in the fastpitch world, playing in the ASA Men's B Nationals in 2003 and the NSA World Series in 2004 and 2005.

A native of Blacksburg, Va., Thomas graduated from Blacksburg High where he was a member of the football and baseball teams. He is married to the former Carolyn Croy, a Tech graduate from Blacksburg.

The couple has a son, Andrew Scot, who is 10, and a daughter, Eliza Leigh, who turned 6 in November.



Scot Thomas with his wife, Carolyn, along with Eliza and Andrew.



## al BRAUNS

- POSITION: ASSISTANT COACH
- SEASON: 10TH
- ALMA MATER: PENN STATE
- YEAR: 1973
- HOMETOWN: UNIONTOWN, PA.

Al Brauns enters his 10th year as an assistant for the Hokies. His responsibilities include working primarily with the infielders, as well as helping with the outfielders and hitters. He also is in charge of field maintenance, travel, equipment and has a heavy hand in recruiting.

Brauns is a familiar face in Hokie sports, holding a position with the Virginia Tech athletics department for three years prior to joining the softball staff. Under his direction, numerous players have earned all-state, all-conference and all-region honors. Bronwyn Blair, a four-year starter in centerfield, was drafted by the Tampa Bay FireStix of the WPSL in 2001. In 2006, he coached Kelly Brown to her third All-Northeast Region squad and freshman Jessica Everhart to All-ACC and all-region honors.

That year, the outfield had a fielding percentage of .952, recording seven outfield assists and committing just six errors all year. Everhart led the way with four assists.

Last year, he showed his versatility by taking over the infielders and will have the luxury of returning all four starters this year, plus several others who have had significant playing time.

Brauns started playing fastpitch in the 1960s and finished his career playing with a men's major team from 1970-74. In the summer of 2003, he coached a men's fastpitch team to a 17th-place national tournament finish.



Brauns is originally from Uniontown, Pa., and graduated from Penn State in 1973 with a degree in criminology. Brauns and his wife, Michelle, have one child, Adam, who is 15 years old. He also has two other sons, Eric, 39, and Jason, 33. He has two grandchildren, Alaina and Allison.

- tiffany McVAY
- POSITION: ASSISTANT COACH
- SEASON: SECOND
- ALMA MATER: EAST TENNESSEE STATE
- YEAR: 2004
- HOMETOWN: SODDY DAISY, TENN.

Tiffany McVay is in her second season with the Virginia Tech softball program, serving as the Hokies' pitching coach. The effects she's had on the Hokie program are clearly evident as her staff had the thirdlowest ERA in the country at 1.28 while Angela Tincher earned



first-team All-America honors with a nation-low 0.56 ERA and 38 wins.

McVay played collegiately at East Tennessee State University, where she was a member of the Bucs' inaugural team. An all-conference player in 2003, she still holds the school's single-season records for lowest ERA, wins, saves, complete games and shutouts. She also holds the career records for innings pitched, strikeouts, shutouts and wins. She was equally talented at the plate, hitting 16 home runs and driving in 68 runs in her career. She was a three-time MVP of the ETSU squad, earning all-tournament honors at the 2003 SoCon Tournament. McVay, who played from 2001-2004, spent her two years prior to Tech as a professional pitching coach in Virginia, North Carolina and Tennessee.

McVay graduated from East Tennessee State in 2004 with a B.S., in dietetics and food management. She married Derek McVay, who is enrolled in the Virginia College of Osteopathic Medicine (VCOM), in 2002. The couple had their first child, Shepherd Jett, in December of 2007.

#### Alan Bayse • Volunteer Assistant



Alan Bayse is in his second year as a volunteer assistant coach for the Hokies.

The former head coach at Roanoke College went 289-100 in nine years at the helm, guiding the Maroons to six ODAC titles and to the NCAA Division III Tournament six times in seven years.

The five-time ODAC Coach of the Year is a 1979 graduate of Radford University. In 2000, Bayse and his

staff were named Speedline/NFCA Division III Coaching Staff of the Year. Bayse works primarily with the outfielders at Virginia Tech.



# elly GOSBY

## r-SENIOR-transfer

Pitcher Bats: L; Throws: L Sydney, Australia • Concord H.S. (Indian River C.C) Travel Ball: New South Wales U-23 Major: English

Is in her fifth year of college softball at her fourth school ... Will be the first softball player from Australia to suit up for the Hokies ... Is expected to be a big part of the team this year ... A lefty pitcher who also hits from the left side of the plate ... Her success in the circle will have a big role in the success of the team. **IRCC:** Played one season for Coach Dale Atkinson at Indian River Community College ... Named a 2006 NJCAA third-team All-American ... A 2006 First-Team All-Southern Conference selection ... Was also named to the FCCAA/NJCAA Atlantic District All-Tournament Team as well as the NJCAA All-Tournament after leading her team to a NJCAA national runner-up finish ... Went



14-0 with a 0.74 ERA that year ... Threw 85 innings, allowing nine earned runs and 52 hits while striking out 95 and walking just nine ... Also hit .392 with 62 hits, 28 RBI and four stolen bases.

Other: Played at Daytona Beach CC in 2004 and sat out the 2005 season ... After playing a year at IRCC, transferred to the University of South Carolina ... Spent the 2006-07 season at USC, but did not compete ... Was in a car wreck where she broke her right (nonpitching) wrist, but is fully recovered.

High School: A 2002 graduate of Concord High School ... School did not have softball ... Played for the New South Wales U-23 squad, winning a national championship in both 2002 and 2003.

Personal: Elizabeth Frances Gosby ... Born August 2, 1984, in Sydney, Australia ... Daughter of Les and Rick Gosby ... Is the youngest of four children ... Has two brothers, Brett and Lance, and a sister, Lana ... Majoring in English.



## Q&A with Blly

I'm Embarrassed to Admit I Watch: Passions Must Have on Road Trips: eye mask, blanket and iPod

Game Show I Want to Be a Contestant On: The Price Is Right

Best Restaurant in the New River Valley: Olive Garden

Worst Summer Job I've Had: cashier at a supermarket

Least Favorite Softball Drill: pitching speed drill Favorite Movie: The Shawshank Redemption Favorite Vacation: skiing in Silverstar, Canada

Hokies Who Wore #13

Jennie Kallio (1996-97) Lauren Koelemay (1998-2000) Callie Rhodes (2003-07)



Catcher Bats: R; Throws: R Tequesta, Fla. • W.T. Dwyer H.S. Travel Ball: South Florida Lady Raiders **Major:** Communication

A very good defensive catcher ... Will once again be the main starting catcher ... Calls a good game and receives pitches well ... Looking to provide senior leadership ... Calls the pitches on her own.

2007: Took over as the main catcher, starting 45 games behind the plate ... Had a breakout year at the plate, raising her average over 40 points to .277 for the season ... Had 31 hits, including three doubles ... Tallied 15 RBI and scored eight runs ... Drew 24 walks on the year, including a school-record seven consecutive over a three-game span ... Had nine sacrifice bunts and one sacrifice fly ... Had just two errors in 572 chances for a fielding percentage of .997 ... Had three game-winning hits and scored two game-winning runs ... Had a career-high four hits against North Carolina ... Had a pinch-hit RBI single to lift Tech to a 1-0 win over Radford ... Caught every pitch in Tech's run to the title at the ACC Championship and in the NCAA Regional Tournament

**2006:** Split time as the starting catcher ... Also saw action as the designated player ... Started 37 games, playing in 44 ... Batted .231 with five doubles, 12 RBI and seven runs scored ... Had 104 at bats ... Drew 13 walks and struck out just 11 times ... Laid down seven sacrifice bunts ... Had one sac fly ... Had just three errors in 371 chances ... Scored the game-winning run at Furman ... Got a 12th-inning rally going with a single up the middle against No. 19 Louisville in Tech's 1-0 win at NCAA Regionals.

2005: Saw action at three different spots - catcher, third base and first base - as well as the designated player ... Played in 60 games, starting 49 ... Batted .239 with 34 hits ... Had seven doubles, one home run and 20 RBI ... Had a big home run in the win over Troy ... Picked up three RBI against St. Bonaventure.

High School: Lettered four times at W.T. Dwyer High School for Coach John Lott ... Named second-team all-county for the 6A-5A-4A level by the Florida Sun Sentinel as a senior ... Helped lead Dwyer to a 1-0 win over Bartow, which was ranked No. 3 in the nation at the time and went on to win the State Class 4A title ... Was named honorable mention all-conference and secondteam all-area as a junior ... Was also awarded her

team's "Hardest Worker" award by the coaches ... Was honorable mention all-conference and was a top performer, as named by the Florida Sun Sentinel, as a freshman ... Was an active member of the Academy of Finance and Future Business Leaders of America ... Was also secretary of the National Honor Society at Dwyer while also participating in soccer and volleyball ... Was Editor-in-Chief of the school newspaper in the 2002-2003 school year and was a reporter for the Academy Update.

Personal: Kelsey Liane Hoffman ... Born February 2, 1986, in Palm Beach Gardens, FL ... Daughter of Charles and Dana Hoffman ... Has two sisters, Alana and Aynsley ... Worked on Virginia Tech's school yearbook: "The Bugle" last year ... Majoring in communication.





## Q&A with Kelsey

Nickname(s): Kels, Smelsey Favorite Movie: Top Gun Favorite Magazine: Rachael Ray Favorite Food: sweet potatoes Favorite Cartoon Character: Stewie Griffin Worst Summer Job I've Had: working with my dad for a high school internship ... let's just say root canals are not my thing! Biggest Pet Peeve: bad drivers Best Sports Movie: Remember the Titans Worst Movie Seen On the Bus: Cold Mountain

Least Favorite Softball Drill: blocking drills ... but I still have to do them

Show I Want to Be On: Dancing with the Stars Phrase I Overuse the Most: "Oh please" I'm As Good As Anyone At: COOKING !!! I'm Embarrassed to Admit I Watch: SpongeBob

### Career Highs

AB: 5 (two times) R: 2 vs. Campbell (4/10/07) H: 4 vs. North Carolina (4/14/07) **RBI:** 3 vs. St. Bonaventure (3/19/05) 2B: 1 (15 times) **HR:** 1 vs. Troy (3/5/05) BB: 4 vs. Georgia State (2/11/07) SB: 1 (two times) PO: 21 vs. North Carolina (4/14/07) A: 3 (three times)

#### Hokies Who Wore #9

Sarah Rowley (1996-98) Clarisa Crowell (1999-2002)

KELSE	KELSEY'S CAREER HITTING AND FIELDING STATISTICS																						
Year	Avg	GP-GS	AB	R	Н	2B	3B	HR	RBI	ТВ	SLG%	BB	HBP	S0	GDP	<b>0B%</b>	SF	SH	SB-ATT	PO	Α	Ε	FLD%
2005	.239	60-49	142	6	34	7	0	1	20	44	.310	15	2	17	3	.317	2	3	2-2	126	21	3	.980
2006	.231	44-37	104	7	24	5	0	0	12	29	.279	13	0	11	1	.314	1	7	0-0	345	23	3	.992
2007	.277	51-45	112	8	31	3	0	0	15	34	.304	24	1	19	3	.406	1	9	0-0	543	27	2	.997
TOTAL	.249	155-131	358	21	89	15	0	1	47	107	.299	52	3	47	7	.345	4	19	2-2	1014	71	8	.993



# stephanie SAVRE

## SENIOR

First Base Bats: L; Throws: L Simi Valley, Calif. • Westlake H.S. Travel Ball: California Cruisers/Southern Cal A's Major: Communication

A left-handed power hitter ... Has an accurate arm ... Needs to cut down on her errors in the field ... Possesses a good eye at the plate

... Did the little things last year on and off the field to be successful ... Looking to finish her career on a high note.

**2007:** One of five players to start all 65 games, all at first base ... Was third on the team with a .297 batting average ... Recorded 48 hits, including five doubles, a triple and eight home runs ... Drove in 26 runs and scored 31 runs ... Drew a team-high 35 walks, second-best in the ACC ... Was hit by four pitches ... Had four sacrifice bunts and one sacrifice fly ... Stole one base ... Committed a career-high eight errors in 267 chances ... Had six game-winning hits and scored four game-winning runs ... Named to the Tiger Invitational All-Tournament Team.

**2006:** Played in and started 42 games ... Led the team in RBI with 34, despite being

suspended for the final 13 games of the season ... Had five home runs, second on the team ... Batted .298 on the year with 36 hits ... Had seven doubles and drew 16 walks ... Had three sacrifice bunts and one sac fly ... Recorded seven game-winning hits, tied for the team high ... Hit a walk-off, two-run home run in the ninth inning against Radford ... Hit a three-run home run against NC State ... Was 10th in the ACC in walks per game in conference contests.

**2005:** Played in 62 games, starting 58 ... Had nine home runs, second on the team ... Batted .268, fourth-best on the team ... Had 45 hits, eight doubles and 39 RBI ... Scored 23 runs ... Drew 26 walks, second-most on the team ... Also drew four catcher's interferences ... Had a walk-off grand slam in Tech's 9-5 win over 18th-ranked Georgia Tech ... Had three games with four RBI and a season-high five RBI against Georgia Tech ... Cracked a home run at the NCAA

Regionals against Miami.

High School: Played four years for Coach Garv Fetman at Westlake High ... Named first-team All-Marmonte League, Division I as a junior ... Was named first-team All-Marmonte League, Division II and first-team All-Ventura County as a sophomore ... Also named second-team All-C.I.F., Division II and the Marmonte League Offensive Player of the Year that season, leading the league in triples with seven ... Was also named the league's offensive player of the year as a freshman ... Played for the California Cruisers — one of the best 18-and-under teams in the country — and helped the Cruisers win the Independence Day 18U Tournament in Boulder, CO in 2003 ... Played for the Southern Cal A's her final summer.

**Personal:** Stephanie Marie Savre ... Born January 28, 1986, in Panorama City, CA ... Daughter of Randy and Kathie Savre ... Has one sister, Danielle, who is an actress and has the lead role in MTV's "Kaya" ... Has also had recurring roles in "Summerland" and "Heroes" with several movie roles ... Majoring in communication.



## Q&A with Stephanie

#### Nickname: VTBARBIE

Favorite TV show: anything my sister is in, so right now it's Kaya on MTV

Favorite Food: double cheeseburger and french fries

#### Favorite Dessert: cheesecake

Favorite Store in the mall: BEBE

Favorite Holiday: Christmas

- Two Words To Describe Me On The Field: intense; cocky
- Two Words To Describe Me Off The Field: goofy; girly-girl
- Most Exciting Win: Georgia Tech in 2005 when I hit the walk-off grand slam to win the game Must Have On Road Trips: my binky (Lil Scraps)

### Career Highs

AB: 6 vs. Florida St. (5/12/05) R: 2 (11 times) H: 3 (two times) RBI: 5 (two times) 2B: 1 (20 times) 3B: 1 vs. Florida State (3/25/07) HR: 2 vs. Virginia (4/6/07) BB: 2 (10 times) PO: 11 (three times) A: 3 vs. Maryland (4/9/06)

## Hokies Who Wore #23

Christine Trunnell (1996-98) Jaime Love (1999-2000) Courtney Brinkman (2001-02) Stephanie Derry (2004)

STEPH	TEPHANIE'S CAREER HITTING AND FIELDING STATISTICS																						
Year	Avg	GP-GS	AB	R	Н	2B	3B	HR	RBI	ТВ	SLG%	BB	HBP	S0	GDP	<b>0B%</b>	SF	SH	SB-ATT	PO	Α	Ε	FLD%
2005	.274	62-58	164	23	45	8	0	9	39	80	.488	26	2	39	1	.378	1	3	0-0	360	27	7	.982
2006	.298	42-42	121	9	36	7	0	5	34	58	.479	16	2	17	1	.386	1	3	0-0	178	13	5	.974
2007	.294	65-65	163	31	48	5	1	8	26	79	.485	35	4	19	0	.429	1	4	1-1	247	12	8	.970
TOTAL	.288	169-165	448	63	129	20	1	22	99	217	.484	77	8	75	2	.399	3	10	1-1	785	52	20	.977



# caroline STOLLE

## SENIOR

## Outfield

Bats: R; Throws: R Chester, Va. • L.C. Bird H.S. Travel Ball: Richmond Storm Major: Psychology & Communication

# ★ 2007 NFCA All-Northeast Region First Team ★ ★ 2007 Second-Team All-ACC ★ ★ 2007 VaSID All-State First Team ★

A steady player in the outfield ... Has started 169 games in her first three seasons ... Underwent off-season surgery on both feet over in the summer of 2006 ... Must cut down on her strikeouts this year ... Expected to be a big bat in a veteran lineup this season.

2007: Had a breakout year at the plate, leading the Hokies in batting average, home runs and RBI ... A first-team selection to the NFCA All-Northeast Region squad ... Also named secondteam All-ACC and first-team all-state, as selected by VaSID ... One of five players to start all 65 games ... Batted .326 with 60 hits, including 13 doubles, a triple and a career-high 10 home runs ... Drove in 47 runs, but struck out a team-high 46 times ... Was 5-for-6 on stolen bases ... Had four outfield assists ... Led the team with 10 multiple-hit games and nine game-winning hits ... Was named to the Tiger Invitational All-Tournament Team, as well as the all-tournament team at the NFCA Leadoff Classic ... Named to the 2006-07 ACC Academic Softball Team ... Helped lead the Virginia Legends to an ASA 23 & Under National Championship in the summer.

**2006:** Started 42 games, playing in 48 ... Had 24 hits, including seven doubles ... Scored 16 runs and had 15 RBI ... Drew 13 walks ... Named to the 2005-06 ACC Academic Softball Team.

**2005:** Started 62 games, including 49 in left field ... Batted .249 with 43 hits, including eight home runs, nine doubles and 20 RBI ... Had seven stolen bases and 15 walks ... Had two home runs against Radford ... Hit a home run in the NCAA Regionals against Miami University.

**High School:** Lettered four times in softball for Coach Crystal Barker at Lloyd C. Bird High School ... Earned first-team all-state AAA honors as an infielder ... Was named the Dominion District and Central Region co-player of the year

... Was named all-Metro as both a senior and a junior by the *Richmond Times-Dispatch* ... Earned all-state honors her senior year in field hockey.

**Personal:** Caroline Brooke Stolle ... Born October 2, 1986, in Binghamton, NY ... Daughter of Robert and Robin Stolle ... Brother, Jared, graduated from Tech and was a member of the Corps of Cadets ... Double majoring in psychology and communication.



CAROL	CAROLINE'S CAREER HITTING AND FIELDING STATISTICS																						
Year	Avg	GP-GS	AB	R	Н	2B	3B	HR	RBI	TB	SLG%	BB	HBP	S0	GDP	<b>0B%</b>	SF	SH	SB-ATT	PO	Α	Ε	FLD%
2005	.249	64-62	173	28	43	9	0	8	20	76	.439	15	1	46	0	.312	0	5	7-8	38	17	5	.917
2006	.212	48-42	113	16	24	7	0	0	15	31	.274	13	0	16	0	.294	0	2	2-3	41	0	3	.932
2007	.326	65-65	184	29	60	13	1	10	47	105	.571	18	2	46	0	.388	2	1	5-6	60	4	4	.941
TOTAL	.270	177-169	470	73	127	29	1	18	82	212	.451	46	3	108	0	.338	2	8	14-17	139	21	12	.930



## Q&A with Caroline

Nickname (s): Carlos, Los, Lovely Favorite Movie: A Little Princess Favorite Magazine: People Favorite TV Show: Grey's Anatomy Favorite Food: sushi Favorite Childhood Toy: Polly Pockets Best Restaurant in the area: Poor Billy's Biggest Pet Peeve: slow drivers Best Sports Movie of All-Time: A League of Their Own Worst Movie We've Watched On the Bus: Cold Mountain!

Mountain: Reality Show I Want to Be On: The Hills Word or Phrase I Overuse the Most: "whatev" Must Have on Road Trips: iPod and Dramamine I'm Embarrassed to Admit I Watch: anything and everything on the Disney Channel

## Career Highs

AB: 6 vs. Florida St. (5/12/05) R: 3 vs. Jacksonville (3/8/05) H: 3 (five times) RBI: 5 vs. Campbell (4/10/07) 2B: 2 (three times) 3B: 1 vs. Western Michigan (3/11/07) HR: 2 (two times) BB: 3 vs. NC State (3/26/06) SB: 2 (two times) PO: 4 vs. Coastal Carolina (2/23/07) A: 3 (three times)

### Hokies Who Wore #12

Angie Jenkins (1996) Kara Krumhardt (1997-2000) Mindi Wylie (2001-04)



# angela TINCHER

## SENIOR

Pitcher

Throws: R Eagle Rock, Va. • James River H.S. Travel Ball: Scrappers/Virginia Shamrocks Major: Finance


★ Two-Time Louisville Slugger/NFCA NCAA All-American ★

- $\star$  Two-Time ESPN the Magazine Academic All-American  $\star$ 
  - ★ Two-Time USA Softball Player of the Year Finalist ★
- ★ Three-Time NFCA All-Northeast Region Selection ★
- ★ Two-Time ACC and VaSID State Pitcher of the Year ★

Has 1,470 strikeouts, sixth-best in NCAA history for a career ... Her 617 strikeout total in 2007 is the fourth-highest single-season total in NCAA history ... Led the nation in ERA her junior year ... Invited to USA Softball's National Team Training/Selection Camp in Summer, 2007 and the Olympic Team Tryout Camp in Fall, 2007 ... Needs to have one more big season in order for the Hokies to be successful this year ... Managed to stay healthy for a full year in 2007.

2007: A first-team All-American by Louisville Slugger/ NFCA ... Was one of 11 finalists for the USA Softball National Player of the Year ... An NFCA first-team All-Northeast Region selection ... Also named to the Virginia Sports Information Director's (VaSID) All-State first team ... The state's pitcher of the year, as voted on by the state's SIDs ... The ACC Pitcher of the Year for the second straight season ... First-team All-ACC ... MVP of the ACC Tournament after going 4-0 with a 0.00 ERA, 42 strikeouts and a tournament-record 25.1 consecutive scoreless innings ... Earned ESPN the Magazine first-team Academic All-America accolades, as well as Academic All-District III first-team honors ... Went 38-7 on the season with a 0.56 ERA and 617 strikeouts ... Led the nation in ERA, was second in strikeouts and strikeouts 7/ IP ... Was third in the nation in victories ... Her 38 wins and 617 strikeouts are both school and ACC records ... Pitched a school-record 311.2 innings, starting 43 contests ... Had three saves ... Had five no-hitters, including two perfect

games ... Recorded 37 double-digit strikeout performances and a school-record 23 shutouts ... Named USA Softball Co-National Player of the Week on March 27 and the NFCA National Player of the Week on March 28 ... Finished second in the nation in Ks/7 IP 13.9, trailing only Tennessee's Monica Abbott ... Threw a perfect game against Lehigh on Feb. 23, striking out 16 ... Threw an eight-inning perfect game against Florida State on March 24, striking out 18, the



# ANCELA'S CADEED DITCHING AND ETELDING STATISTIC



## **Q&A** with Angela

Nickname: Tinch Favorite place on campus: West End Favorite TV shows: 24, American Idol Game Day Ritual: candy with Coach B, BJ, Kev and Katie Baer on the bus Pets: Chatham and Belle Favorite Dessert: Cheesecake Factory cheesecake Favorite Cereal: Cinnamon Toast Crunch

Favorite Stores in the Mall: J Crew and Urban Outfitters

Best Restaurant in the Area: The Cellar Best Movie We've Watched On the Bus: Just Friends

Worst Movie We've Watched On the Bus: Step Up Least Favorite Softball Drill: Shagging for BP Reality Show I Want to Be a Contestant On: The Amazing Race with Katie Baer

## **Career** Highs

IP: 12.2 vs. Florida St. (5/12/05) (SCHOOL RECORD) SO: 26 vs. Nevada (3/3/06) (SCHOOL RECORD) R: 6 (twice) ER: 6 (twice) H: 9 by Maryland (3/26/05) WP: 4 vs ETSU (3/20/05) HBP: 4 vs. Virginia (5/11/06) BB: 7 vs. Virginia (3/18/06) **PO:** 2 (twice) A: 4 vs. Bethune-Cookman (3/12/05)

## Hokies Who Wore #1

Tincher is the first

ANGE	ANGELA'S CAREER FITCHING AND FIELDING STATISTICS																									
Year	ERA	W-L	Арр	GS	CG	SHO/CBO	SV	IP	Н	R	ER	BB	S0	2B	3B	HR	BF	B/Avg	WP	HBP	SFA	SHA	PO	Α	Ε	FLD%
2005	1.06	21-9	36	30	18	4/2	3	204.1	108	47	31	69	349	20	3	11	810	.152	22	11	2	17	4	43	1	.979
2006	1.01	26-9	45	33	28	10/0	3	256.1	89	51	37	100	504	10	0	15	996	.104	33	19	2	20	4	30	0	1.000
2007	0.56	38-7	49	43	41	23/0	3	311.2	107	34	25	70	617	12	4	9	1155	.103	16	33	3	9	4	23	1	.964
TOTAL	0.84	85-25	130	106	87	37/2	9	772.1	304	133	93	239	1470	42	7	35	2961	.117	71	63	7	46	12	96	2	.982

first extra-inning perfect game in school history ... Also no-hit Canisius, Ohio State and Fordham ... Recorded seven one-hitters ... Struck out 22 in a nine-inning win over Liberty ... Struck out 21 in 12 innings against No. 21 North Carolina ... Picked up nine victories over top-25 teams ... Was a three-time ACC Player of the Week ... Named to the 2006-07 ACC Academic Softball Team and to the VaSID Academic All-State Squad ... Helped lead the Virginia Legends to an ASA 23 & Under National Championship in the summer, earning all-tournament honors.

International, 2006: One of four pitchers on USA Softball's World University Softball Championship squad ... Helped the team to a gold medal at the Championships in Tainan City, Taiwan ... Went 1-0 with a 1.02 ERA and 16 strikeouts ... Made four appearances, pitching 13.2 innings, allowing two earned runs ... Picked up the win in relief against Japan in pool play.

2006: A second-team All-American by Louisville Slugger/NFCA, the first in Tech's softball history ... Was one of 10 finalists for the USA Softball National Player of the Year ... An NFCA first-team All-Northeast Region selection ... Also named to the Virginia Sports Information Director's (VaSID) All-State first team ... The state's pitcher of the year, as voted on by the state's SIDs ... The ACC Pitcher and Player of the Year, a conference first ... First-team All-ACC ... Earned ESPN the Magazine second-team Academic All-America accolades, as well as Academic All-District III first-team honors ... Went 26-9 on the season with a 1.01 ERA ... Pitched 256.1 innings, starting 33 contests ... Had a then school- and ACC-record 504 strikeouts ... Had three saves ... Had four no-hitters, 30 double-digit strikeout performances and 10 shutouts ... Named the NFCA/Louisville Slugger National Player of the Week on March 7 ... Finished second in the nation in Ks/7 IP 13.8, trailing only Texas' Cat Osterman ... Was a four-time ACC Player of the Week ... Named to the 2005-06 ACC Academic Softball Team and first-team VaSID Academic All-State.

**2005:** A NFCA second-team All-Northeast Region selection ... Also named to the Virginia

It started with a swinging strikeout by Melissa Wiggins in the first inning of the first game she pitched in as a freshman. The date was Feb. 2, 2005 in a game against Stetson in DeLand, Fla., a 5-1 Tech win in which she struck out 12.

The strikeout of Wiggins was the first in a long line of strikeouts for All-American Angela Tincher. Since then, she's tallied over 1,400 more to run her total to 1,470 and has broken nearly every record both at Tech and in the ACC. She broke the ACC's career strikeout record of 1,398, held by former Georgia Tech hurler Jessica Sallinger, at last year's ACC Tournament. Last year, she had 617 Ks, second in the nation behind Monica Abbott's 724. Tincher's total is the fourthmost in NCAA history for a single season.

### THE 600-K CLUB

Player, Team	Year	Cl.	S0
1. Monica Abbott, Tennessee	2007	Sr.	724
2. Courtney Blades, Southern Miss	2000	Sr.	663
3. Cat Osterman, Texas	2006	Sr.	630
4. Angela Tincher, Virginia Tech	2007	Jr.	617
5. Monica Abbott, Tennessee	2005	So.	603

## NCAA Division I Career Strikeout Leaders

Rank	Name	School	Total K's	Total Inn.	Years
1	Monica Abbott	Tennessee	2,440	1,448.0	2004-07
2	Cat Osterman	Texas	2,265	1,105.2	2002-06
3	Courtney Blades	Southern Miss/Nicholls	1,773	1,261.2	1997-2000
4	Alicia Hollowell	Arizona	1,768	1,122.0	2003-06
5	Michelle Granger	California	1,640	1,202.2	1989-93
6	Angela Tincher	Virginia Tech	1,470	772.1	2005-
7	Jessica Sallinger	Georgia Tech	1,398	1,008.2	2002-05
	-	-			


#### bold indicates active player

Sports Information Director's (VaSID) All-State team ... Earned all-tournament honors at the ACC Championship after setting four records ... Led the ACC with a 1.06 ERA ... Went 21-9 on the season with 349 strikeouts and three saves ... Finished first in the ACC and third in the nation in strikeouts per seven innings (12.0) ... Missed three weeks with a pair of stress fractures in her left fibula ... Returned for the ACC Tournament, where she went 4-1 ... Set a new championship record with 21 strikeouts against Florida State in the opening round, coming in 12.2 innings pitched ... Also set records for innings pitched (39.0), strikeouts in the tournament (62) and strikeouts in a seven-inning game (16 vs. Virginia) ... Had 16 double-digit strikeout performances ... Named to the 2004-05 ACC Academic Honor Roll.

**High School:** Lettered three times at James River High School for Coach John Shotwell, leading them to consecutive state titles ... Played

one season at Allegheny High before transferring to James River ... Had 47 career wins, over 900 strikeouts and 23 career no-hitters ... A twotime first-team all-state selection ... Went 22-2 her senior season, earning state co-pitcher of the year honors from the VHSCA ... Threw 154.2 innings as a senior, allowing just 22 hits and three earned runs (0.14 ERA) in earning another state title ... Was the Gatorade State Player of the Year as a junior after leading her team to a state title ... Was also the state player of the year, as voted on by the VHSCA ... Was selected to play for the Salem All-Stars, a local team that played the U.S. Olympic Softball Team in June of 2004 ... Threw one inning in that contest, striking out both Stacey Nuveman — on three pitches — and Tairia Mims Flowers.

**Personal:** Angela Susan Tincher ... Born December 16, 1985, in Low Moor, VA ... Daughter of Denny and Susan Tincher ... Has one sister, Abby ... Majoring in finance.



#### NCAA DIVISION I ALL-TIME CAREER STRIKEOUT RATIO (Minimum 8.5 Average, 400 Innings Pitched)

#### Rank Name

1

2

3 4

5 7 8

k	Name	School	Total K's	Total Inn.	Strikeout Ratio
1.	Cat Osterman	Texas	2,265	1,105.67	14.3
2.	Angela Tincher	Virginia Tech	1,470	772.33	13.3
3.	Monica Abbott	Tennessee	2,440	1,448.00	11.8
4.	Sarah Pauly	Texas A&M-Corpus Christi	1,370	830.00	11.6
5.	Danielle Lawrie	Washington	844	535.67	11.0
	Alicia Hollowell	Arizona	1,768	1,122.00	11.0
7.	Christa Williams	Texas	678	453.67	10.5
3.	Katie Burkhart	Arizona State	1,157	776.00	10.4
	DeeDee Weiman	UCLA	746	503.33	10.4
	bold indicates active playe	er			

2005, 2006 & 2007 NCAA Regional Participan



# jessica EVERHART

## JUNIOR

Outfield

Bats: R; Throws: R Purcellville, Va. • Loudoun Valley H.S. Travel Ball: Virginia Shamrocks Major: Sociology

## ★ 2007 VaSID All-State Second Team ★ ★ 2007 ACC All-Tournament Team ★

A smooth-fielding player who anchors the outfield ... Has had just two errors in two seasons as the starting centerfielder ... Goes back on the ball really well and makes catches look effortless ... Suffered a bit of a sophomore slump at the plate, but coaches have full confidence she will return to the form of her freshman year this season ... Needs to cut down on her strikeouts ... Will be a leader in a veteran outfield.

**2007:** One of five players to start all 65 games for the Hokies ... A second-team all-state selection in the outfield, as selected by VaSID ... Batted .274 on the season with 52 hits, including five doubles and four home runs ... Drove in 29 runs and scored 30 runs ... Drew 14 walks, but struck out 36 times, second-highest on the team ... Had three sacrifice hits and one sacrifice fly ... Committed just one error in 61 chances ... Had six game-winning hits and scored three game-winning runs ... Recorded 12 multiple-hit games and eight multiple-RBI games ... Had a grand slam against Tennessee Tech ... Named to the all-tournament team at the ACC Championship.



2006: Started all 60 games in centerfield ... An NFCA All-Northeast Region second-team selection ... Was also second-team All-ACC ... Named the state's rookie of the year by the state's SIDs ... Named first-team all-state by VaSID as an outfielder ... Led the team with a .343 batting average and tied for the team lead with six home runs ... Had 59 hits, including eight doubles and two triples ... Drew 21 walks and struck out 34 times ... Recorded 16 multi-hit games and six multi-RBI games ... Had 24 RBI ... Scored 27 runs, including six game-winners ... Had five game-winning hits ... Committed just one error in 58 chances ... Was named the ACC Softball Co-Player of the Week on April 24 for her efforts against East Tennessee State and Florida State ... Hit the game-winning home run against Minnesota ... Her three-RBI triple in the 11th inning capped a comeback against Nevada ... Also had a game-winning RBI double against Central Michigan and a game-winning solo home run against South Carolina.

High School: Lettered four times for Coach Joe Spicer at Loudoun Valley High ... Helped lead her team to two AA state championships ... Earned Group AA first-team all-state honors as a senior ... A two-time, first-team All-Met selection by The Washington Post ... Batted .548 her senior year, totaling 52 hits, 38 RBI and 41 runs ... Walked 16 times and struck out just once in 95 at bats ... Played shortstop her junior season, batting .636 from the leadoff spot and totaling 42 hits, 25 RBI and 33 runs scored ... Was errorless in the field her final two seasons ... Was also a two-time honorable mention All-Met selection ... Was named second-team All-Dulles District as a sophomore, a year after earning first-team honors as a freshman ... Was also named first-team Washington Post All-Extra as a sophomore and senior ... Club team was the Shamrocks ... Helped lead them to a title at the ASA's 18-under Gold national championship held in Salinas, CA.

**Personal:** Jessica Michelle Everhart ... Born May 12, 1987, in Leesburg, VA ... Daughter of Preston and Sheree Everhart ... Twin sister, Jennifer, plays softball at Radford ... Majoring in sociology.



## Q&A with Jessica

Favorite TV Show: Saved By the Bell Favorite Dessert: cheesecake Best Restaurant in the Area: Outback Most Admired Person: Cal Ripken, Jr. Reality Show I'd Like to be On: American Idol Best Sports Movie: A League of Their Own Favorite Childhood Toy: 4-wheeler

## Career Highs

AB: 6 vs. North Carolina (4/14/07) R: 2 (eight times) H: 3 (five times) RBI: 4 vs. Tennessee Tech (2/11/07) HR: 1 (10 times) 2B: 2 vs. Furman (2/12/06) 3B: 1 (twice) BB: 2 (five times) SB: 2 vs. UNC Greensboro (2/19/06) PO: 6 vs. Georgia Tech (4/30/06) A: 1 (five times)

## Hokies Who Wore #8

Tina Diamond (1996) Jennifer McKibben (1997-98) Ashlee Dobbe (1999-2002) Kelly Brown (2003-06)

	JESSIC	A'S CA	REER HIT	ING	AND	FIEL	DING	s sta	TISTI	cs														
	Year	Avg	GP-GS	AB	R	Н	2B	3B	HR	RBI	TB	SLG%	BB	HBP	S0	GDP	<b>0B%</b>	SF	SH	SB-ATT	PO	Α	Ε	FLD%
	2006	.343	60-60	172	27	59	8	2	6	24	89	.517	21	2	34	0	.421	0	1	2-2	53	4	1	.983
)	2007	.274	65-65	190	30	52	5	0	4	29	69	.363	14	0	36	1	.322	1	3	0-0	59	1	1	.984
	TOTAL	.307	125-125	362	57	111	13	2	10	53	158	.436	35	2	70	1	.370	1	4	2-2	112	5	2	.983

# charisse MARICONDA

## JUNIOR

Third Base/Shortstop Bats: R; Throws: R Hollywood, Fla. • St. Thomas Aquinas H.S. Travel Ball: Davie Power Black Major: Sociology

Played with the Puerto Rican National Team in the summer of 2007 at the Canada Cup in British Columbia, and the Pan American Games in Rio de Janeiro, Brazil ... Expected to make the full-time move back to third base after spending a majority of 2007 at shortstop ... Possesses a very strong arm ... A good gap hitter who has 29 doubles in two seasons ... Coaches are looking for her to return to the offensive production she had her freshman year.

**2007:** One of five players to start all 65 games for the Hokies last season ... Started 34 games at shortstop and 31 games at third base ... Batted .253 with 49 hits, including a team-high 14 doubles, two triples and four home runs ... Drove in 31 runs and scored 22 runs ... Drew eight walks ... Led the team with three sacrifice flies ... Scored five game-winning runs and had four game-winning hits ... Was 3-for-3 on stolen bases ... Had 12 multiple-hit games and nine multiple-RBI games ... Had the game-winning home run in the eighth inning against Villanova.

**2006:** Started every game as a true freshman, 59 at third base and one at shortstop ... Was named second-team All-ACC ... Voted second-team all-state by VaSID at third base ... Batted .297 with 58 hits ... Had a team-high 15 doubles and also had six home runs and 30 RBI ... Was 7-for-7 on stolen bases ... Recorded seven game-winning hits, including three via home runs, and six game-winning runs ... Had 14 multi-hit games and seven multi-RBI games ... Had a home run against No. 6 Tennessee in the NCAA Regionals ... Hit a solo home run in the ninth inning to lift Tech to a win over NC State ... Had a solo home run in the seventh to cap a comeback win over Boston College on the road ... Her three-run home run in the seventh inning pushed the Hokies past UNC Greensboro ... Finished fifth in the ACC in doubles per game ... Batted .333 in conference play, 10th-best in the league, with 21 hits ... Had a slugging percentage of .603 with eight doubles and three home runs in ACC games ... In conference-only games, led the league in doubles per game, finished sixth in hits per game, eighth in home runs per game, fourth in total bases per game and eighth in slugging percentage.

High School: Lettered four times for Coach Brvan Bancom at St. Thomas Aguinas High ... Named Class 5A first-team all-state by the Florida Sports Writers Association her senior year after batting .455 with 19 RBI and a home run ... Named the 6A-4A All-Broward County Softball Player of the Year, as well as to the 6A-4A All-Broward County first team by The Miami Herald her senior season ... Led team to the Florida 4A state title in 2002 and 2003 ... Named first-team allstate as a junior ... Named first-team All-Broward County by The Miami Herald and Sun-Sentinel her sophomore year, where she batted .412 with 28 RBI ... A three-time selection to the *Sun-Sentinel* first team, making the Miami Herald second team twice.

**Personal:** Charisse Mariconda ... Born December 10, 1986, in Hollywood, FL ... Daughter of Michael and Amarylis Mariconda ... Majoring in sociology.



CHARI	SSE'S (	CAREER H	ITTIN	g ai	ND FIE	LDIN	G ST	ATIST	TICS														
Year	Avg	GP-GS	AB	R	н	2B	3B	HR	RBI	TB	SLG%	BB	HBP	S0	GDP	<b>0B%</b>	SF	SH	SB-ATT	PO	Α	Ε	FLD%
2006	.297	60-60	195	25	58	15	0	6	30	91	.467	7	4	22	3	.332	2	0	7-7	40	72	9	.926
2007	.253	65-65	194	22	49	14	2	4	31	79	.407	8	1	23	1	.282	3	2	3-3	66	59	13	.906
TOTAL	.275	125-125	389	47	107	29	2	10	61	170	.437	15	5	45	4	.307	5	2	10-10	106	131	22	.915



## Q&A with Charisse

Nickname(s): Reese, The Real Deal, Exclusive, Prodigy, Show-Bizz

Favorite Food: Cuban food

Favorite Place on Campus: Lane Stadium

Biggest Pet Peeve: when people chew out loud Two Words to Describe Me On the Field: intense;

diligent Two Words to Describe Me Off the Field: lively; creative

Best Sports Movie of All-Time: Any Given Sunday Best Movie Seen On the Bus: Wedding Crashers Worst Movie Watched On the Bus: Saw 1, 2 & 3 while studying for finals

Reality Show I Want to Be a Contestant On:

Real World/Road Rules Challenge Phrase You Overuse the Most: "get jacked up"

## Career Highs

AB: 5 (four times) R: 2 (eight times) H: 4 vs. Furman (2/12/06) RBI: 3 (six times) 2B: 2 (two times) 3B: 1 (two times) HR: 1 (10 times) BB: 2 vs. NC State (3/3107) SB: 1 (10 times) PO: 3 (four times) A: 6 vs. Radford (2/28/07)

## Hokies Who Wore #3

Laura Flowers (1997-2000) Amy Voorhees (2001-02) Rachel Pacheco (2003-04) Stefany Bennett (2005) 2005, 2006 & 2007 NCAA Regional Participant

# erin OTA

## JUNIOR

Second Base Bats: R; Throws: R Irvine, Calif. • Northwood H.S. Travel Ball: Irvine Sting/SoCal Athletics Major: Architecture & Economics

A gutsy player who goes full-speed all the time ... Has been the starter at second base most of both years she has played at Tech ... A vocal leader ... Has a tremendous work ethic ... Possesses great range in the field ... A talented power slapper who is a threat to reach in every at bat ... Will anchor a veteran infield ... Coaches are expecting her to return to the offensive production she had as a freshman.

**2007:** One of five players to start all 65 games for the Hokies ... Batted .271 with 55 hits, including eight doubles and two triples ... Drove in 14 runs and scored 31 runs ... Led the team with 13 sacrifice bunts ... Was hit by five pitches and drew 13 walks ... Was 9-for-11 on stolen base attempts ... Committed just five errors in 135



chances ... Recorded 12 multiple-hit games and two multiple-RBI games ... Scored nine gamewinning runs and had two game-winning hits ... Had a big three-RBI triple against Florida State at the ACC Championship ... Named to the 2006-07 ACC Academic Softball Team.

**2006:** A first-team NFCA All-Northeast region selection ... Named second-team all-state by VaSID at second base ... Tech's starting second baseman for a majority of the season ... Batted No. 2 in the order, laying down 11 sacrifice bunts ... Started 51 games, playing in 53 ... Batted .318 with five doubles and a triple ... Had 50 hits and scored 22 runs ... Had 13 RBI ... Was 5-for-8 on stolen bases ... Drew 12 walks ... Had the game-winning hit and RBI in Tech's win over No. 12 Arizona State ... Scored four game-winning runs ... Had 16 multi-hit games and one multi-RBI game ... Named to the 2005-06 ACC Academic Softball Team.

High School: Lettered four times for Coach Jim Knapp at Northwood High ... Named the Irvine World News Female Athlete of the Year her final year ... Honored at the 32nd Annual Irvine Senior Scholar Athlete Awards Banquet for her 3.86 GPA in high school ... Led her team to three consecutive league titles, batting a team-high .429 (24 for 56) with five RBI, 14 runs scored, two doubles and two triples, despite missing several games with an injury ... Also had an onbase percentage of .522, a slugging percentage of .571 and struck out just five times all season ... A three-time first-team All-Pacific Coast League selection ... Was a 2003 all-city team choice ... As a sophomore, batted .310 with 20 runs scored and 26 hits ... Participated in the Orange County Showcase All-Star Softball Classic, where she singled and stole a base ... Also lettered four times in golf and soccer ... Earned first-team All-Pacific Coast League honors twice in soccer, including league MVP honors her senior season

... Earned all-league honors four times in golf ... Played club softball for the Irvine Sting for six years before moving to the SoCal Athletics.

**Personal:** Erin Jennifer Ota ... Born August 28, 1987, in Santa Ana, CA ... Daughter of Blair and Paula Ota ... Has four siblings, Bowen, Jamie, Melissa and Kiara ... Sister, Melissa, played softball for Brown University ... Double majoring in architecture and economics.



## Q&A with Brin

Nickname(s): E.O., E Favorite Magazine: Bon Appétite and Dwell Favorite Dessert: Crème brûlée Favorite Snack: popcorn made on the stove Favorite Cereal: Cream of Wheat Favorite Childhood Toy: Any kind of ball and anything with wheels

Favorite Place on Campus: Cowgill/Burchard Hall Most Admired Person: any person I meet Two Words to Describe Me On the Field: feisty;

focused **Two Words to Describe Me Off the Field:** freespirited; inquisitive

Must Have on Road Trips: sketchbook, camera, music, pillow, blanket, Aquaphor and books.

## Career Highs

AB: 5 (five times) R: 3 vs. Longwood (4/4/07) H: 4 vs. Northern Illinois (3/11/06) RBI: 3 vs. Florida State (5/11/07) 2B: 1 (13 times) 3B: 1 (three times) BB: 2 (four times) SB: 2 (two times) PO: 4 (three times) A: 4 vs. Florida State (5/11/07)

## Hokies Who Wore #2

Wendy Hayden (1996-98) Tiffany Hurt (1999-2002) Allyson Campbell (2004-06)

ERIN'	S CAREI	ER HITTIN	G AN	D FI	ELDIN	NG ST	ATIS	TICS															
Year	Avg	GP-GS	AB	R	Н	2B	3B	HR	RBI	TB	SLG%	BB	HBP	S0	GDP	<b>0B%</b>	SF	SH	SB-ATT	PO	Α	Ε	FLD%
2006	.318	53-51	157	22	50	5	1	0	13	57	.363	12	6	20	1	.389	0	11	5-8	71	53	8	.939
2007	.271	65-65	203	31	55	8	2	0	14	67	.330	13	5	15	0	.330	0	13	9-11	84	46	5	.963
TOTAL	.292	118-116	360	53	105	13	3	0	27	124	.344	25	11	35	1	.356	0	24	14-19	155	99	13	.951



## jenna RHODES

## JUNIOR

Outfield Bats: L; Throws: R Broadway, Va. • Broadway H.S. Travel Ball: Smashing Apples Major: Sociology

Will battle for the starting designated player spot ... One of the top pinch runners on last year's squad ago ... Joined the team as a walk-on two years ... Has a ton of speed, but needs to continue to learn the game ... Is also reliable in the outfield if needed.

**2007:** Saw action in 42 contests, starting three ... Batted .364 on the season with four hits in 11 at bats ... Scored 16 runs ... Was 11-for-12 on stolen base attempts ... Recorded three hits in a start against Campbell.

**2006:** Appeared in 31 games ... Had 13 stolen bases in 19 attempts ... Scored eight runs ... Had one hit in two at bats ... Also drew a walk ... Scored the game-winning run against Coastal Carolina ... Named to the 2005-06 ACC Academic Honor Roll. **High School:** Lettered four times at Broadway High School for Coach Dennis Marstiller ... Earned Group AA first-team all-state honors as both a junior and senior ... Was honorable mention all-state her sophomore year ... Set the single-season stolen base record ... Named MVP of the East squad at the VHSCA All-Star game named after collecting two hits and two RBI ... Also played basketball for three years, setting a new single-season steals record with 78.

**Personal:** Jenna Lee Rhodes ... Born November 20, 1986, in Harrisonburg, VA ... Daughter of Jim Rhodes and the late Ellen Rhodes ... Sister, Callie, played softball at Tech from 2003-07 ... Participated in mission trips to Zambia in the summers of '06 and '07 ... Majoring in sociology.



Ser States	and a
Mark Stand	(IIIIA)
V CA	IZU
altere ger andere geren en	

## Q&A with Jenna

Nickname: The Little Nipper Favorite Book: Bible Favorite Food: chicken — fried, baked, broiled or barbecued Favorite Childhood Toy: Barbie! Favorite Cartoon Character: Wiley Coyote Favorite Place on Campus: War Memorial Chapel at night Favorite Holiday: Christmas Most Admired Person: my dad, Jim Rhodes Worst Summer Job I've Had: packing books on the early shift until my fingers fell off Biggest Pet Peeve: laziness Best Movie We've Watched On the Bus: Wicker Park! Most Exciting Win: our ACC championship over Georgia Tech Game Show I Want to Be a Contestant On: The Price is Right I'm Embarrassed to Admit I Watch: Hannah Montana Career Highs **AB:** 3 vs. Campbell (4/10/07) **R:** 2 vs. Campbell (4/10/07) H: 3 vs. Campbell (4/10/07) BB: 1 vs. Charlotte (2/19/06)

BB: 1 vs. Charlotte (2/19/06) SB: 2 (two times) PO: 1 vs. Notre Dame (2/18/07)

## Hokies Who Wore #15

Crystal Armes (1998-2001) Shannon Holberton (2003) Ciara Chaffee (2004-05)

JENNA	'S CARE	ER HITT	ing a	ND F	IELC	DING	STAT	ISTIC	S														
Year	Avg	GP-GS	AB	R	Н	2B	3B	HR	RBI	TB	SLG%	BB	HBP	S0	GDP	<b>0B%</b>	SF	SH	SB-ATT	PO	Α	Ε	FLD%
2006	.500	31-0	2	8	1	0	0	0	0	1	.500	1	0	0	0	.667	0	0	13-19	0	0	0	.000
2007	.364	42-3	11	16	4	0	0	0	0	4	.364	0	0	6	0	.364	0	0	11-12	1	0	1	.500
TOTAL	.385	73-3	13	24	5	0	0	0	0	5	.385	1	0	6	0	.429	0	0	24-31	1	0	1	.500

2005, 2006 & 2007 NCAA Regional Participant



# beth WALKER

## JUNIOR

First Base/Third Base Bats: R; Throws: R Galax, Va. • Galax H.S. Travel Ball: Carolina Cardinals Major: Human nutrition, foods and exercise

Looking to return to her freshman form where she was a dangerous power hitter ... Has started in left field, at first and at third base in two seasons ... Saw all of her playing time at third base last year, but will challenge for time at first base this year.

**2007:** Played in 37 games, starting 23 ... Scored nine runs and drove in five ... Drew 15 walks and had one sacrifice hit ... Had one double, one triple and one home run ... Her lone home run was a big one as it was a pinch-hit, two-run home run in the seventh inning with two strikes and two outs to give Tech a 3-2 lead at Radford ... Had two multiple-RBI games ... Saw her batting average drop to .113, picking up seven hits on the season.

**2006:** A utility player who settled in at first base the last few weeks of the season ... A second-team All-ACC selection ... Named second-team all-state by VaSID at first base ... Batted .271 with 26 hits and 22 RBI ... Had six doubles and five home runs ... Scored 13 runs ... Drew 15 walks ... Had a big three-run home run in the win over Georgia Tech ... Set up the game-winner with a single in the 12th-inning against Louisville in the NCAA Regionals ... Saw action at first base, third base, left field and as the designated player ... Had two game-winning hits ... Had five multiple-hit games and seven multiple-RBI games ... Led the Hokies with a .423 batting average in

conference games ... Had a slugging percentage of .769 with three doubles and two home runs in ACC games.

High School: Lettered four times for Coach Leslie Mutter at Galax High ... Named the All-Timesland Player of the Year by *The Roanoke* Times her senior year ... Also named a first-team Region C outfielder ... Batted .698 with nine home runs, 45 runs scored and 50 RBI, along with a 1.644 slugging percentage and a .778 on base percentage ... In the circle, went 19-4 with 226 strikeouts and a 0.73 ERA in 128 innings pitched ... Named first-team all-district, All-Timesland by The Roanoke Times, all-region and all-state her junior year after hitting .674 with 10 home runs, 39 RBI, 53 runs and a slugging percentage of 1.587 ... Hit .588 as a sophomore, driving in 35 with six home runs ... Hit over .550 in each of her four years, hitting 32 home runs, driving in 154 runs and scoring 156 runs while striking out 510 and recording a 51-15 record in the circle in 320 innings ... Also lettered in basketball and volleyball, earning first-team all-district honors in volleyball.

**Personal:** Audrey Elizabeth Walker ... Born November 30, 1986, in Galax, VA ... Daughter of Donnie and Cheryl Walker ... Has two sisters, Amber, a sophomore on the Tech softball team, and Dee ... Majoring in human nutrition, foods and exercise.





## Q&A with Beth

Nickname: Betty

Favorite TV Show: America's Next Top Model Favorite Food: biscuits and gravy Favorite Dessert: Nanny's preacher cookies and Mimi's chocolate pie Favorite Snack: cinnamon sugar pita chips Favorite Cereal: Lucky Charms Favorite Childhood Toy: Barbie Dolls Favorite Holiday: Christmas Most Admired Person: my mom and my dad Best Sports Movie of All-Time: Remember the Titans

I'm Embarrassed to Admit I Watch: Hannah Montana

## Career Highs

AB: 4 (four times) R: 2 vs. Longwood (4/4/07) H: 2 (five times) RBI: 3 (four times) 2B: 1 (seven times) 3B: 1 vs. Virginia (4/7/07) HR: 1 (six times) BB: 2 (seven times) SB: 1 vs. UNC Greensboro (2/19/06) PO: 9 vs. Louisville (5/19/06) A: 3 vs. Eastern Michigan (3/4/07)

## Hokies Who Wore #14

Jennifer Evans (1996) Allison Weist (1997-98) Jennifer Vantucci (2000) Kathleen Jones (2002-05)

BETH'	S CARE	ER HITT	'ING /	AND	FIEL	DING	STAT	ISTIC	S														
Year	Avg	GP-GS	AB	R	Н	2B	3 B	HR	RBI	TB	SLG%	BB	HBP	S0	GDP	<b>0B%</b>	SF	SH	SB-ATT	PO	Α	Ε	FLD%
2006	.271	42-34	96	13	26	6	0	5	22	47	.490	16	2	27	0	.386	0	1	1-2	107	8	7	.943
2007	.113	37-23	63	9	7	1	1	1	5	13	.210	15	4	33	0	.321	0	1	0-0	27	20	6	.887
TOTAL	.209	79-57	158	22	33	7	1	6	27	60	.380	31	6	60	0	.359	0	2	1-2	134	28	13	.926



# whitney DAVIS

## SOPHOMORE


Outfield Bats: L; Throws: L Tazewell, Va. • Tazewell H.S. Travel Ball: West Virginia Dusters Major: Human nutrition, foods and exercise

An invited walk-on who ended up being a big part of Tech's run to an ACC title last year ... Will be the frontrunner in right field ... Has the strongest arm of all the outfielders ... Needs to cut down on her strikeouts ... Will be a solid hitter in the lower portion of the lineup.

**2007:** A reserve early in the season who ended up starting 44 games and playing in 53 ... Batted .220 on the season with 27 hits, including six doubles and a triple ... Drove in 11 runs and scored 11 runs ... Had six walks but struck out 23 times ... Committed just one error in 29 chances, recording two outfield assists ... Had one sacrifice hit and picked up two stolen bases ... Had three game-winning hits, two of which came in consecutive games against Western Michigan and Ohio State ... Scored two game-winning runs ... Had four multi-hit games and two multi-RBI games.

**High School:** Lettered four times for Coach Thomas Keene at Tazewell High ... A two-time first-team all-state selection ... As a senior, hit .588 with two home runs, 28 RBI, seven doubles and nine triples ... Had a .611 on base percentage and a .988 slugging percentage while committing no errors in 148 chances at first base ... Struck out just four times all season ... Was a three-time, first-team All-Southwest District and All-Region IV pick ... Was also named SWD player of the year three times and the Region IV Player of the Year once ... A three-time, first-team all-Bristol Herald-Courier pick and the paper's player of the year in 2004 ... Also started at guard for Tazewell's girls basketball team, a team that went to the Group AA guarterfinals for the first time in school history her final year ... Averaged 10 points per game ... Named honorable mention all-SWD three times ... Lettered in cross country four times, advancing to the Region IV meet all four years and the state meet twice ... A four-time All-SWD selection ... Nominated for the Wendy's High School Heisman ... President of her sophomore, junior and senior classes ... Member of Junior and Senior Beta ... Graduated summa cum laude, finishing seventh in her graduating class ... A member of the SCA.

**Personal:** Whitney Nichole Davis ... Born July 26, 1988, in Bluefield, WV ... Daughter of Rex and Laura Davis ... Majoring in human nutrition, foods and exercise.



WHITN	IEY'S CA	REER HIT	TING	AND	FIEL	DING	STAT	ISTI	CS														
Year	Avg	GP-GS	AB	R	Н	2B	3B	HR	RBI	TB	SLG%	BB	HBP	S0	GDP	<b>0B%</b>	SF	SH	SB-ATT	PO	Α	Ε	FLD%
2007	.220	53-44	123	11	27	6	1	0	11	35	.285	6	3	23	2	.273	0	1	2-3	26	2	1	.966



## Q&A with Whitney

Favorite Movies: The Notebook, Talladega Nights Favorite TV Show: Grey's Anatomy Favorite Store in the Mall: Abercrombie & Fitch Favorite Cartoon Character: Scooby Doo Best Sports Movie: Remember the Titans I'm Embarrassed to Admit I Watch: Disney Movies

## Career Highs

AB: 4 (four times) R: 3 vs. Furman (4/25/07) H: 2 (three times) RBI: 2 (two times) 2B: 1 (six times) 3B: 1 vs. Ohio State (3/11/07) BB: 1 (six times) PO: 4 vs. Villanova (3/10/07) A: 1 (two times)

## Hokies Who Wore #4

Beth Drombetta (1996-98) Rachel Norris (1999) Nicole Strada (2000) Kelli Roznowski (2001) Caitlin Murphy (2003-06)



## morgan HARRIS

## r-SOPHOMORE

Catcher Bats: R; Throws: R Lovingston, Va. • Nelson County H.S. Travel Ball: Richmond Diamonds Major: Computer science

An invaluable role player who helps out with the pitching staff ... Serves as one of the bullpen catchers ... Has some good skills and receives the ball well from the pitchers.

**2007:** Dressed and traveled to all of the games, but took a redshirt year.

**2006:** Served as one of the bullpen catchers ... Appeared in four games ... Had a hit and an RBI in four at bats ... Picked up her only hit of the season against Furman, an RBI single.

**High School:** Lettered four times at Nelson County High for Coach Toni Donigan ... Was named all-district ... Earned Rookie of the Year honors, as well as best defensive player twice ... Also lettered twice in volleyball ... Was named allregion and all-district ... Played for the Richmond Diamonds and Coach Walter Pettus for two years of club softball ... A member of the National Honor Society.

**Personal:** Morgan Miranda Harris ... Born April 6, 1987, in Lovingston, VA ... Daughter of Cynthia and Warren Harris ... Has one sister, Kimberly Harris Poff ... Majoring in computer science.





Q&A with Morgan

#### Nickname: Tator Favorite Book: All the King's Men Favorite Dessert: ice cream Best Restaurant in the area: Moe's Most Admired Person: my mom Best Sports Movie of All-Time: The Sandlot Must Have on Road Trips: laptop

## Career Highs

AB: 1 (four times) R: 1 vs. Furman (2/12/06) H: 1 vs. Furman (2/12/06) RBI: 1 vs. Furman (2/12/06)

## Hokies Who Wore #24

Heather McKenzie (1996) Michelle Whitaker (1998-2001) Megan Evans (2002-05)

	MORGA	N'S CAR	EER HIT	TING /	AND F	IELD	ING	STAT	ISTIC	S														
	Year	Avg	GP-GS	AB	R	Н	2B	3B	HR	RBI	TB	SLG%	BB	HBP	S0	GDP	<b>0B%</b>	SF	SH	SB-ATT	PO	Α	Ε	FLD%
1	2006	.250	4-0	4	1	1	0	0	0	1	1	.250	0	0	0	0	.250	0	0	0-0	0	0	0	.000

## virginia tech's official athletics web site hokiesports.com

Regardless of where they are, Virginia Tech sports fans have the luxury of getting up-to-date information on their favorite Tech sports or athletes on a daily basis. hokiesports.com is every Tech fan's source for fast, accurate and official coverage of Hokie softball.

Through the efforts of the Athletics Communications Office, pregame releases, game stories and individual features — as well as up-to-date statistics and results for the softball team — are posted to hokiesports.com, providing the fastest, most complete source for Hokie news on the Web. Other offerings include individual home pages for each of Virginia Tech's sports. Breaking news and archived releases about all Tech teams can be found, along with media guides containing player and coaching staff profiles, schedules, records, historical information and other pertinent facts for every sport.

Also, accessible on every sport's home page are the rosters, with links to player bios, schedules and results, as well as conference standings. School single-game, season and career records, Tech Softball Park records and directions to the field are found here. Head coach Scot Thomas also makes good use of the "Coaches Notebook," which is updated as the season progresses, providing fans with an inside view of the softball program.

With fast "live stats," fans can view stats as they happen via the Web. These stats are available for all home games, and most away games. Once again this year, Jerry Massey — the Voice of Tech softball — will call all of Tech's home games on hokietv.com and ACC Select.

The in-house site was first launched on Nov. 29, 1999, and in 2006, hokiesports.com averaged 665,000 visits and over two million page views per month. In addition, "Travels With Tinch" was launched to help fans keep up with the progress of All-America pitcher Angela Tincher as she competed in Taiwan. In July of 2006 alone, the site had 17,273 visits and 22,746 page views. The site is run by Damian Salas, who also serves as the sound technician at all of Tech's home softball games.



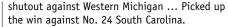
# heather LOWRY

### SOPHOMORE

Pitcher Bats: R; Throws: R Riverdale, Va. • Jonesboro H.S. Travel Ball: X-Treme Mavericks Major: Human nutrition, foods and exercise

A talented player who needs to continue to improve ... One of the key cogs on this year's staff ... Will be counted on for quality innings this year ... Was good in spots last year ... Looked good in the fall after recovering quickly from minor knee surgery.

2007: Appeared in 22 games, starting 16 ... Posted a 9-7 record with a pair of saves ... Threw 96.1 innings, allowing 34 earned runs and 109 hits while walking 36 and striking out 69 ... Had an ERA of 2.47 ... Tossed a completegame shutout against Virginia ... Combined on a




High School: Lettered four times for Coach Genine Conkle at Jonesboro High ... Won 22 games her final season, striking out 400 and walking just 22 in 167 innings pitched with an ERA of 0.46 ... Earned first-team GACA Class 5-AAAA all-state honors, as well Southern Crescent and all-region first-team honors her senior year ... As a junior, was named secondteam GACA Class 5-AAAA all-state after going 19-5 with 354 strikeouts, an ERA of 0.23 and



just 16 walks ... Was also named the Southern Crescent Player of the Year and earned all-region first-team honors that year ... Was named honorable mention allstate as a sophomore ... Pitched virtually every game for Jonesboro in her four years ... Led them to the state sectionals for the first and only four times in school history, placing fourth in 2002 and 2003, and first in 2004 and 2005 at the regional tournament ... Played summer ball for Xtreme-Mavericks out of Atlanta, a team that finished in the top 20 at ASA Nationals each of her last three years ... Earned an NFCA Academic award for her work in the classroom ... Also lettered in swimming, earning MVP honors for her team her senior year. Personal: Heather

Ann Lowry ... Born March 2, 1988, in Atlanta, GA ... Daughter of Scott and Paula Lowry ... Has three siblings, Chris, Megan and Tiffani ... Majoring in human nutrition, foods and exercise.



## Q&A with Heather

Nickname(s): Spanky, Shakira

Favorite Movies: Blades of Glory, Goldmember, The Notebook

Favorite Book: The Guardian by Nicholas Sparks Favorite TV Shows: Grey's Anatomy and Scrubs Favorite Snack: Triscuits with cheese and pepperoni ... microwaved

Favorite Childhood Toy: mini merry-go-round Favorite Cartoon Character: Betty Boop Favorite Holiday: Halloween

Best Restaurant in the Valley: Texas Roadhouse Two Words to Describe Me On the Field: loud; energetic

Two Words to Describe Me Off the Field: goofy; smiley

Best Movie We've Watched On the Bus: Step Up Game Show I Want to Be a On: Wheel of Fortune Reality Show I Want to Be On: Real World I'm Embarrassed to Admit I Watch: The Channel

Guide channel — very relaxing!

## Career Highs

IP: 7.0 (four times) **SO:** 7 (three times) R: 10 vs. Georgia Tech (3/18/07) **ER:** 5 vs. Georgia Tech (3/18/07) H: 10 vs. Georgia Tech (3/18/07) WP: 3 vs. Central Florida (3/2/07) HBP: 3 vs. Boston College (4/29/07) **BB:** 4 (two times) PO: 3 vs. Liberty (5/1/07) A: 3 vs. Florida State (3/24/07)

## Hokies Who Wore #17

Dawn Medina (1996-98) Maura Green (2000-02) Crystal Beach (2003-06)

HEATH	ier's c	AREEF	R PITC	HIN	g an	D FIELDIN	1G S.	TATIST	ICS																	
Year	ERA	W-L	Арр	GS	CG	SHO/CBO	SV	IP	Н	R	ER	BB	S0	2B	3B	HR	BF	B/Avg	WP	HBP	SFA	SHA	PO	Α	Ε	FLD%
2007	2.47	9-7	22	16	5	1/1	2	96.1	109	55	34	36	69	17	1	11	458	.275	6	10	2	14	10	23	1	.971



# dori NUNLEY

## r-SOPHOMORE

Third Base Bats: R; Throws: R Wexford, Pa. • North Allegheny H.S. Travel Ball: Pittsburgh Patriots Major: Communication

A talented player who will battle for playing time at third base ... An invited walk-on who has a great work ethic and attitude ... Makes good contact with the ball ... Could also be used as a reliable pinch hitter.

**2007:** Appeared in 12 games, starting two at third base ... Picked up three hits on the season, one of which was a home run ... Drove in four runs and scored one run ... Her first collegiate hit


was a three-run home run in a win at Longwood. 2006: Was redshirted ... Named to the 2005-06 ACC Academic Honor Roll.

**High School:** Lettered twice for Coach Richard Meister at North Allegheny High ... Was a two-time All-Pittsburgh North team selection, coming as a junior and a senior ... Was the 2005 KSA Tournament MVP in Ft. Lauderdale, FL ... Batted .500 her senior year, a new school record



... Also played two years on the basketball team, scoring 33 points in one game her junior season ... Played club softball with the Pittsburgh Patriots for Coaches John McAdoo and Richie Holsinger ... Was a teammate of former Hokie Megan Stone on that team ... A member of the National Junior Honor Society and made the honor roll throughout high school.

**Personal:** Dorian Michelle Nunley ... Born January 21, 1987, in Lexington, KY ... Daughter of David and Deborah Nunley ... Majoring in communication ... Minoring in real estate and has a cognate in event planning.



## Q&A with Dori

Favorite Movie: Boondock Saints
Favorite Childhood Item: a blanket named Pinkie
Favorite Place on Campus: the ledge behind the pylons over top of the War Memorial Chapel
Best Sports Movie of All-Time: 61\*
Best Movie We've Watched On the Bus: Deja Vu
Show I Want to Be a Contestant On: Project Runway or So You Think You Can Dance

## Career Highs

AB: 2 (two times) R: 1 vs. Longwood (4/4/07) H: 1 (three times) RBI: 3 vs. Longwood (4/4/07) 2B: 1 vs. Campbell (4/10/07) HR: 1 vs. Longwood (4/4/07) PO: 1 vs. Longwood (4/4/07) A: 3 vs. Western Michigan (3/11/07)

## Hokies Who Wore #6

Kim Avent (1996) Erin Weaver (1998) Carmen Farmer (2000-03) Alisia Narodowski (2005-06)

#### DORI'S CAREER HITTING AND FIELDING STATISTICS GP-GS AB 2B 3B HR RBI ΤВ SLG% BB HBP **SO** GDP **0B%** SF SH SB-ATT FLD% Year Avg R н P0 Е Α 2007 12-2 12 0 1 0 0 0 .250 0 0 .889 .250 4 .583 0-0

## **COMPUTER SERVICES DEPARTMENT**

Another example of Virginia Tech's commitment to providing its student-athletes with the best academic resources possible is the presence of the Computer Services department, under the direction of Tommy Regan. Chris Mayer is an assistant for computer and network support.

Because all Tech students are required to own computers, the Virginia Tech athletics department helps its scholarship athletes fulfill that requirement by providing them with state-of-the-art laptops equipped with the most recent software.

In addition to procuring laptops for the athletes, the office also addresses hardware and software needs for the student-athletes and the entire Virginia Tech athletics staff, including repairs, upgrades and virus protection. Laptop computers are also available for Tech athletes when traveling to away contests.

Last summer, the new computer labs in Lane Stadium's west side expansion were opened, featuring nearly 30 brand-new computers. The new academic services center in Lane Stadium is one of the finest of its kind in the country, allowing players to excel as much in the classroom as they do on the field. The attention to academics has paid off as the softball team posted a team GPA of over 3.0 in the fall semester.



Tommy Regan

Chris Mayer



## anna ZITT

## SOPHOMORE

Shortstop/Second Base/Outfield Bats: R; Throws: R Virginia Beach, Va. • Kellam H.S. Travel Ball: Virginia Legends Major: Marketing management

A smooth-fielding shortstop who has good range ... Has a very strong arm and plays great defense ... Will serve as a backup at second base and can also play in the outfield ... Needs to continue to develop her game, especially at the plate ... Will once again be battling for playing time.

**2007:** Appeared in 40 games, starting 31 at shortstop ... Picked up 11 hits on the season, including four doubles and a home run ... Drove in nine runs and scored six runs ... Had one game-winning hit and scored one game-winning run ... Had three multi-RBI games ... Had a three-run home run against No. 24 NC State that ended the game because of the run-ahead rule.

**High School:** Lettered four times for Coach Theresa Jones at Floyd E. Kellam High ... Named

first-team All-Eastern Region and first-team All-Tidewater by *The Virginian Pilot* as a senior outfielder after hitting .310 with 11 RBI and 11 extra-base hits ... Was named secondteam All-Tidewater as a junior and first-team all-district ... Also lettered three times in basketball ... Was second-team All-Tidewater in basketball as a junior ... Was also first-team all-district ... Averaged 13.5 ppg as a senior and scored 999 career points ... Named the Virginia Beach Sports Club Female Athlete of the Year.

**Personal:** Anna Margaret Zitt ... Born February 5, 1988, in Virginia Beach, VA ... Daughter of Michael and Janet Zitt ... Has one sister, Melissa ... Majoring in marketing management.





## Q&A with Anna

Favorite Movie: Love and Basketball Favorite Book: Redeeming Love Favorite TV Show: Prison Break Favorite Food: cheese Favorite Snack: fruit snacks Favorite Cereal: Froot Loops Favorite Childhood Toy: my Barbie Jeep Favorite Place on Campus: Deets Best Restaurant in the Valley: Mike's Grill Most Admired Person/People: my parents Worst Summer Job I've Had: selling Cutco knives Two Words to Describe Me On the Field: serious; competitive

- Two Words to Describe Me Off the Field: goofy; passionate
- Best Movie We've Watched On the Bus: The Holiday

Most Exciting Win: ACC championship game Game Show I Want to Be On: Wheel of Fortune

## Career Highs

AB: 4 vs. North Carolina (4/14/07) R: 2 vs. Maryland (4/21/07) H: 1 (11 times) RBI: 3 vs. NC State (4/1/07) 2B: 1 (four times) HR: 1 vs. NC State (4/1/07) BB: 2 vs. Maryland (4/21/07) SB: 1 vs. Georgia Tech (3/18/07) PO: 3 (three times) A: 4 (three times)

### Hokies Who Wore #20

Aaron Blacka (1996) Heather Terry (2000-01) Megan Stone (2003-06)

ANNA	'S CARI	EER HITT	ING /	AND	FIEL	DING	STA	ISTIC	:S														
Year	Avg	GP-GS	AB	R	н	2B	3 B	HR	RBI	TB	SLG%	BB	HBP	S0	GDP	<b>0B%</b>	SF	SH	SB-ATT	PO	Α	Ε	FLD%
2007	.177	40-31	62	6	11	4	0	1	9	18	.290	7	1	19	1	.271	0	2	1-2	37	38	10	.882



# misty HALL

## SOPHOMORE-transfer

Catcher/Shortstop Bats: R; Throws: R Dayton, Va. • Turner Ashby H.S. (Louisburg College) Travel Ball: Extreme Force Blue Major: Sociology

One of four transfers joining the squad this year ... Coming off an incredible season at Louisburg ... A versatile player who can catch or play shortstop ... Has a very strong arm and swings a powerful bat.

**Louisburg:** Played one season for Coach Don Gines at Louisburg College ... Helped lead her squad to the 2006-2007 Region X Championship as well as the 2006-2007 District J Championship ... Was named first-team all-region, as well as MVP of the Region X Tournament ... Also made the all-tournament team ... Hit .496 for the season, recording 67 hits, eight home runs and 42 RBI ... Had 16 doubles, three triples, 17 walks, an on base percentage of .561 and a slugging percentage of .837 ... In two games against Aiken Tech at the regional tournament, went a combined 5-for-5 with three home runs, two doubles, 12 RBI, four runs scored and three walks ... Hit four home runs and drove in 14 in that tournament. earning the MVP honors.

**High School:** A three-time, first-team Group AA all-state selection, sharing player of the year honors her final year ... Was a four-sport athlete — volleyball, basketball, indoor track and softball ... Earned Region II and Valley District Player of the Year honors in softball after hitting .586 in the regular season ... Finished her final year with 17 home runs and 55 RBI ... Set a new school

record for home runs in a season and career (35) ... Was named first-team all-district and all-region all four years.

Personal: Misty Starr Hall ... Born July 14, 1988, in Rockingham County, VA ... Daughter of Lynwood Hall and Connie Orebaugh ... Has four siblings, Chris Hall, Jenny Hall, Lisa Fulk and Lynn Hull ... Majoring in sociology.





## Q&A with Misty

Nickname(s): Nook, Misticle, Mogely Game Show I Want to Be On: Fear Factor I'm Embarrassed to Admit I Watch: Teenage

Mutant Ninja Turtle cartoons Best Sports Movie of All Time: Miracle Favorite Cartoon Character: Donatello Word I Overuse Too Much: "dude" Favorite Movie: Talladega Nights Must Have on Road Trips: food!

## Hokies Who Wore #18

Sarah Wolf (1996-97) Julie Black (1998) Lisa Abbomonte (2000) Catherine Gilliam (2001) Sarah Prosise (2002-05) Jessica Everhart (2006)

## **2008 TRAVEL ACCOMODATIONS**

Florida International Invitational February 7-9 Comfort Suites Miami 3901 SW 117 Ave. Miami, FL 33175 305-220-3901

#### **Green & White Tournament** *February 16* Hampton Inn – Charlotte University Place 8419 North Tryon St. Charlotte, NC 28262 704-548-0905

SPRING BREAK Hillenbrand Invitational *February 6-March 3* Embassy Suites 3110 East Skyline Dr. Tucson, AZ 85718 520-352-4000

#### Long Beach State Invitational March 4-8 Westin

333 East Ocean Blvd. Long Beach, CA 90802 562-449-2025

Georgia Tech March 14-15 Hawthorne Suites Atlanta NW 1500 Parkwood Cir. Atlanta, GA 30039 770-952-9595

NC State March 20-21 Homewood Suites by Hilton Cary 100 MacAlson Ct. Cary, NC 27511 919-467-4444 **U.S. National Team (Exhibition)** March 25 Oklahoma City, Okla. To be determined

**Maryland** *March 28-29* Fairfield Inn by Maryland Capital Beltway 4050 Powder Mill Rd. Beltsville, MD 20705 301-572-7100

Boston College April 11-12 Doubletree Guest Suites Boston/Waltham 550 Winter St. Waltham, MA 02451 617-583-1112

ACC Softball Championship May 6-10 College Park, Md. To be determined



# jess HODGE

## FRESHMAN

Shortstop Bats: R; Throws: R Vancouver, B.C., Canada • Point Grey Secondary Travel Ball: White Rock Renegades Major: Human nutrition, foods and exercise


Another in the long line of Canadians to suit up for the Hokie softball team ... A very good defensive shortstop who has international playing experience ... Will need to adjust to the collegiate game, but already possesses defensive



skills to thrive at this level ... Is expected to battle for the starting shortstop duties.

**High School:** Attended Point Grey Secondary, which does not have softball ... A member of the Canadian Junior National Team which competed at the World Championships in Enschede, Netherlands in the summer of 2007 ... Was named Athlete of the Year all five years of secondary school (grades 8-12) and was on the honor roll all five years as well ... In 2005, was named a Canadian Softball National All-Star at shortstop ... Travel team posted a record in 2005-2006 of 88-23-3 ... Also played soccer, volleyball and basketball, earning several honors in each of those sports.

**Personal:** Jesslyn Lena Grace Hodge ... Born May 31, 1989, in Vancouver ... Daughter of Mark and Wendy Hodge ... Has three siblings, Briana, Darcie and Bret ... Majoring in human nutrition, foods and exercise.



Q&A with Jess

Nickname(s): Hodgie, J-ho, Canada Favorite TV Show: So You Think You Can Dance Favorite Food: everything at Thanksgiving dinner Favorite Dessert: Tiramisu Favorite Cartoon Character: Stewie from Family Guy I'm As Good As Anyone At: Guitar Hero

## Hokies Who Wore #10

Terri Garland (1996-97) Bronwyn Blair (1998-2001) Erin Lawrence (2002) Karie Morrison (2004-07)



# <u>kim JALM</u>

JUNIOR-transfer

First Base/Pitcher Bats: R; Throws: R West Palm Beach, Fla. • Jupiter H.S. (Indian River C.C) Travel Ball: Stacey's Stars Major: Chemistry

One of four transfers joining the squad this year ... A solid player who can play first base or help out as a pitcher ... An invited walk-on who swings a good bat.

**IRCC:** Played two seasons for Coach Dale Atkinson ... Hit .340 in two seasons with 113 hits, 10 home runs, 79 RBI and a stolen base ... Hit .363 as a freshman, tallying 61 hits, 43 RBI and six home runs ... As a sophomore, hit .317 with 52 hits, four home runs and 36 RBI with a stolen base ... A 2006 First-Team All-Southern



Conference selection ... Was named to the 2006 FCCAA & NJCAA Region VIII All Tournament Team, as well as the FCCAA/NJCAA Atlantic District All-Tournament Team ... Helped lead her team to NJCAA national third-place finish as a freshman and to a runner-up finish at the state tournament ... Was a teammate of current Hokie Elly Gosby at IRCC in 2006.

**High School:** Lettered four times at Jupiter High for Coach Rick Williams ... Was a third-team all-state selection by the FSWA at the 5A level as a senior, also earning honorable mention honors as a junior, both as a utility player ... Hit .459 and led area players with 45 RBI and seven home runs as a senior, earning first-team all-area for the 6A-5A-4A Classes by *The Palm Beach Post*.

**Personal:** Kimberly Ann Jalm ... Born November 23, 1986, in Palm Beach Gardens, FL ... Daughter of Scott and Sheril Jalm ... Has two brothers, Carl and Eric ... Majoring in chemistry.



Q&A with Kim

Favorite Movie: Walk the Line Favorite Cartoon Character: SpongeBob Favorite Holiday: Thanksgiving - it's my birthday! Biggest Pet Peeve: slow drivers in the fast lane Reality Show I Want to Be On: Candid Camera Must Have on Road Trips: iPod at full blast

## Hokies Who Wore #7

Sarah Hudson (1996-99) Kelli Roznowski (2000) Ginny Fletcher (2001) Katie Maynard (2003) Jackie Fernandez (2004) Ashley Thatcher (2006-07)



# kenzie ROARK

## FRESHMAN

Pitcher Bats: R; Throws: R Old Hickory, Tenn. • Mt. Juliet H.S. Travel Ball: Tennessee Explosion Major: Communication

A young pitcher who threw well in the fall ... Her contribution level this year will be determined by how quickly she adjusts to the college level ... With three veteran pitchers on this year's staff, will be given plenty of time to develop ... Induces a lot of ground outs.



**High School:** Played for Coach Kacey Pedigo at Mt. Juliet High School ... Led her team to two state runner-up finishes ... Was named MVP of District 9AAA and the MVP of the district tournament as a senior ... Named first-team allmidstate ... Went 29-7 with a 0.14 ERA her final season ... Threw 227 innings, striking out 342

... Walked just 39 on the year ... Threw nine nohitters, two perfect games and had 15 shutouts ... Named to the TSWA All-State Class AAA Softball Team as a senior ... Named MVP of the Tennessee-Kentucky all-star softball series after striking out 13 in a no-hitter ... Named secondteam all-state as a junior ... Member of the Gold Club, which is awarded for academic excellence.

**Personal:** Mackenzie Alaina Roark ... Born June 16, 1989, in Nashville, TN ... Daughter of David and Judy Roark ... Has three siblings, Stacey, Stephanie and Stephen ... Majoring in communication.



## Q&A with Kenzie

Nickname(s): Kenz, Kenzer, Mac Favorite Movie: Anchorman Favorite Book: Running with Scissors Favorite Dessert: homemade banana pudding Best Sports Movie of All-Time: Rudy Reality Show I Want to Be On: The Hills I'm Embarrassed to Admit I Watch: Rock Of Love

## Hokies Who Wore #16

Christy Huber (1998) Heather Todd (2000-02) Katie Maynard (2004-06)



## amber WALKER

SOPHOMORE-transfer

Catcher Bats: R; Throws: R Galax, Va. • Galax H.S. (Roanoke College) Travel Ball: Carolina Cardinals Major: Interdisciplinary studies

One of four transfers joining the squad this year ... Coming off a solid freshman year at nearby Roanoke College ... Is expected to be a big help to the pitching staff as one of the catchers.

**Roanoke College:** Played one season at Roanoke College in Salem for Coach Mike Walthall ... Started 25 games, batting .309 with four home runs and 22 RBI ... Hit a home run in each of her first two at bats in her first collegiate game ... Threw out the lone base runner who attempted to steal on her.

**High School:** Lettered four times at Galax High for Coach Veri Brown ... As a senior was named first-team all-region, the Mountain Empire District Player of the Year and second-team allstate ... Earned All-Timesland honors from *The Roanoke Times* ... Hit .636 with a 1.000 slugging percentage, three home runs, 40 RBI and 32 runs scored ... Threw out 19 of 23 runners attempting to steal ... Won a national championship with her club team, Carolina Cardinals, in 2006.

**Personal:** Amber Elaine Walker ... Born January 8, 1988, in Galax, VA ... Daughter of Donnie and Cheryl Walker ... Has two sisters, Beth, a junior on the Tech softball team, and Dee ... Majoring in interdisciplinary studies.





## Q&A with Amber

Favorite Movie: Finding Nemo Favorite Food: mom's macaroni and cheese Favorite Dessert: coconut cake Favorite Snack: Triscuits Favorite Store in the Mall: Sephora Show I Want to Be a Contestant On: Top Chef I'm Embarrassed that I Watch: High School Musical

Hokies Who Wore #11

Shannon Crowder (1996) Michelle Meadows (1997-2000) Shanel Garofalo (2001-04) Kelsy Rokey (2006-07)



#### The Tradition

Consistency. It is the mark of true excellence in any endeavor.

However, in today's intercollegiate athletics, competition has become so balanced and so competitive that it is virtually impossible to maintain a high level of consistency.

Yet the Atlantic Coast Conference has defied the odds. Now in its 55th year of competition, the ACC has long enjoyed the reputation as one of the strongest and most competitive intercollegiate conferences in the nation. And that is not mere conjecture, the numbers support it.

Since the league's inception in 1953, ACC schools have captured 105 national championships, including 56 in women's competition and

2007 AC	C Stand	ings
	Conference	Overall
Virginia Tech	15-5	49-16
NC State	15-6	42-21
Georgia Tech	14-6	54-16
Florida State	13-7	44-25
North Carolina	11-9	46-21
Maryland	8-12	33-26
Boston College	4-16	15-31
Virginia	1-20	17-39

Tournament Champion: Virginia Tech Tournament Runner-up: Georgia Tech

Player of the Year:
Abbie Sims, NC State
Pitcher of the Year:
Angela Tincher, Virginia Tech
Freshman of the Year:
Monica Montez, Florida State
Coach of the Year
Scot Thomas, Virginia Tech

in women's competition and 49 in men's. In addition, NCAA individual titles have gone to ACC student-athletes 139 times in men's competition and 86 times in women's action.

The success of softball in the ACC has increased over the years since the conference began sponsoring the sport in 1992. The league has produced 47 NFCA All-Americans, including Angela Tincher, who was a first-team selection last year. In addition, the ACC has had 175 studentathletes named NFCA All-Region.

The ACC can also measure its achievements in the postseason, as the conference has sent multiple teams to the NCAA Tournament over the past several years. In 2007, the league's presence in the national event tied an all-time high, as five

teams represented the ACC for the second year in a row, and just the second time ever. Prior to 2006, the ACC had four members competing in the NCAA once (2005) and three teams in both 2003 and 2004. In all, ACC schools have combined for 41 all-time appearances in the NCAA Tournament, with 26 of those coming since the year 2000.

Since joining the ACC in 1991, Florida State has established itself as one of the top softball programs in the country. The Seminoles have appeared in the NCAA Tournament in 20 of the last 22 years. Florida State also possesses College World Series experience, having made four of its seven appearances as a member of the ACC.

Over the years, ACC softball has found similar success in the classroom. Over 20 student-athletes have been selected as an NFCA All-American Scholar-Athlete, while several others have been tabbed NFCA Academic All-Americans or *ESPN The Magazine* (formerly Verizon) Academic All-Americans. In 2007, two ACC student-athletes were named *ESPN The Magazine* Academic All-Americans, including Virginia Tech's Tincher, while six more were selected to either the *ESPN The Magazine* Academic All-District first- or secondteams. In its history, the conference has placed 52 student athletes on the Academic all-district teams.

#### 2006-07 in Review

The 2006-07 academic year concluded with league teams capturing five national team titles and 24 individual NCAA crowns. In all, the ACC has won 39 national team titles over the last 11 years. The ACC has won two or more NCAA titles in 25 of the past 27 years.

A total of 137 ACC teams placed in NCAA post-season competition in 2006-07. League teams compiled a 109-70-7 (.605) mark against non-conference opponents in NCAA championship competition. In addition, the

ACC had 181 student-athletes earn first team All-America honors this past year. Overall, the league had 250 first, second or third team All-Americans. In addition, the ACC produced nine national Player of the Year and six national Coach of the Year honorees.

#### 2006-07 National Championships

Field Hockey	Maryland
Women's Soccer	North Carolina
Women's Tennis	Georgia Tech
Women's Golf	Duke
Men's Track & Field	Florida State

#### The Championships

The conference will conduct championship competition in 24 sports during the 2007-08 academic year — 12 for men and 12 for women.

The first ACC championship was held in swimming on Feb. 25, 1954. The conference did not conduct championships in cross country, wrestling or tennis during the first year.

The 12 sports for men include football, cross country, soccer, basketball, swimming, indoor and outdoor track, wrestling, baseball, tennis, golf and lacrosse. Fencing, which was started in 1971, was discontinued in 1981.

Women's sports were initiated in 1977 with the first championship meet being held in tennis at Wake Forest University.

Championships for women are currently conducted in cross country, field hockey, soccer, basketball, swimming, indoor and outdoor track, tennis, golf, lacrosse, softball and rowing

This year's ACC Softball Championship will be contested on May 8-11, 2008 in College Park, Md., as the University of Maryland will host the event.

#### A History

The Atlantic Coast Conference was founded on May 8, 1953, at the Sedgefield Inn near Greensboro, N.C., with seven charter members — Clemson, Duke, Maryland, North Carolina, North Carolina State, South Carolina and Wake Forest — drawing up the conference by-laws.

The withdrawal of seven schools from the Southern Conference came early on the morning of May 8, 1953, during the Southern Conference's annual spring meeting. On June 14, 1953, the seven members met in Raleigh, N.C., where a set of bylaws was adopted and the name became officially the Atlantic Coast Conference.

Suggestions from fans for the name of the new conference appeared in the region's newspapers prior to the meeting in Raleigh. Some of the names suggested were: Dixie, Mid South, Mid Atlantic, East Coast, Seaboard, Colonial, Tobacco, Blue-Gray, Piedmont, Southern Seven and the Shoreline.

Duke's Eddie Cameron recommended that the name of the conference be the Atlantic Coast Conference, and the motion was passed unanimously. The meeting concluded with each member institution assessed \$200.00 to pay for conference expenses.

On Dec. 4, 1953, conference officials met again at Sedgefield and officially admitted the University of Virginia as the league's eighth member. The first, and only, withdrawal of a school from the ACC came on June 30, 1971, when the University of South Carolina tendered its resignation.

The ACC operated with seven members until April 3, 1978, when the Georgia Institute of Technology was admitted. The Atlanta school had withdrawn from the Southeastern Conference in January of 1964.

The ACC expanded to nine members on July 1, 1991, with the addition of Florida State University.

The conference expanded to 11 members on July 1, 2004, with the addition of the University of Miami and Virginia Polytechnic Institute and State University. On Oct. 17, 2003, Boston College accepted an invitation to become the league's 12th member starting July 1, 2005.



2005, 2006 & 2007 NCAA Regional Partic



## ACC Championship Highlights Big 2007 Season

After two years, the Virginia Tech softball team finally achieved the goal it had set out to reach when first entering the Atlantic Coast Conference in 2004. The squad was crowned ACC champions, clinching the regular season and then, on the strength of Angela Tincher's pitching and clutch hitting from several players, Tech earned its first league title with a 2-0 win



over Georgia Tech, sending the team into a wild celebration on the field. The Hokies took on their cross-state

The Hokies took on their cross-state rivals, the Virginia Cavaliers, in the first game of the tournament. In the fourth inning of the game, UVa had pushed a run across and Tech's bats were lifeless. However, this would be the only run scored against Tech for the entire tournament. And after sophomore Charisse Mariconda sparked a rally by driving in two of the four runs for Tech, the Hokies were on their way to a title.

After defeating the Cavaliers, Tech then went on to hand Florida State its first loss (4-0) of the tournament, and then knocked the University of North Carolina (3-0) out of the tournament.

On "Championship Sunday" Tech faced the Yellow Jackets of Georgia Tech. In comparison, just two years earlier, the championship game was played by the two teams but it was the other Tech that came out on top that year. This year, however, Virginia Tech came out with a win thanks largely to a big hit from sophomore Kelsy Rokey. Rokey hit a two-run home run to put Tech up 2-0 in the bottom of the second to give them the lead that would last the rest of the game. Strong tournaments from Tincher, Rokey and Jessica Everhart landed them on the all-tournament team.

The ACC crown was a culmination of determination and hard work from the Hokies throughout the season. Virginia Tech won three preseason tournaments: the Georgia State Tournament, the Tiger Invitational and the Knight Games.

In the Tiger Invitational, Tincher broke the Virginia Tech strikeout record, previously held by Ashlee Dobbe (926). Tincher set that new record when facing Notre Dame, earning her 937th strikeout. That would be one of 607 on the year as she went on to break the ACC's career strikeout record as just a junior.

At the NFCA Leadoff Classic, Tech beat a tough Illinois State squad, and the 18th-ranked Georgia Bulldogs before falling 1-0 to No. 13 Michigan in the semifinals.

Before traveling to Florida for the spring break trip, Tech played against Radford for their annual New River Valley face-off. Both games were won by pinch hits in the seventh inning. In the first, junior Kelsey Hoffman hit the game winning run with her pinch hit single up the middle, while in game two, sophomore Beth Walker blasted a two-run home run with two strikes and two out to lift Tech to a 2-1 win.

On the first stop of the spring break trip, head coach Scot Thomas picked up the 400th win of his career when the team beat Stetson 3-0 in the championship game of the Knight Games Tournament.



The Hokies celebrate in the dugout during the ACC Championship game.

The next stop for the Hokies was the USF/adidas Spring Break Invitational. Tech faced Ohio State twice, not knowing that these games would prove useful for their third match-up in regionals.

Tech lost the first game to the Buckeyes, but in the championship game of the Silver Bracket, Tech beat OSU 2-0. Freshman Whitney Davis got Tech to the title game with a triple down the right field line to give Tech the win over Western Michigan and Tincher's no-hitter kept the Buckeye bats quiet in the final.

The Hokies started their ACC matchups with a three-game series against Georgia Tech, which was then ranked 18th in the country, taking two games against the powerful Jackets.

Tech won all seven series of ACC play, winning at least two out of the three games. Tech even swept the Cavaliers at Charlottesville to take the season series 4-0 and finish 15-5 in league play.

The Tech squad was also faced with the challenge of playing softball after the campus tragedy of April 16. The scheduled game against ETSU for April 17 was cancelled as the whole campus came to terms with what had happened on their quiet campus.

Maryland came to Tech just five days after the shootings for the series, and the Hokies tried to bring some normalcy back into their lives. The Terps brought the Tech squad T-shirts and key chains in honor of the students and faculty lost, showing true compassion and that will always be remembered by the Tech team.

Tech later clinched the regular season title after beating Boston



College in their three game series. After the ACC Tournament, Tech received its third consecutive bid to Regionals, this time at Columbus, Ohio.

The Hokies went into the tournament with the No. 1 seed, facing Canisius first. After beating the Golden Griffins 5-0, Tech lost to host Ohio State 2-1 and then to Cal State Fullerton 1-0, bringing the Hokies season to an end with a 49-16 record.

Several members of the 2007 squad were honored for their accomplishments, both on the field and off. Tincher

led the way, being named a first-team All-American and a first-team Academic All-American, to go along with numerous other awards. Her pitching performances in the Florida State conference series won her the NFCA National Player of the Week recognition. She led the nation with a 0.57 ERA and was second in strikeouts. She also threw three no hitters and two perfect games. Over the summer, Tincher was invited to the Olympic Selection Camp in Chula Vista, Calif.

Senior Callie Rhodes and junior Caroline Stolle, along with Tincher, were named All-ACC and all-region. The three also earned first-team VaSID all-state honors, while sophomore Jessica Everhart was named to the second team. The coaching staff was named the NFCA Northeast Region Coaching Staff of the Year.

Some key efforts by the players through out the season included freshman Heather Lowry's big win against No. 24 South Carolina and Mariconda's double down the line which kept Tech ahead of Maryland in a 5-4 win. She also hit a home run in the eighth inning against Villanova to keep Tech's hopes alive in the USF tournament. Everhart singled up the middle to score junior Stephanie Savre in the hard fought 1-0 win against Auburn. It was clutch efforts like these throughout the season that helped the Hokies to the success they had.

Tech first cracked the polls in March with a No. 24 ranking, marking the first time in the polls for the Hokies since April 2006. The team finished out the regular season with the highest ever poll ranking in their history, coming in at an impressive 13th. Another end of the season high was the team RPI finish, as the squad ended up 15th.



Overall Recor	d: 49	-16		AC	C Re	cord	: 1	5-5		I	lome	: 12	2-4			Aw	ay: 1	6-4			Neut	ral: 2	21-	8
Hitting Statistic No. Player	S NG	GP-GS	AB	R	н	2B	3B	HR	RBI	ТВ	SLG%	Р	BH	IBP	<b>S</b> 0	GDP	0B%	SF	сш	SB-ATT	PO	А	E	FLD%
12 Caroline Stolle	.326			29	п 60		<b>зв</b> 1	пк 10	<b>KDI</b> 47		.571		рг .8	1 <b>6</b> 2	<b>30</b> 46	<b>UD</b> P 0	.388	эг 2	<b>эп</b> 1	<b>зы-а</b> п 5-6		А 4	с 4	.941
13 Callie Rhodes		64-64			67	1	1	0	47 6	70	.330		.0	1	32	0	.368	1	2			4	0	1.000
23 Stephanie Savre		65-65		31	48	5	1	8	26	70	.485		85	4	19	0	.429	1	4	1-1		12	8	.970
9 Kelsey Hoffman	.277			8	31	3	0	0	15	34	.304		24	1	19	3	.406	1	9	0-0		27	2	.997
8 Jessica Everhart	.274				52	5	0	4	29	69	.363		.4	0	36	1	.322	1	3	0-0		1	1	.984
5 Erin Ota	.271			31	55	8	2	0	14	67	.330		3	5	15	0	.330	0	13	9-11		46	5	.963
3 Charisse Maricon					49	14	2	4	31	79	.407		8	1	23	1	.282	3	2	3-3		59		.906
11 Kelsy Rokey	.245			8	24	3	0	5	15	42	.429		6	Ō	18	0	.286	1	1	0-0		15	3	.982
4 Whitney Davis	.220			11	27	6	1	0	11	35	.285		6	3	23	2	.273	0	1	2-3		2	1	.966
		55 11				Ū	-	Ũ		55	.200		•	5	20	-	12/0	Ũ	-	2.0	20	-	-	
15 Jenna Rhodes	.364	42-3	11	16	4	0	0	0	0	4	.364	÷	0	0	6	0	.364	0	0	11-12	1	0	1	.500
10 Karie Morrison	.333	12-3	3	0	1	0	0	0	0	1	.333	3	0	0	2	0	.333	0	0	0-0	0	9	0	1.000
6 Dori Nunley	.250	12-2	12	1	3	1	0	1	4	7	.583	3	0	0	6	0	.250	0	0	0-0	2	6	1	.889
20 Anna Zitt	.177	40-31	62	6	11	4	0	1	9	18	.290	)	7	1	19	1	.271	0	2	1-2	37	38	10	.882
14 Beth Walker	.113	37-23	62	9	7	1	1	1	5	13	.210	) 1	5	4	33	0	.321	0	1	0-0	27	20	6	.887
22 Steffanie Massett	i .000	6-0	2	1	0	0	0	0	0	0	.000	)	0	0	2	0	.000	0	0	1-1	0	0	0	.000
17 Heather Lowry	.000	22-16	0	0	0	0	0	0	0	0	.000	)	0	0	0	0	.000	0	0	0-0	10	23	1	.971
7 Ashley Thatcher	.000	12-3	0	0	0	0	0	0	0	0	.000	)	0	0	0	0	.000	0	0	0-0	1	1	0	1.000
1 Angela Tincher	.000	49-43	0	0	0	0	0	0	0	0	.000	)	0	0	0	0	.000	0	0	0-0	4	23	1	.964
TEAM TOTALS	260	65 65	1676	226	450	64	0	27	21/	621	270	10		22	216	8	2/0	10	/1	70.01	1325	287	50	065
OPPONENTS		65-65 65-65				04 36	9 6		214 102		.378 .246				316 701	8 0	.340 .245	10 9	41 25		1325	287 501		.965 .962
OFFUNENTS	.100	05-05	1000	120	204	50	0	20	102	290	.240	) 12	5	45	/01	0	.245	9	25	54-57	1209	501	09	.902
LOB - Team (415), Op						Opp (	(22)	.CI ·	- Tear	n (0),	0pp (4	4). IE	3B -	Team	ı (2)	Stoll	e, C. 1	, 0ta,	E. 1	, Opp (	1).			
Picked off - Davis, W.	1, Hoffr	man, K.	1, Ota	a, E. 1	1.																			
<b>Pitching Statisti</b>	cs																							
No. Player		W-L AI	PP G	s co	G SH	0/СВ(	) S	V	IP	Н	R	ER	BB	SC	D 28	3 3 B	HR	AB	B/	Avg W	Р НВР	BK	SF/	SHA
1 Angela Tincher	0.56	38-7	49 4	3 4	1	23/	0	33	11.2	107	34	25	70	617	7 12	2 4	9	1040		103 1	6 33	0	1	3 9
17 Heather Lowry	2.47	9-7	22 1	6	5	1/1	1	2	96.1	109	55	34	36	69	9 1	71	11	396		275	6 10	0	2	2 14
10 Karie Morrison	2.67	1-1	9	3	0	0/1	1	0	21.0	25	21	8	12	(	6 3	31	3	90		278	5 0	0	3	3 2
7 Ashley Thatcher	8.29	1-1	6	3	0	0/0	0	0	12.2	23	18	15	7	9	9 4	40	3	60		383	1 0	0		L 0
TEAM TOTALS	1.30 4	0-16	65 6	54	6	25/	1	5 /	41.2	264	128	82	125	70	1 30	56	26	1586		166 2	8 43	0	¢	25
OPPONENTS	3.03 1		65 6		-	4/			23.0		236							1676			.8 22		1(	
						,																		
PB - Team (15), Rokey, K. 8, Hoffman, K. 7, Opp (8). Pickoffs - Team (0), Opp (3). SBA/ATT - Tincher, A. (40-43), Hoffman, K. (40-42), Rokey, K. (14-15),																								
Lowry, H. (7-7), Morris	son, K.	(5-5), T	hatch	er, A.	(2-2	).																		

Hitting minimums — 50% of Games, 1.0 AB/Game; Pitching minimums — 10% of Games, 1.0 IP/Game



Louisville Slugger/NFCA All-American Angela Tincher • Pitcher • First Team NFCA All-Northeast Region Caroline Stolle • Outfield • First Team Angela Tincher • Pitcher • First Team Callie Rhodes • DP • Second Team **USA Softball National Player of the Year Finalist** Angela Tincher • Pitcher **All-Atlantic Coast Conference** Angela Tincher • Pitcher • First Team Callie Rhodes • DP • Second Team Caroline Stolle • Outfield • Second Team Atlantic Coast Conference Coach of the Year Scot Thomas Atlantic Coast Conference Tournament MVP Angela Tincher • Pitcher Atlantic Coast Conference All-Tournament Team Jessica Everhart • Outfield Kelsy Rokey • Third Base Angela Tincher • Pitcher

VaSID All-State Team Callie Rhodes • DP • First Team Caroline Stolle • OF • First Team Angela Tincher • Pitcher • First Team Jessica Everhart • Outfield • Second Team VaSID State Pitcher of the Year Angela Tincher ESPN the Magazine Academic All-America Angela Tincher • First Team ESPN the Magazine Academic All-District III Angela Tincher • First Team **USA Softball Co-National Player of the Week** Angela Tincher • Pitcher • March 27 NFCA National Player of the Week Angela Tincher • Pitcher • March 28 Atlantic Coast Conference Player of the Week Jessica Everhart • Outfield • May 7 Angela Tincher • Pitcher • Feb. 19, 26, March 26 NFCA Leadoff Classic All-Tournament Team

Caroline Stolle • Outfield • First Team Angela Tincher • Pitcher • First Team



Tiger Invitational All-Tournament Team Stephanie Savre • First Base Caroline Stolle • Outfield Angela Tincher • Pitcher (Most Valuable Pitcher) Highest Team Rankings: USA Softball: 13th • May 15 (Final Reg. Season) NFCA: 17th • June 20 (Final Poll) 2005, 2006 & 2007 NCAA Regional Participant

Angela Tincher

## THE RECORD BOOK

#### Team Records + Season

Games played:	
Games won:	
Games lost:	
Most home wins:	
Most road wins:	
Most neutral site wins:	

#### Team Batting + Game

	and water a second seco
At bats:	
Runs:	
Hits:	
Doubles:	
Triples:	3, twice (last: vs. East Tennessee State, 4/25/02)
Home Runs:	
Runs Batted In:	
Total Bases:	
Sacrifice Flies:	
Sacrifice Bunts:	5, vs. Liberty, 2/23/01
Strikeouts:	17, three times (last vs. Southern Miss, 2/17/01)
Walks:	
Stolen Bases:	

### Team Fielding + Game

20, twice (last vs. St. Bonaventure, 3/31/96)
7, four times (last vs. Arizona State, 3/7/03)
7, vs. Kansas, 3/13/99

### Team Pitching • Game

Innings:	
Strikeouts:	
Walks:	
Hits Allowed:	
Runs Allowed:	21, vs. Georgia Tech, 3/18/07
HRs Allowed:	6, vs. Georgia Tech, 3/18/07
Doubles Allowed:	5, seven times (last at Villanova, 4/26/03)
Triples Allowed:	
Hit By Pitch:	5 twice (last vs. Georgia Tech, 3/18/07)

#### Individual Batting + Game



Walks:				
Sacrifice Flies:	2, Charisse Mariconda vs. Georgia State, 2/11/07			
Sacrifice Bunts:				
Hit by Pitch:				
Strikeouts:4, S. Savro	e vs. Fla. St., 5/12/05 & C. Rhodes vs. Nevada, 3/3/06			
Stolen Bases:				

#### Individual Fielding + Game

Chances:	24, Kelsy Rokey vs. Nevada, 3/3/06
Putouts:	5 5 7 7 7
Assists:	twice, last vs. St. Bonaventure, 3/31/96
Errors: 4, last by	Carmen Farmer vs. Arizona State, 3/7/03

#### Individual Pitching + Game

1111111ys	12.2, Angela Thicher VS. Florida State, 5/12/05
Most Hits:	
Most Runs:	
Most Earned Runs:	11, Allison Weist vs. Southwestern Louisiana, 3/29/97
Most Doubles:	5, last by Rachel Pacheco vs. South Carolina, 3/2/03
Most Triples:	
Most Home Runs:	
Strikeouts:	
Walks:	9, last by Katie Maynard at Georgia Tech, 4/29/06
Hit By Pitch:	

#### Team Batting + Season

I culli Dati	ing · Deason
Batting Average:	297, 2002 (highest); .242, 1996 (lowest)
On Base Percentage:	
	. 1,874, 2005 (most); 1,196, 1996 (fewest)
Runs:	302, 1998 (most); 170, 1996 (fewest)
Hits:	504, 2005 (most); 290, 1996 (fewest)
Doubles:	
	19, 1997 (most); 5, 2004 (fewest)
Home Runs:	45, 2005 (most); 1, 1996 (fewest)
	258, 2002 (most); 131, 1996 (fewest)
Total Bases:	739, 2005 (most); 363, 1996 (fewest)
Walks:	190, 2005 (most); 94, 1996 (fewest)
Hit by Pitch:	25, 2002 (most); 8, 1997 (fewest)
Strikeouts:	328, 1999 (most); 147, 1996 (fewest)
Sacrifice Flies:	.11, 1999 & 2001 (most); 3, 2000 (fewest)
Sacrifice Bunts:	
Stolen Bases:	
Stolen Base Attempts:	115, 2006 (most); 24, 2002 (fewest)

#### Team Fielding + Season

Fielding Percentage:	
Double Plays Turned:	23, 2001 (most); 7, 2006 (fewest)

#### Team Pitching + Season

Earned Run Average:	1.03, 1999 (lowest); 3.83, 1997 (highest)
Saves:	6, 2005 (most); 1 on two occasions (fewest)
Innings Pitched:	482.1, 2005 (most); 304.2, 1996 (fewest)
Hits:	
Runs:	
	197, 1997 (most); 70, 1999 & 2001 (fewest)
Walks:	
Strikeouts:	
Triples:	22, 1996 & 1997 (most); 3, 2001 (fewest)
Home Runs:	
Hit By Pitch:	

## SINGLE-SEASON LEADERS

## HITTING

#### **Games Played**

70Clarisa Crowell	1999
70 Laura Flowers	1999
69 Megan Evans	2005
69 Michelle Meadows	1999
68 Kara Krumhardt	1999
68Caitlin Murphy	2005

#### Batting Average (min. 100 at bats)

.376 Michelle Meadows	1997
.372 Ali Verbage	1998
.367 Clarisa Crowell	2002
.358 Jennifer McKibben	1997
.354 Michelle Meadows	1998

#### Slugging Pct. (min. 100 AB)

.642 Megan Evans	2004
.631 Megan Evans	2005
.600 Megan Evans	2003
.596 Ali Verbage	1998
.571Clarisa Crowell	
.571 Caroline Stolle	

#### At-Bats

212Callie Rhodes
223 Bronwyn Blair
227 Caitlin Murphy
236 Kelly Brown

#### **Runs Scored**

49 Carmen Farmer	.2002
44 Bronwyn Blair	2000
42 Bronwyn Blair	.1998
42 Kelly Brown	2005

#### Hits

76 Kelly Brown	2005
72 Kara Krumhardt	1999
68 Ali Verbage	1998
67 Michelle Meadows	1999
67 Bronwyn Blair	1998
67Callie Rhodes	2007

#### Doubles

18 Kara Krumhardt	.1999
17 Megan Evans	.2002
16 Kelly Brown	.2005
15 Charisse Mariconda	.2006
14 Four times	

#### Triples

8 Melissa Sanderson	1996
6 Bronwyn Blair	2001
5 Terri Garland	1997
4 Kara Krumhardt	1999
4 Michelle Meadows	1997

#### Home Runs

16 Megan Evans	2005
14 Megan Evans	2004
11Megan Evans	2003
10 Caroline Stolle	2007
9 Megan Evans	2002
9 Stephanie Savre	

## **FRESHMAN SEASON RECORDS**

### Individual Batting

At Bats:	
Runs Scored:	
Doubles:	17, Megan Evans, 2002
Triples:	4, Michelle Meadows, 1997
	& Christine Trunnell, 1996
Home Runs:	
	& Stephanie Savre, 2005
Total Bases:	
Runs Batted In: .	
	376, Michelle Meadows, 1997
Slugging Pctg.:	596, Ali Verbage, 1998
Walks:	
Sac Flies:	.2, last: Charisse Mariconda, 2006
Hit by Pitch:	
Strikeouts:	
	17, Bronwyn Blair, 1998
1	

### Individual Fielding

Chances:	
Putouts:	
Assists:	198, Kara Krumhardt, 1997
Errors:	34, Michelle Meadows, 1997

### Individual Pitching

maividual i iten	1115
Appearances:	46, Ashlee Dobbe, 1999
Starts:	44, Ashlee Dobbe, 1999
Complete Games:	34, Ashlee Dobbe, 1999
Innings Pitched:	251.0, Ashlee Dobbe, 1999
Earned Run Avg.:	0.92, Ashlee Dobbe, 1999
Most Hits:	166, Allison Weist, 1997
	104, Allison Weist, 1997
Most Home Runs:	18, Katie Maynard, 2003
	349, Angela Tincher, 2005
Walks:	120, Ashlee Dobbe, 1999
Hit By Pitch:	11, Angela Tincher, 2005
Wins:	21, Angela Tincher, 2005
Shutouts:	17, Ashlee Dobbe, 1999
Saves:	3, Angela Tincher, 2005

#### **Runs Batted In**

50 Megan Evans	2005
48 Ali Verbage	1998
47 Caroline Stolle	2007
47 Megan Evans	2004
40Kara Krumhardt	1999
40Jennifer McKibben	1997

### Total Bases

123 Megan Evans	2005
119 Kara Krumhardt	
109Ali Verbage	
105 Caroline Stolle	2007
102 Megan Evans	2004

#### Walks

51Megan Evans	2005
35 Stephanie Savre	2007
33 Megan Evans	2004
32 Kelly Brown	2006
29Michelle Meadows	1998


#### Strikeouts

58Ali Verbage	2001
56 Ali Verbage	
48 Ali Verbage	
46 Caroline Stolle	2007
46 Caroline Stolle	

#### Times Hit by Pitch

#### Stolen Bases

34Callie Rhodes	2006
32Callie Rhodes	2007
31Callie Rhodes	2004
22 Kelly Brown	2006
19 Kelly Brown	2004
18 Dawn Medina	1997
17 Bronwyn Blair	1998



#### On Base Pct. (min. 100 AB)

.474 Megan Evans	
.457 Clarisa Crowell	
.444 Ali Verbage	
.443 Michelle Meadows	
.439 Megan Evans	
.439 Michelle Meadows	
Sacrifice Flies	
0 11:11	1000

3 Ali Verbage	1999
3 Charisse Mariconda	2007

### Sacrifice Hits

19Caitlin Murphy	
17Beth Drombetta	
14Clarisa Crowell	
13 Erin Ota	2007

**Bold** indicates player active in 2008

2005, 2006 & 2007 NCAA Regional Participant

#### NGLE-SEA S(0)B

## PITCHING

### Earned Run Average (min. 25 IP)

0.56 Angela Tincher	2007
0.92 Ashlee Dobbe	
1.01 Angela Tincher	2006
1.05 Clarisa Crowell	
1.06 Angela Tincher	2005

#### Strikeouts

617 Angela Tincher	2007
504 Angela Tincher	2006
349 Angela Tincher	2005
290 Ashlee Dobbe	2002
289 Ashlee Dobbe	1999

#### Walks

120 Ashlee Dobbe	1999
100 Angela Tincher	2006
93 Katie Maynard	2005
77 Katie Maynard	

#### Winning Percentage (min. 8 dec.)

.822 Angela Tincher	2007
.784 Ashlee Dobbe	
.756 Clarisa Crowell	
.743 Angela Tincher	2006
.714 Clarisa Crowell	
.700 Angela Tincher	2005

#### Lowest Opp. Batting Avg. (min. 25 IP)

.103 Angela Tincher	2007
.104 Angela Tincher	2006
.144 Ashlee Dobbe	1999
.152 Angela Tincher	2005

#### Most Strikeouts/7 Innings (min. 25 IP)

13.9 Angela Tincher	2007
13.8 Angela Tincher	2006
12.0 Angela Tincher	2005
8.5 Ashlee Dobhe	2000

#### Wins

2007
2002
2006
2005

## Losses

17 Michelle Johnson	1998
16 Jennie Kallio	1996
13 Ashlee Dobbe	2002
13 Tina Diamond	1996
13 Rachel Pacheco	2003
13 Katie Maynard	2004
13 Katie Maynard	2005
-	

#### **Most Games Started** 4

44 Ashlee Dobbe	
43 Angela Tincher	2007
41 Ashlee Dobbe	
33 Angela Tincher	2006
24 M <sup>2</sup> L II 7 L	1000
31 Michelle Johnson	

#### **Innings Pitched**

311.2 Angela Tincher	2007
283.0 Ashlee Dobbe	
256.1 Angela Tincher	2006
251.0 Ashlee Dobbe	

#### Appearances

49 Angela Tincher	2007
47 Michelle Johnson	
46 Ashlee Dobbe	
46 Ashlee Dobbe	
45 Angela Tincher	2006

#### **Relief Appearances**

16 Michelle Johnson	
15 Heather McKenzie	
15 Rachel Pacheco	
14 Karie Morrison	2004
12 Katie Maynard	
	2005

#### Saves

3 Angela Tincher	2007
3 Angela Tincher	2005
3 Angela Tincher	2006
2 Five players (last: Heather Lowry)	2007

#### **Complete Games**


34 Ashlee Dobbe	
33 Ashlee Dobbe	2002
28 Angela Tincher	2006
25 Michelle Johnson	1998

#### Shutouts

23 Angela Tincher	2007
17 Ashlee Dobbe	1999
13 Ashlee Dobbe	2002
12 Clarisa Crowell	1999

٠	Perfect	Games
-	renect	oames

• re	field dames	
1.	Ashlee Dobbe vs. St. Bonaventure	W, 10-0 (5)
	5/7/00; Blacksburg, VA	
2.	Ashlee Dobbe vs. Hofstra	W, 6-0
	3/10/02; Plant City, FL	
3.	Katie Maynard vs. Liberty	W, 3-0
	5/9/04; Blacksburg, VA	
4.	Angela Tincher vs. Lehigh	W, 4-0
	2/23/07; Columbus, GA	
5.	Angela Tincher vs. Florida State	W, 1-0 (8)
	3/24/07; Tallahassee, FL	
• No	o-Hitters	
1.	Ashlee Dobbe vs. Brown	W, 1-0
	3/26/99; Richmond, VA	
2.	Clarisa Crowell vs. Boston College	W, 2-0
	3/27/99; Richmond, VA	
3.	Clarisa Crowell vs. La Salle	W, 6-0
	4/18/99; Philadelphia, PA	
4.	Clarisa Crowell vs. Greensboro	W, 1-0
	4/21/99; Blacksburg, VA	
5.	Ashlee Dobbe vs. La Salle	W, 8-0 (5)
	4/29/00; Blacksburg, VA	
6.	Ashlee Dobbe vs. Dayton	W, 4-0
	5/11/00; Amherst, MA	
7.	Catherine Gilliam vs. Cornell	W, 2-0
_	3/2/01; Virginia Beach, VA	
8.	A. Dobbe/N. Smith vs. Winthrop	W, 6-0
	2/24/02; Rock Hill, SC	



#### Wild Pitches

33 Angela Tincher	2006
31Jennie Kallio	1996
22 Angela Tincher	2005
21 Ashlee Dobbe	
16 Angela Tincher	2007
-	

#### Hit Batters

33 Angela Tincher	2007
22 Katie Maynard	2005
19 Angela Tincher	2006
15 Katie Maynard	
14Jennie Kallio	
14Katie Maynard	
-	

Bold indicates player active in 2008

## **NO-HITTERS & PERFECT GAMES**

	9.	Clarisa Crowell vs. Providence	W, 3-0
		3/24/02; Providence, RI	
	10.	Ashlee Dobbe vs. Gardner-Webb	W, 8-0 (5)
)		3/29/02; Blacksburg, VA	
	11.	Ashlee Dobbe vs. Tennessee	W, 6-0
)	4.0	4/17/02; Bristol, TN	
	12.	Ashlee Dobbe vs. Pittsburgh	W, 4-0
)	10	4/21/02; Pittsburgh, PA	1 0 1
	13.	K. Maynard/R. Pacheco vs. Liberty	L, 0-1
	1/	4/2/03; Lynchburg, VA Katie Maynard vs. Providence	W 1 0 (9)
	14.	4/23/04; Providence, RI	W, 1-0 (8)
	15	A. Tincher/K. Morrison vs. St. Bona.	W, 8-0 (5)
'	15.	3/19/05; Blacksburg, VA	W, 0-0 (5)
,	16.	Angela Tincher vs. Maryland	W, 5-0
	101	3/25/05; Blacksburg, VA	, 5 0
	17.	Angela Tincher vs. Furman	W, 8-0 (6)
		2/12/06; Greenville, SC	,
)	18.	Angela Tincher vs. Radford	W, 3-2 (9)
		3/1/06; Blacksburg, VA	
	19.	Angela Tincher vs. Virginia	W, 4-1
		3/18/06; Blacksburg, VA	
)	20.	Angela Tincher vs. UNC Greensboro	W, 2-0
		4/25/06; Greensboro, NC	
)	21.	Angela Tincher vs. Fordham	W, 5-0
		3/8/07; Clearwater, FL	
)	22.	Angela Tincher vs. Ohio State	W, 2-0
		3/11/07; Clearwater, FL	
	23.	Angela Tincher vs. Canisius	W, 5-0
		5/18/07; Columbus, OH	



## HITTING

#### **Games Played**

252Bronwyn Blair	1998-01
250 Michelle Meadows	1997-00
247 Kara Krumhardt	1997-00
243 Clarisa Crowell	1999-02
239 Laura Flowers	1997-00
235 Megan Evans	2002-05
233 Ali Verbage	1998-01
229 Kelly Brown	2003-06

#### Batting Avg. (min. 150 at-bats)


.347 Michelle Meadows	1997-00
.333 Kelly Brown	2003-06
.316 Jennifer McKibben	1997-98
.316 Megan Evans	2002-05
.315 Callie Rhodes	2003-07
.309 Shanel Garofalo	2001-04
.308 Kara Krumhardt	1997-00

#### At-Bats

842Bronwyn Blair	1998-01
778 Kelly Brown	2003-06
763 Kara Krumhardt	1997-00
732Michelle Meadows	1997-00
691Clarisa Crowell	1999-02
675 Carmen Farmer	2000-03
670 Megan Evans	2003-05
657 Shanel Garofalo	2001-04

#### Hits

259 Kelly Brown	2003-06
254 Michelle Meadows	1997-00
250 Bronwyn Blair	1998-01
235 Kara Krumhardt	1997-00
212 Megan Evans	2003-05
203 Shanel Garofalo	2001-04
200 Clarisa Crowell	1999-02
196 Carmen Farmer	2000-03



#### Doubles

48Michelle Meadows	1997-00
47 Kelly Brown	2003-06
44 Megan Evans	2002-05
44 Kara Krumhardt	1997-00
42 Carmen Farmer	2000-03
41Bronwyn Blair	1998-01
41Shanel Garofalo	2001-04
35 Clarisa Crowell	1999-02
31Laura Flowers	1997-00

#### Triples

12 Bronwyn Blair	1998-01
8 Melissa Sanderson	1996
8 Carmen Farmer	2000-03
8 Michelle Meadows	1997-00
7 Kelly Brown	2003-06
6 Terri Garland	1996-97
6 Kara Krumhardt	1997-00
5 Ali Verbage	1998-01
5 Clarisa Crowell	1999-02
5 Christine Trunnell	1996-98

#### Home Runs

50 Megan Evans	2002-05
22Stephanie Savre	2005-present
21Ali Verbage	1998-01
19 Shanel Garofalo	2001-04
18 Caroline Stolle	2005-present
16 Tiffany Hurt	1000 00
10 initially marchines	1999-02
16 Clarisa Crowell	
5	1999-02

#### **Runs Batted In**

161 Megan Evans	2002-05
131 Michelle Meadows	1997-00
120Shanel Garofalo	2001-04
116 Ali Verbage	1998-01
115Kara Krumhardt	1997-00
103Clarisa Crowell	1999-02

#### Slugging Pct. (min. 150 AB)

.609 Megan Evans	2002-05
.488 Michelle Meadows	1997-00
.484 Stephanie Savre	2005-present
.481 Amy Voorhees	2001-02
.467 Shanel Garofalo	2001-04
.456 Jennifer McKibben	1997-98

#### **Total Bases**

408 Megan Evans	2002-05
357 Michelle Meadows	1997-00
351Bronwyn Blair	1998-01
336 Kara Krumhardt	1997-00
326 Kelly Brown	2003-06
307 Shanel Garofalo	2001-04
293Clarisa Crowell	1999-02

#### Walks

121 Megan Evans	2002-05
91Michelle Meadows	1997-00
86 Mindi Wylie	2001-04
77 Stephanie Savre	2005-present
77 Kelly Brown	2003-06
77 Carmen Farmer	2000-03
71Clarisa Crowell	1999-02
68 Laura Flowers	1997-00



#### Strikeouts

190 Ali Verbage	1998-01
137 Sarah Prosise	2002-05
137 Megan Evans	2002-05
133 Laura Flowers	1997-00
127 Tiffany Hurt	1999-02
123 Mindi Wylie	2001-04
108 Caroline Stolle	-present
108 Carmen Farmer	2000-03

#### Stolen Bases

<ol> <li>113 Callie Rhodes</li> <li>67 Kelly Brown</li> <li>52 Bronwyn Blair</li> <li>36 Dawn Medina</li> <li>26 Mary Lowzinski</li> <li>24 Jenna Rhodes</li> <li>18 Terri Garland</li> </ol>	
15 Carmen Farmer	2000-03

#### **Runs Scored**

151 Bronwyn Blair 1998-	01
147 Kelly Brown 2003-	06
135 Carmen Farmer 2000-	03
129 Kara Krumhardt 1997-	00
122 Michelle Meadows 1997-	00
117 Megan Evans 2002-	05
104Clarisa Crowell 1999-	02
102Callie Rhodes 2003-	07
96 Shanel Garofalo 2001-	04

#### **Times Hit By Pitch**

1	.6 Shanel Garofalo	2001-04
1	5Ali Verbage	1998-01
1	.3 Kathleen Jones	2003-05
1	2 Bronwyn Blair	1998-01
1	2 Clarisa Crowell	1999-02
1	1 Erin Ota 2006	-present
1	.0 Carmen Farmer	2000-03
1	.0Megan Evans	2003-05

Bold indicates player active in 2008

## CARIEER LEADERS

### PITCHING

#### Lowest Earned Run Avg. (min. 150 IP)

0.84Angela Tincher	2005-present
1.36Ashlee Dobbe	1999-02
1.39Clarisa Crowell	1999-02
2.65Michelle Johnson	1997-98
2.79Rachel Pacheco	2003-04
3.17Katie Maynard	2003-06

#### Strikeouts

1,470 Angela Tincher	2005-present
926Ashlee Dobbe	1999-02
650Katie Maynard	2003-06
475Clarisa Crowell	1999-02
143Rachel Pacheco	2003-04
120Michelle Johnson	1997-98
102Jennie Kallio	1996-97
101Karie Morrison	2004-07

#### Strikeouts/7 Innings (min. 150 IP)

13.3Angela Tincher	2005-present
7.5Ashlee Dobbe	1999-02
6.6Katie Maynard	2003-06
5.4Clarisa Crowell	
4.1Karie Morrison	2004-07
4.0Rachel Pacheco	2003-04

#### Walks

IKS	
316Katie Maynard	2003-06
293Ashlee Dobbe	1999-02
239Angela Tincher	. 2005-present
134Clarisa Crowell	1999-02
80Jennie Kallio	1996-97
77Karie Morrison	2004-07
77Michelle Johnson	1997-98
77Rachel Pacheco	2003-04



#### Highest Winning Pct. (min. 16 dec.)

.773Angela Tincher	2005-present
.722Clarisa Crowell	1999-02
.694Ashlee Dobbe	1999-02
.636Karie Morrison	2004-07
.563Heather Lowry	2007-present
.538Katie Maynard	2003-06
.525Rachel Pacheco	2003-04

#### Wins

93Ashlee Dobbe 19	99-02
85 Angela Tincher 2005-pi	resent
65Clarisa Crowell 19	99-02
57Katie Maynard 20	003-06
30 Michelle Johnson 19	97-98
21Rachel Pacheco 20	03-04
14Karie Morrison 20	04-07
12Jennie Kallio 19	96-97

#### Losses

49Katie Maynard	2003-06
41 Ashlee Dobbe	1999-02
28 Michelle Johnson	1997-98
26Jennie Kallio	1006-07
25Angela Tincher	
	2005-present

#### Starts

132Ashlee Dobbe	1999-02
106 Angela Tincher	2005-present
104Katie Maynard	2003-06
87Clarisa Crowell	1999-02
49Michelle Johnson	1997-98
37Rachel Pacheco	2003-04
37Jennie Kallio	1996-97

#### **Innings Pitched**

863.2 Ashlee Dobbe	1999-02
772.1 Angela Tincher	2005-present
689.0Katie Maynard	2003-06
614.0Clarisa Crowell	1999-02
343.0 Michelle Johnson	1997-98
250.2Rachel Pacheco	2003-04
234.0Jennie Kallio	1996-97
170.2 Karie Morrison	2004-07
154.2Allison Weist	1997-98

#### Appearances

152Ashlee Dobbe	1999-02
138Katie Maynard	2003-06
130 Angela Tincher 200	5-present
106Clarisa Crowell	1999-02
75Michelle Johnson	1997-98

#### **Relief Appearances**

34Katie Maynard	2003-06
29Karie Morrison	2004-07
24 Angela Tincher 2005	-present
23Michelle Johnson	1997-98
23Ashlee Dobbe	1999-02
21Rachel Pacheco	2003-04
19 Clarisa Crowell	. 1999-02

#### Saves

9Angela Tincher	2005-present
4Katie Maynard	2003-06



#### **Complete Games**

111Ashlee Dobbe	1999-02
87Angela Tincher	2005-present
63Katie Maynard	2003-06
62Clarisa Crowell	1999-02
37Michelle Johnson	1997-98
27Karie Morrison	2004-07
21Jennie Kallio	1996-97

#### Shutouts

47Ashlee Dobbe	1999-02
37Angela Tincher	005-present
26Clarisa Crowell	1999-02

#### **Combined Shutouts**

11Ashlee Dobbe	1999-02
8Clarisa Crowell	1999-02
7Karie Morrison	2004-07
5Natalie Smith	2002

#### **Batters Faced**

3,472Ashlee Dobbe	1999-02
3,108Katie Maynard	2003-06
2,961 Angela Tincher 2005	-present

#### FIELDING

#### Most Chances

1,804Laura Flowers	1997-00
1,584Mindi Wylie	2001-04
1,235 Megan Evans	2002-05

#### **Most Putouts**

1,693Laura Flowers	1997-00
1,463Mindi Wylie	2001-04
1,089 Megan Evans	2002-05

#### **Most Assists**

1051 11551515	
644Kara Krumhardt	. 1997-00
440Carmen Farmer	. 2000-03
408 Michelle Meadows	. 1997-00

Bold indicates player active in 2008

#### <u>OKIE S</u> CORED CORRELE

#### 1996

Record 16-32 / Atlantic 10 6-10 **Coach** Scot Thomas

Feb.	22	at Carson-Newman	L	0-10 (5)
		at Carson-Newman	Ē	0-3
Mar.	1	LIBERTY	Ē	1-6
	-	LIBERTY	Ē	0-3
	3	vs. North Carolina <sup>1</sup>	Ĺ	1-18 (5)
	5	at Coastal Carolina 1	Ĺ	0-8 (6)
	12	at Winthrop	L	3-5
	12	at Winthrop	L	3-6
	15	vs. MdEastern Shore <sup>2</sup>	Ŵ	9-1 (5)
	15	vs. UMass-Lowell <sup>2</sup>	Ŵ	5-1 (5) 5-4
	16	vs. UMass-Lowell <sup>2</sup>	L	12-14
	18	CORNELL	L	12-14
	10	CORNELL	Ŵ	1-3 4-0
	22	vs. Wagner <sup>3</sup>	Ŵ	4-0 7-6
	22	at Radford <sup>3</sup>	L	7-0 1-4
		vs. Bucknell <sup>3</sup>	L	
				1-9 (6)
		vs. Davis & Elkins <sup>3</sup>	w	13-4 (5)
	23	vs. Liberty <sup>3</sup>	L	1-6
	24	FORDHAM *	W	6-5
		FORDHAM *	W	7-4
	30	at Dayton *	W	9-6
		at Dayton *	W	6-5
	31	ST. BONAVENTURE *	W	2-1 (10)
		ST. BONAVENTURE *	W	6-1
Apr.	2	N. CAROLINA A&T	W	9-1 (5)
		N. CAROLINA A&T	W	6-5
	4	at Liberty	L	1-8
		at Liberty	L	0-3 (6)
	6	MASSACHUSETTS *	L	1-10 (5)
		MASSACHUSETTS *	L	0-16 (5)
	7	RHODE ISLAND *	L	2-7
		RHODE ISLAND *	L	4-7
	10	at Marshall	L	2-3
		at Marshall	L	0-3
	11	RADFORD	L	6-7 (8)
		RADFORD	L	2-11 (5)
	15	MILLIGAN	L	4-10
		MILLIGAN	L	2-10
	17	HAMPTON	L	4-7
		HAMPTON	W	4-1
	20	at St. Joseph's *	L	1-6
		at St. Joseph's *	L	1-9 (5)
	21	at Temple *	L	0-1
		at Temple *	L	0-1
	24	LYNCHBURG	W	10-5
		LYNCHBURG	W	9-1 (5)
	27	LA SALLE *	L	3-6
		LA SALLE *	Ē	1-9
			-	

Home games in ALL CAPS

\* - indicates Atlantic 10 game

- <sup>1</sup> Coastal Carolina Tournament at Conway, S.C.
- <sup>2</sup> Tidewater Classic at Hampton, Va.
- <sup>3</sup> Radford Invitational at Salem, Va.

#### 1997 Record 24-32 / Atlantic 10 8-8 **Coach** Scot Thomas

Feb.	26	at UNC Charlotte	W	12-3 (6)
		at UNC Charlotte	L	0-9 (5)
Mar.	3	vs. Holy Family <sup>1</sup>	W	10-4 (6)
		vs. Holy Cross 1	L	2-5
	4	vs. Monmouth 1	W	5-4 (8)
		vs. Villanova 1	W	3-2
	6	vs. Grand Valley 1	W	9-5
		vs. Holy Cross 1	W	4-2
	7	vs. Northwood 1	W	3-2
		vs. Gannon 1	L	1-3
	8	vs. Monmouth 1	L	0-3

12       at Liberty       W       2-7         at Liberty       W       4-0         13       GEORGE MASON       L       6-7 (8)         GEORGE MASON       L       3-4         15       at Maryland       L       2-7         at Maryland       L       2-7         at La Salle *       L       0-7         at La Salle *       W       2-1 (8)         21       vs. Akron ²       L       2-5         vs. Maine ²       L       3-6         22       vs. Coastal Carolina ²       L       2-6         vs. Kordham * ³       W       7-5         vs. Fordham * ³       W       7-5         vs. SW Missouri 4       L       1-7         vs. SW Louisiana 4       L       2-11 (5)         Apr.       LIBERTY       W       5-7         LIBERTY       U       2-6         DAYTON *       W       9-1 (5)         DAYTON *       W       9-1 (5)         DAYTON *       W       9-1 (5)         DAYTON *       W       9-1 (6)         6       at St. Bonaventure *       L       1-24         8       MARSHALL <th>1</th> <th></th> <th></th> <th>2 2 (0)</th>	1			2 2 (0)
at Liberty       W       4-C         13       GEORGE MASON       L       6-7 (8         GEORGE MASON       L       3-4         15       at Maryland       L       2-7         at Maryland       L       4-12 (5)         16       at La Salle *       L       0-7         at La Salle *       W       2-1 (8)         21       vs. Akron 2       L       2-5         vs. Maine 2       L       3-6         22       vs. Coastal Carolina 2       L       2-1 (8)         24       vs. Fordham * 3       W       7-5         vs. Fordham * 3       W       7-5         vs. SW Missouri 4       L       1-1-6         vs. SW Louisiana 4       L       2-11 (5)         Apr.       LIBERTY       W       5-7         LIBERTY       W       2-6         4       DAYTON *       W       9-1 (5)         DAYTON *       W       9-1 (5)         DAYTON *       W       15-7 (6)         6       at St. Bonaventure *       L       1-2         4       DAYTON *       W       9-1 (5)         DAYTON *       W       9-1 (6)	10			2-3 (8)
13       GEORGE MASON       L       6-7 (8         GEORGE MASON       L       3-4         15       at Maryland       L       2-7         at Maryland       L       4-12 (5)         16       at La Salle *       L       0-7         at La Salle *       W       2-1 (8)         21       vs. Akron ²       L       2-7         vs. Maine ²       L       3-6         22       vs. Coastal Carolina ²       L       2-7         vs. Maine ²       L       3-11 (6)         24       vs. Fordham * ³       W       7-3         vs. SW Aissouri 4       L       1-13         vs. SW Louisiana 4       L       2-11 (5)         Apr.       LIBERTY       W       5-7         LIBERTY       L       2-6         4       DAYTON *       W       9-1 (5)         DAYTON *       W       15-7 (6)       6         6       at St. Bonaventure *       L       1-2         4       DAYTON *       W       15-7 (6)         6       at St. Bonaventure *       L       1-2         4       DAYTON *       W       15-7 (6)	12	5		
GEORGE MASON         L         34           15         at Maryland         L         2-7           at Maryland         L         4-12 (5)           16         at La Salle *         L         0-7           at La Salle *         W         2-1 (8)           21         vs. Akron <sup>2</sup> L         2-5           vs. Maine <sup>2</sup> L         3-11 (6)           22         vs. Coastal Carolina <sup>2</sup> L         3-11 (6)           24         vs. Fordham * <sup>3</sup> W         7-3           vs. Fordham * <sup>3</sup> W         7-3         2-4           vs. Fordham * <sup>3</sup> W         7-3         2-4           vs. SW Missouri <sup>4</sup> L         1-3         3-11 (6)           24         vs. Fordham * <sup>3</sup> W         7-3           28         vs. SW Missouri <sup>4</sup> L         1-3           vs. SW Louisiana <sup>4</sup> L         2-11 (5)           Apr.         1         LIBERTY         W         2-4           LIBERTY         L         2-4         A-47         at St. Bonaventure *         W         4-4           3         at Rode Island *         L         1-5         <	12			
15       at Maryland       L       2-7         at Maryland       L       4-12 (5)         16       at La Salle *       L       0-7         at La Salle *       W       2-1 (8)         21       vs. Akron 2       L       2-5         vs. Maine 2       L       3-62         22       vs. Coastal Carolina 2       L       3-61         22       vs. Cordham * 3       W       7-7         vs. Fordham * 3       W       7-7         vs. Fordham * 3       W       7-7         vs. SW Missouri 4       L       1-7         vs. SW Missouri 4       L       3-7         vs. SW Louisiana 4       L       2-7         4       DAYTON *       L       3-7         29       at Georgia Southern 4       L       3-7         vs. SW Louisiana 4       L       2-71 (5)         LIBERTY       L       2-7         LIBERTY       L       2-7         LIBERTY       L       2-7         LIBERTY       L       2-7         4       DAYTON *       W       9-1 (5)         DAYTON *       W       15-7 (6)         6 <td>15</td> <td></td> <td></td> <td>• • •</td>	15			• • •
at Maryland       L       4-12 (5         16       at La Salle *       L       0-7         at La Salle *       W       2-1 (8         21       vs. Akron 2       L       2-5         vs. Maine 2       L       3-6         22       vs. Coastal Carolina 2       L       2-6         vs. Maine 2       L       3-6         22       vs. Coastal Carolina 2       L       2-6         vs. Maine 2       L       3-11 (6         24       vs. Fordham * 3       W       7-7         28       vs. SW Missouri 4       L       1-15         vs. Fordham * 3       W       7-7         28       vs. SW Louisiana 4       L       2-11 (5         Apr.       1       LIBERTY       W       5-7         LIBERTY       L       2-6       4       DAYTON *       W       9-1 (5         DAYTON *       W       15-7 (6       6       at St. Bonaventure *       L       1-2         4       DAYTON *       W       15-7 (6       6       at St. Bonaventure *       L       1-2         5       DAYTON *       W       15-7 (6       6       at St. Bonaventure *	15			
16       at La Salle *       L       0-7         at La Salle *       W       2-1 (8)         21       vs. Akron ²       L       2-5         vs. Maine ²       L       3-6         22       vs. Coastal Carolina ²       L       3-7         22       vs. Coastal Carolina ²       L       3-6         24       vs. Fordham * ³       W       7-7         24       vs. Fordham * ³       W       7-7         28       vs. Sordham * ³       W       7-7         28       vs. SW Missouri 4       L       1-7         vs. SW Louisiana 4       L       2-11 (5)         29       at Georgia Southern 4       L       3-4         vs. SW Louisiana 4       L       2-11 (5)         Apr.       1       LIBERTY       W       5-7         LIBERTY       L       2-6       6       at St. Bonaventure *       W       15         DAYTON *       W       15-7 (6       6       at St. Bonaventure *       W       4-7         at Rhode Island *       L       1-7       2       4       MARSHALL       W       8-7         12       at Rhode Island *       L       1-	15	5		
at La Salle *       W       2-1 (8         21       vs. Akron <sup>2</sup> L       2-4         vs. Maine <sup>2</sup> L       3-4         22       vs. Coastal Carolina <sup>2</sup> L       2-5         vs. Koine <sup>2</sup> L       3-11 (6         24       vs. Fordham * <sup>3</sup> W       7-5         vs. Fordham * <sup>3</sup> W       7-5         vs. Fordham * <sup>3</sup> W       7-5         vs. SW Missouri <sup>4</sup> L       8-5         29       at Georgia Southern <sup>4</sup> L         vs. SW Louisiana <sup>4</sup> L       2-11 (5         Apr.       1       LIBERTY       W         LIBERTY       L       2-6         DAYTON *       W       9-1 (5         DAYTON *       W       15-7 (6         6       at St. Bonaventure *       W       4-2         at St. Bonaventure *       L       1-2         8       MARSHALL       W       8-7         12       at Rhode Island *       L       1-5         at Massachusetts *       L       0-8 (5)       1         13       at Massachusetts *       L       0-6         15       RADFORD </td <td>16</td> <td>5</td> <td></td> <td>• • •</td>	16	5		• • •
21       vs. Akron <sup>2</sup> L       2-4         vs. Maine <sup>2</sup> L       3-6         22       vs. Coastal Carolina <sup>2</sup> L       2-5         vs. Maine <sup>2</sup> L       3-11 (6         24       vs. Fordham * <sup>3</sup> W       7-3         vs. Fordham * <sup>3</sup> W       7-3         vs. Fordham * <sup>3</sup> W       7-3         vs. SW Missouri <sup>4</sup> L       8-5         29       at Georgia Southern <sup>4</sup> L         vs. SW Louisiana <sup>4</sup> L       2-11 (5         Apr.       LIBERTY       W       5-7         LIBERTY       L       2-6         DAYTON *       W       9-1 (5         DAYTON *       W       9-1 (5         DAYTON *       W       15-7 (6         6       at St. Bonaventure *       L       1-2         at MASHALL       W       8-7         12       at Rhode Island *       L       1-5         13       at Massachusetts *       L       0-8 (5)         at Massachusetts *       L       0-6       1-5         RADFORD       L       0-3       1-5         RADFORD       L       <	10		_	
vs. Maine <sup>2</sup> L         3-6           22         vs. Coastal Carolina <sup>2</sup> L         2-5           vs. Maine <sup>2</sup> L         3-11 (6           24         vs. Fordham * <sup>3</sup> W         7-5           vs. Fordham * <sup>3</sup> W         7-5           vs. SW Missouri <sup>4</sup> L         16           vs. SW Missouri <sup>4</sup> L         3-4           vs. SW Louisiana <sup>4</sup> L         2-11 (5           Apr.         1         LIBERTY         W         5-5           LIBERTY         L         2-6         4         DAYTON *         W         9-1 (5           Apr.         1         LIBERTY         L         2-6         4         DAYTON *         W         9-1 (5           Apr.         1         LIBERTY         L         2-6         4         DAYTON *         W         9-1 (5           Apr.         1         L         BARSHALL         W         8-7         15           8         MARSHALL         W         8-7         15         at Massachusetts *         L         0-6           12         at Rhode Island *         L         0-7         15         RADFORD <t< td=""><td>21</td><td></td><td></td><td></td></t<>	21			
22       vs. Coastal Carolina <sup>2</sup> L       2-4         vs. Maine <sup>2</sup> L       3-11 (6)         24       vs. Fordham * <sup>3</sup> W       7-2         vs. Fordham * <sup>3</sup> W       7-2         vs. Fordham * <sup>3</sup> W       7-2         vs. So SW Missouri <sup>4</sup> L       1-3         vs. SW Louisiana <sup>4</sup> L       8-2         at Georgia Southern <sup>4</sup> L       3-4         vs. SW Louisiana <sup>4</sup> L       2-11 (5)         Apr.       1       LIBERTY       W       5-7         LIBERTY       L       2-6       4       DAYTON *       W       9-1 (5)         DAYTON *       W       15-7 (6)       6       at St. Bonaventure *       L       1-7         at St. Bonaventure *       L       1-7       1-7       6       at St. Bonaventure *       L       1-7         at Rhode Island *       L       1-7       1-7       8       MARSHALL       W       8-7         12       at Rhode Island *       L       1-7       1-7       1-7       1-7       1-7         13       at Massachusetts *       L       0-8       1-7       1-7       1-7	21			
vs. Maine <sup>2</sup> L         3-11 (6           24         vs. Fordham * <sup>3</sup> W         7-3           vs. Fordham * <sup>3</sup> W         7-3           28         vs. SW Missouri <sup>4</sup> L         1-3           vs. SW Missouri <sup>4</sup> L         1-3         -4           vs. SW Lousiana <sup>4</sup> L         2-4         -4           29         at Georgia Southern <sup>4</sup> L         2-11 (5           Apr.         1         LIBERTY         W         5-7           LIBERTY         L         2-6         -4         DAYTON *         W         9-1 (5           DAYTON *         W         15-7 (6         6         at St. Bonaventure *         W         4-7           4         DAYTON *         W         15-7 (6         6         at St. Bonaventure *         L         1-7           8         MARSHALL         W         8-7         -4         -4         -4           12         at Rhode Island *         L         1-7         -4         -4         -4           13         at Massachusetts *         L         0-8         -5         -4           14         Massachusetts *         L	22			
24       vs. Fordham * <sup>3</sup> W       7-2         vs. Fordham * <sup>3</sup> W       7-2         vs. Fordham * <sup>3</sup> W       7-2         28       vs. SW Missouri <sup>4</sup> L       1-2         vs. Maryland <sup>4</sup> L       8-6         29       at Georgia Southern <sup>4</sup> L       3-4         vs. SW Louisiana <sup>4</sup> L       2-11 (5)         Apr.       1       LIBERTY       W       5-7         LIBERTY       W       9-1 (5)       DAYTON *       W       9-1 (5)         DAYTON *       W       15-7 (6)       6       at St. Bonaventure *       L       1-2         4       DAYTON *       W       15-7 (6)       6       at St. Bonaventure *       L       1-2         8       MARSHALL       W       8-7       12       at Rhode Island *       L       1-2         12       at Rhode Island *       L       1-2       1-2       14       14       3-4         13       at Massachusetts *       L       0-8 (5)       1-2       14       3-4         RADFORD       L       0-3       1-3       10-6       14       10-6         16       WIN	22			
vs. Fordham * <sup>3</sup> W         7-3           28         vs. SW Missouri <sup>4</sup> L         1-3           vs. Maryland <sup>4</sup> L         8-9           29         at Georgia Southern <sup>4</sup> L         8-9           29         at Georgia Southern <sup>4</sup> L         3-4           vs. SW Louisiana <sup>4</sup> L         2-11 (5)           Apr.         1         LIBERTY         W         5-7           LIBERTY         L         2-6         4         DAYTON *         W         9-1 (5)           DAYTON *         W         15-7 (6)         6         at St. Bonaventure *         W         4-7           4         DAYTON *         W         15-7 (6)         6         at St. Bonaventure *         L         1-4           8         MARSHALL         W         8-7         14         14         14           8         MARSHALL         W         8-7         14         14         14           12         at Rhode Island *         L         1-4         14         14         14           13         at Massachusetts *         L         0-8         15         at Mosto Canolina A         10-6	24			
28       vs. SW Missouri <sup>4</sup> L       1-5         vs. Maryland <sup>4</sup> L       8-9         29       at Georgia Southern <sup>4</sup> L       3-4         vs. SW Louisiana <sup>4</sup> L       2-11 (5         Apr.       1       LIBERTY       W       5-7         LIBERTY       L       2-20       4       DAYTON *       W       9-1 (5         DAYTON *       W       9-1 (5       DAYTON *       W       15-7 (6         6       at St. Bonaventure *       W       4-7       at St. Bonaventure *       U       1-74         8       MARSHALL       W       8-7       1-74       1-74       1-74         12       at Rhode Island *       L       1-74       1-74       1-74         13       at Massachusetts *       L       0-8 (5)       1-74       1-74         13       at Massachusetts *       L       0-8 (5)       1-74       1-74         14       Massachusetts *       L       0-8 (5)       1-74       1-74         13       at Massachusetts *       L       0-8 (5)       1-74       1-74         16       WINTHROP       L       0-45       1-74       1-74	24			
vs. Maryland <sup>4</sup> L         8-5           29         at Georgia Southern <sup>4</sup> L         3-4           vs. SW Louisiana <sup>4</sup> L         2-11 (5)           Apr.         1         LIBERTY         W         5-7           LIBERTY         L         2-60         2-11 (5)           Apr.         1         LIBERTY         L         2-6           4         DAYTON *         W         9-1 (5)         0           DAYTON *         W         9-1 (5)         0         4         2           6         at St. Bonaventure *         W         4-7         4         4           at St. Bonaventure *         L         1-7         6         4         5           12         at Rhode Island *         L         1-7         6         4         14           13         at Massachusetts *         L         0-8 (5)         6         14         14           13         at Massachusetts *         L         0-6         15         RADFORD         L         0-2           16         WINTHROP         W         0-6         14         24         0         24         0         24         24	20			
29       at Georgia Southern <sup>4</sup> L       3-4         vs. SW Louisiana <sup>4</sup> L       2-11 (5)         Apr.       1       LIBERTY       W       5-7         LIBERTY       L       2-11 (5)       2-11 (5)         4       DAYTON *       W       9-1 (5)         DAYTON *       W       9-1 (5)       2-6         4       DAYTON *       W       9-1 (5)         DAYTON *       W       9-1 (5)       2-6         6       at St. Bonaventure *       W       4-7         at St. Bonaventure *       L       1-7         8       MARSHALL       W       8-7         12       at Rhode Island *       L       1-7         13       at Massachusetts *       L       0-8 (5)         14       Massachusetts *       L       0-8 (5)         15       RADFORD       L       0-17         RADFORD       L       0-17         RADFORD       L       0-26         16       WINTHROP       W       3-4         CAMPBELL       W       8-7         22       at North Carolina A&T       W       8-0 (6)         24 <t< td=""><td>20</td><td></td><td></td><td></td></t<>	20			
vs. SW Louisiana 4       L       2-11 (5)         Apr.       1       LIBERTY       W       5-2         LIBERTY       L       2-6         4       DAYTON *       W       9-1 (5)         DAYTON *       W       15-7 (6)         6       at St. Bonaventure *       W       4-2         at St. Bonaventure *       L       1-2         8       MARSHALL       W       8-2         12       at Rhode Island *       L       1-2         13       at Massachusetts *       L       0-8 (5)         at Massachusetts *       L       0-8 (5)       1         13       at Massachusetts *       L       0-6 (10)         15       RADFORD       L       9-13         RADFORD       L       0-3       1         16       WINTHROP       L       3-4         WINTHROP       W       10-6       1         17       CAMPBELL       W       4-3         22       at North Carolina A&T       W       8-0 (6)         at North Carolina A&T       W       8-0 (6)       4-4         24       UNC GREENSBORO       L       4-4	20	5	-	
Apr.       1       LIBERTY       W       5-7         LIBERTY       L       2-6         4       DAYTON *       W       9-1 (5)         DAYTON *       W       15-7 (6)         6       at St. Bonaventure *       W       4-7         at St. Bonaventure *       L       1-7         8       MARSHALL       W       8-7         12       at Rhode Island *       L       1-7         13       at Massachusetts *       L       0-8 (5)         at Massachusetts *       L       0-8 (5)       0-9 (12)         RADFORD       L       0-12       0-12         RADFORD       L       0-26       0-12         17       CAMPBELL       W       4-26         22       at North Carolina A&T       W       8-0 (6)         at North Carolina A&T       W       4-26         24	29	5		
LIBERTY         L         2-6           4         DAYTON *         W         9-1 (5)           DAYTON *         W         15-7 (6)           6         at St. Bonaventure *         W         4-2           at St. Bonaventure *         L         1-7           8         MARSHALL         W         8-7           12         at Rhode Island *         L         1-7           13         at Rhode Island *         L         1-7           13         at Massachusetts *         L         0-8 (5)           at Massachusetts *         L         0-8 (5)           at Massachusetts *         L         0-7           15         RADFORD         L         0-7           16         WINTHROP         L         3-8           WINTHROP         W         10-6           17         CAMPBELL         W         4-7           CAMPBELL         W         8-0 (6)           at North Carolina A&T         W         8-0 (6)           at North Carolina A&T         W         4-7           24         UNC GREENSBORO         L         4-7           26         TEMPLE *         L         4-5	Apr 1			• • •
4         DAYTON *         W         9-1 (5 DAYTON *           DAYTON *         W         15-7 (6           6         at St. Bonaventure *         W         4-2           at St. Bonaventure *         L         1-2           8         MARSHALL         W         8-7           12         at Rhode Island *         W         4-2           at Rhode Island *         L         1-2           13         at Massachusetts *         L         0-8 (5)           at Massachusetts *         L         0-8 (5)           at Massachusetts *         L         0-7 (6)           15         RADFORD         L         0-7 (7)           RADFORD         L         0-7 (7)         0-40           MINTHROP         W         10-6         17           CAMPBELL         W         4-2         24           CAMPBELL         W         8-0 (6)         24           at North Carolina A&T         W         8-0 (6)         24           At North Carolina A&T         W         4-2         24           UNC GREENSBORO         L         4-2         4-2           26         TEMPLE *         L         4-2	Арі. 1			
DAYTON *         W         15-7 (6           6         at St. Bonaventure *         W         4-2           at St. Bonaventure *         L         1-2           8         MARSHALL         W         8-7           12         at Rhode Island *         L         1-2           13         at Rassachusetts *         L         0-8 (5)           13         at Massachusetts *         L         0-8 (5)           14         Massachusetts *         L         0-8 (5)           15         RADFORD         L         9-13           RADFORD         L         0-3         16           WINTHROP         W         10-6         17           CAMPBELL         W         4-5         24           CAMPBELL         W         8-0 (6)         24           At North Carolina A&T         W         8-0 (2)         4-0           24         UNC GREENSBORO         L         4-5           26         TEMPLE *         L         4-5           TEMPLE *         W         4-5	4			
6       at St. Bonaventure *       W       4-2         at St. Bonaventure *       L       1-2         8       MARSHALL       W       8-2         12       at Rhode Island *       W       4-2         at Rhode Island *       L       1-5         13       at Massachusetts *       L       0-8 (5)         13       at Massachusetts *       L       0-8 (5)         15       RADFORD       L       0-11         RADFORD       L       0-21         16       WINTHROP       L       3-26         WINTHROP       W       10-6         17       CAMPBELL       W       4-2         22       at North Carolina A&T       W       8-0 (6)         24       UNC GREENSBORO       L       4-2         26       TEMPLE *       L       4-2         7       TEMPLE *       W       4-2	4			
at St. Bonaventure *L1-28MARSHALLW8-712at Rhode Island *W4-7at Rhode Island *L1-513at Massachusetts *L0-8 (5)at Massachusetts *L0-8 (5)at Massachusetts *L0-715RADFORDL0-1RADFORDL0-116WINTHROPL3-8WINTHROPW10-617CAMPBELLW22at North Carolina A&TW24UNC GREENSBOROL26TEMPLE *L4-6TEMPLE *W4-74-726TEMPLE *W	6			• • •
8       MARSHALL       W       8-7         12       at Rhode Island *       W       4-7         at Rhode Island *       L       1-7         13       at Massachusetts *       L       0-8 (5)         at Massachusetts *       L       0-8 (5)         at Massachusetts *       L       0-6 (5)         at Massachusetts *       L       0-7         15       RADFORD       L       0-7         16       WINTHROP       L       3-6         WINTHROP       W       10-6         17       CAMPBELL       W       8-7         22       at North Carolina A&T       W       8-0 (6)         at North Carolina A&T       W       4-6         24       UNC GREENSBORO       L       4-7         26       TEMPLE *       L       4-6         TEMPLE *       W       4-7       4-7	0			
12       at Rhode Island *       W       4-7         at Rhode Island *       L       1-5         13       at Massachusetts *       L       0-8 (5)         at Massachusetts *       L       2-6         15       RADFORD       L       9-12         RADFORD       L       0-2         16       WINTHROP       L       3-8         WINTHROP       W       10-6         17       CAMPBELL       W       4-2         CAMPBELL       W       8-0 (6)         at North Carolina A&T       W       4-6         24       UNC GREENSBORO       L       4-5         26       TEMPLE *       L       4-5         TEMPLE *       W       4-5	•			
at Rhode Island * L 1 13 at Massachusetts * L 0-8 (5 at Massachusetts * L 2-6 15 RADFORD L 9-11 RADFORD L 0 16 WINTHROP L 3-6 WINTHROP W 10-6 17 CAMPBELL W 4 CAMPBELL W 8-7 CAMPBELL W 8-7 22 at North Carolina A&T W 8-0 (6 at North Carolina A&T W 4-6 24 UNC GREENSBORO L 4-5 26 TEMPLE * L 4-5 TEMPLE * W 4-7	-			
13       at Massachusetts *       L       0-8 (5)         at Massachusetts *       L       2-6         15       RADFORD       L       9-12         RADFORD       L       0-3         16       WINTHROP       L       3-4         WINTHROP       W       10-6         17       CAMPBELL       W       4-5         CAMPBELL       W       8-0 (6)         at North Carolina A&T       W       8-0 (6)         at North Carolina A&T       W       4-4         24       UNC GREENSBORO       L       4-5         26       TEMPLE *       L       4-5         TEMPLE *       W       4-5       4-5	12			
at Massachusetts * L 2 15 RADFORD L 9-13 RADFORD L 03 16 WINTHROP L 38 WINTHROP W 10 17 CAMPBELL W 4 22 at North Carolina A&T W 8-0 (6 at North Carolina A&T W 4 24 UNC GREENSBORO L 4 26 TEMPLE * L 4 TEMPLE * W 4	12			
15       RADFORD       L       9-13         RADFORD       L       0-3         16       WINTHROP       L       3-8         WINTHROP       W       10-6         17       CAMPBELL       W       4-3         CAMPBELL       W       8-0         22       at North Carolina A&T       W       8-0         at North Carolina A&T       W       4-4         24       UNC GREENSBORO       L       4-4         26       TEMPLE *       L       4-5         TEMPLE *       W       4-4       4-4	15			• •
RADFORDL0-316WINTHROPL3-8WINTHROPW10-617CAMPBELLW4-3CAMPBELLW8-722at North Carolina A&TW8-0 (6)at North Carolina A&TW4-624UNC GREENSBOROL4-526TEMPLE *L4-6TEMPLE *W4-7	15		-	
16WINTHROPL3-8WINTHROPW10-617CAMPBELLW4-3CAMPBELLW8-722at North Carolina A&TW8-0 (6at North Carolina A&TW4-024UNC GREENSBOROL4-526TEMPLE *L4-5TEMPLE *W4-7	15			
WINTHROPW10-617CAMPBELLW4-2CAMPBELLW8-722at North Carolina A&TW8-0 (6at North Carolina A&TW4-024UNC GREENSBOROL4-526TEMPLE *L4-5TEMPLE *W4-7	16			
17CAMPBELLW4-3CAMPBELLW8-722at North Carolina A&TW8-0 (6at North Carolina A&TW4-024UNC GREENSBOROL4-526TEMPLE *L4-5TEMPLE *W4-7	10			
CAMPBELL W 8 22 at North Carolina A&T W 8-0 (6 at North Carolina A&T W 4-0 24 UNC GREENSBORO L 4-5 26 TEMPLE * L 4-5 TEMPLE * W 4-5	17			
22     at North Carolina A&T     W     8-0 (6)       at North Carolina A&T     W     4-0       24     UNC GREENSBORO     L     4-0       26     TEMPLE *     L     4-0       TEMPLE *     W     4-0	1,			
at North Carolina A&T W 4 24 UNC GREENSBORO L 4 26 TEMPLE * L 4 TEMPLE * W 4	22			
24 UNC GREENSBORO L 4-5 26 TEMPLE * L 4-5 TEMPLE * W 4-2				• • •
26 TEMPLE * L 4-9 TEMPLE * W 4-1	24			
TEMPLE * W 4-2				4-9
	20			4-1
	28	ST. JOSEPH'S *	Ľ	0-9 (5)
	20			4-14 (6)
	30			0-17 (5)
	2-12 (5)			
Home games in ALL CAPS * - indicates Atlantic 10 game <sup>1</sup> - Ft. Myers Tournament at Ft. Myers, Fla. <sup>2</sup> - Winthrop Tournament at Rock Hill, S.C. <sup>3</sup> - at Salem, Va. <sup>4</sup> - Georgia Tech Buzz Classic at Atlanta, Ga. <sup>5</sup> - State Line Classic at Bristol, Tenn.				

#### 1998

#### Record 32-31 / Atlantic 10 8-8 (2nd) Coach Scot Thomas

Feb.	20	vs. Akron 1	W	10-5
		vs. North Carolina 1	W	3-2
	21	vs. George Mason 1	W	11-1 (5)
		vs. Georgia 1	L	3-4 (9)
		vs. Illinois-Chicago <sup>1</sup>	L	1-9 (6)
	28	vs. Tennessee Tech <sup>2</sup>	W	4-2
		vs. Saint Louis <sup>2</sup>	W	19-3 (5)
Mar.	1	vs. Northwestern State <sup>2</sup>	L	2-4
		at Georgia State <sup>2</sup>	W	7-1
		vs. Georgia Tech <sup>2</sup>	L	1-2
	5	at Campbell	L	3-5
		at Campbell	L	3-12 (5)
	8	vs. Rhode Island <sup>3</sup>	W	4-2 (6)
		vs. St. John's <sup>3</sup>	W	9-1 (6)
	10	vs. Bloomsburg <sup>3</sup>	L	2-6
		vs. Southwest State <sup>3</sup>	W	7-3 (5)
	11	vs. Yale <sup>3</sup>	W	8-0 (5)

<ul> <li>13 vs. Evansville <sup>4</sup></li> <li>at Coastal Carolina <sup>4</sup></li> <li>W</li> <li>14 vs. Evansville <sup>4</sup></li> <li>W</li> <li>at Coastal Carolina <sup>4</sup></li> <li>W</li> <li>21 vs. Northeast Louisiana <sup>5</sup></li> <li>W</li> <li>vs. Samford <sup>5</sup></li> <li>W</li> <li>vs. Providence <sup>5</sup></li> <li>L</li> <li>22 vs. Coastal Carolina <sup>5</sup></li> <li>W</li> <li>25 UNC CHARLOTTE</li> <li>W</li> <li>UNC CHARLOTTE</li> <li>UNC CHARLOTTE</li> <li>L</li> <li>28 at St. Joseph's *</li> <li>W</li> <li>at St. Joseph's *</li> <li>L</li> <li>29 at Temple *</li> <li>at Temple *</li> <li>L</li> <li>21 viRGINIA</li> <li>VIRGINIA</li> <li>VIRGINIA</li> <li>VIRGINIA</li> <li>VIRGINA</li> <li>MW</li> <li>FORDHAM *</li> <li>W</li> <li>6 LA SALLE *</li> <li>W</li> <li>10 at Dayton *</li> <li>L</li> <li>12 ST. BONAVENTURE *</li> <li>W</li> <li>15 vs. Tennessee <sup>6</sup></li> <li>L</li> <li>18 MASSACHUSETTS *</li> <li>L</li> <li>20 RHODE ISLAND *</li> <li>L</li> <li>21 at Liberty</li> <li>L</li> <li>24 RUTGERS <sup>7</sup></li> <li>L</li> <li>25 EAST CAROLINA <sup>7</sup></li> <li>W</li> <li>26 RUTGERS <sup>7</sup></li> <li>L</li> <li>27 Assachusetts <sup>8</sup></li> <li>L</li> <li>W</li> <li>3 vs. Massachusetts <sup>8</sup></li> <li>L</li> </ul>	0-
14       vs. Evansville 4       W         at Coastal Carolina 4       W         21       vs. Northeast Louisiana 5       W         vs. Samford 5       W         vs. Providence 5       L         22       vs. Coastal Carolina 5       W         25       UNC CHARLOTTE       W         UNC CHARLOTTE       L         28       at St. Joseph's *       W         at St. Joseph's *       L         29       at Temple *       L         21       viriginia       L         29       at Temple *       L         20       at Radford       L         21       at Radford       W         22       ST. BONAVENTURE *       W         23       Tennessee 6       L         24       ST. BONAVENTURE *       W         25       Vis Tennessee 6       L         20       RHODE ISLAND *       L         21       at Liberty       L         22       RUTGERS 7       L         23       At UNC Greensboro       L         24       RUTGERS 7       W         25       EAST CAROLINA 7       W         <	1-
at Coastal Carolina <sup>4</sup> W 21 vs. Northeast Louisiana <sup>5</sup> W vs. Samford <sup>5</sup> W vs. Providence <sup>5</sup> L 22 vs. Coastal Carolina <sup>5</sup> W 25 UNC CHARLOTTE W UNC CHARLOTTE L 28 at St. Joseph's * L 29 at Temple * L at Temple * L 31 VIRGINIA L VIRGINIA L Apr. 2 at Radford L at Radford W 5 FORDHAM * W FORDHAM * W 6 LA SALLE * W 10 at Dayton * L 12 ST. BONAVENTURE * W ST. BONAVENTURE * W 15 vs. Tennessee <sup>6</sup> L 18 MASSACHUSETTS * L 20 RHODE ISLAND * L 20 RHODE ISLAND * L 21 at Liberty L 24 RUTGERS <sup>7</sup> L 25 EAST CAROLINA <sup>7</sup> W 26 RUTGERS <sup>7</sup> L 27 W 27 AST CAROLINA <sup>7</sup> W 28 at UNC Greensboro L at UNC Greensboro L 31 VIRGENS <sup>8</sup> W 21 vs. Tennesset <sup>8</sup> L 20 RHODE ISLAND <sup>7</sup> W 21 At Liberty L 24 RUTGERS <sup>7</sup> L 25 EAST CAROLINA <sup>7</sup> W 26 RUTGERS <sup>7</sup> L 27 W 28 at UNC Greensboro L at UNC Greensboro L 31 VIRGENS <sup>8</sup> W	1-
<ul> <li>21 vs. Northeast Louisiana <sup>5</sup> W vs. Samford <sup>5</sup> W vs. Providence <sup>5</sup> L</li> <li>22 vs. Coastal Carolina <sup>5</sup> W</li> <li>25 UNC CHARLOTTE W UNC CHARLOTTE L</li> <li>28 at St. Joseph's * L</li> <li>29 at Temple * L</li> <li>21 VIRGINIA L</li> <li>VIRGINIA L</li> <li>VIRGINIA L</li> <li>VIRGINIA K</li> <li>VIRGINIA L</li> <li>Apr. 2 at Radford L</li> <li>at Radford K</li> <li>6 LA SALLE * W</li> <li>10 at Dayton * L</li> <li>12 ST. BONAVENTURE * W</li> <li>15 vs. Tennessee <sup>6</sup> L</li> <li>vs. Tennessee <sup>6</sup> L</li> <li>vs. Tennessee <sup>6</sup> L</li> <li>NASSACHUSETTS * L</li> <li>20 RHODE ISLAND * L</li> <li>21 At Liberty L</li> <li>22 RHODE ISLAND * W</li> <li>23 At UNC Greensboro L</li> <li>24 RUTGERS <sup>7</sup> W</li> <li>25 Kast CAROLINA <sup>7</sup> W</li> <li>26 RUTGERS <sup>7</sup> L</li> <li>25 EAST CAROLINA <sup>7</sup> W</li> <li>26 RUTGERS <sup>7</sup> L</li> <li>27 Massachusetts <sup>8</sup> L</li> <li>20 vs. Dayton <sup>8</sup> W</li> <li>vs. St. Joseph's <sup>8</sup> W</li> </ul>	5-
vs. Samford <sup>5</sup> W vs. Providence <sup>5</sup> L 22 vs. Coastal Carolina <sup>5</sup> W 25 UNC CHARLOTTE W UNC CHARLOTTE L 28 at St. Joseph's * L 29 at Temple * L at Temple * L 31 VIRGINIA L VIRGINIA L VIRGINIA L VIRGINIA L 4pr. 2 at Radford L at Radford W 5 FORDHAM * W 6 LA SALLE * W LA SALLE * W 10 at Dayton * L 31 VIST BONAVENTURE * W 57. BONAVENTURE * W 10 at Dayton * L 12 ST. BONAVENTURE * W 15 vs. Tennessee <sup>6</sup> L 18 MASSACHUSETTS * L 20 RHODE ISLAND * L RHODE ISLAND * L 24 RUIGERS <sup>7</sup> L 25 EAST CAROLINA <sup>7</sup> W 26 RUIGERS <sup>7</sup> L 25 EAST CAROLINA <sup>7</sup> W 26 RUIGERS <sup>7</sup> L 27 W 28 at UNC Greensboro L 37 W 28 at UNC Greensboro L 38 W 29 St. Joseph's <sup>8</sup> W	5-
vs. Providence <sup>5</sup> L 22 vs. Coastal Carolina <sup>5</sup> W 25 UNC CHARLOTTE W UNC CHARLOTTE L 28 at St. Joseph's * L 29 at Temple * L at Temple * L 31 VIRGINIA L VIRGINIA L VIRGINIA L 4pr. 2 at Radford L at Radford W 5 FORDHAM * W 6 LA SALLE * W LA SALLE * W 10 at Dayton * L at Dayton * L 31 VIST BONAVENTURE * W 10 at Dayton * L 12 ST. BONAVENTURE * W 15 vs. Tennessee <sup>6</sup> L vs. Tennessee <sup>6</sup> L 18 MASSACHUSETTS * L 20 RHODE ISLAND * L RHODE ISLAND * L 21 At Liberty L 24 RUTGERS <sup>7</sup> L 25 EAST CAROLINA <sup>7</sup> W 26 RUTGERS <sup>7</sup> W EAST CAROLINA A&T <sup>7</sup> W 28 at UNC Greensboro L at UNC Greensboro L 32 vs. Dayton <sup>8</sup> W vs. St. Joseph's <sup>8</sup> W	8-6 (4
22       vs. Coastal Carolina <sup>5</sup> W         25       UNC CHARLOTTE       W         UNC CHARLOTTE       L         28       at St. Joseph's *       W         at St. Joseph's *       L         29       at Temple *       L         at Temple *       L         31       VIRGINIA       L         VIRGINIA       L         Apr.       2       at Radford       W         5       FORDHAM *       W         6       LA SALLE *       W         10       at Dayton *       L         at Dayton *       L       at Dayton *         12       ST. BONAVENTURE *       W         15       vs. Tennessee <sup>6</sup> L         vs. Tennessee <sup>6</sup> L       NASSACHUSETTS *         18       MASSACHUSETTS *       L         20       RHODE ISLAND *       W         21       at Liberty       L         22       EAST CAROLINA *       W         23       at UIFGERS 7       L         24       RUTGERS 7       L         25       EAST CAROLINA AT       W         26       RUTGERS 7       L	12-4 (5
25       UNC CHARLOTTE       W         UNC CHARLOTTE       L         28       at St. Joseph's *       W         at St. Joseph's *       L         29       at Temple *       L         31       VIRGINIA       L         VIRGINIA       L         Apr.       2       at Radford         2       at Radford       L         31       VIRGINIA       L         Apr.       2       at Radford       W         5       FORDHAM *       W         6       LA SALLE *       W         10       at Dayton *       L         12       ST. BONAVENTURE *       W         15       vs. Tennessee 6       L         18       MASSACHUSETTS *       L         20       RHODE ISLAND *       W         21       at Liberty       L         24       RUTGERS 7       L         25       EAST CAROLINA 7       W         26       RUTGERS 7       L         25       EAST CAROLINA 7       W         26       RUTGERS 7       L         27       EAST CAROLINA 7       W         28<	1-
UNC CHARLOTTE L 28 at St. Joseph's * W at St. Joseph's * L 29 at Temple * L at Temple * L 31 VIRGINIA L VIRGINIA L Apr. 2 at Radford L at Radford W 5 FORDHAM * W FORDHAM * W 6 LA SALLE * W 10 at Dayton * L at Dayton * L 37. BONAVENTURE * W 57. BONAVENTURE * W 57. BONAVENTURE * W 18 MASSACHUSETTS * L MASSACHUSETTS * L 18 MASSACHUSETTS * L 18 MASSACHUSETTS * L 20 RHODE ISLAND * L 21 at Liberty L 24 RUTGERS <sup>7</sup> L 25 EAST CAROLINA <sup>7</sup> W 26 RUTGERS <sup>7</sup> W 27 AST CAROLINA A&T <sup>7</sup> W 28 at UNC Greensboro L at UNC Greensboro L May 1 vs. Massachusetts <sup>8</sup> L 2 vs. Dayton <sup>8</sup> W vs. St. Joseph's <sup>8</sup> W	6-5 (6
28       at St. Joseph's *       W         at St. Joseph's *       L         29       at Temple *       L         at Temple *       L         31       VIRGINIA       L         VIRGINIA       L         Apr.       2       at Radford       L         at Radford       L       at Radford       W         5       FORDHAM *       W       W         6       LA SALLE *       W       L         10       at Dayton *       L       L         12       ST. BONAVENTURE *       W         5T. BONAVENTURE *       W       ST. BONAVENTURE *       W         15       vs. Tennessee 6       L       vs. Tennessee 6       L         18       MASSACHUSETTS *       L       RHODE ISLAND *       W         21       at Liberty       L       L       RHODE ISLAND *       W         21       at Liberty       L       L       25       EAST CAROLINA 7       W         26       RUTGERS 7       L       L       L       L       L         26       RUTGERS 7       W       Z       At UNC Greensboro       L       At UNC Greensboro <td< td=""><td>8-6 (8</td></td<>	8-6 (8
at St. Joseph's * L 29 at Temple * L at Temple * L 31 VIRGINIA L VIRGINIA L Apr. 2 at Radford L at Radford W 5 FORDHAM * W 6 LA SALLE * W LA SALLE * W 10 at Dayton * L 12 ST. BONAVENTURE * W ST. BONAVENTURE * W 15 vs. Tennessee <sup>6</sup> L 18 MASSACHUSETTS * L MASSACHUSETTS * L 20 RHODE ISLAND * L 21 at Liberty L at Liberty L 24 RUTGERS <sup>7</sup> L 25 EAST CAROLINA <sup>7</sup> W N. CAROLINA A&T <sup>7</sup> W 26 RUTGERS <sup>7</sup> L 27 W 28 at UNC Greensboro L at UNC Greensboro L 30 MW 21 vs. Tennessets <sup>8</sup> L 20 vs. Dayton <sup>8</sup> W vs. St. Joseph's <sup>8</sup> W	2-
29at Temple *Lat Temple *L31VIRGINIALVIRGINIALApr.2at RadfordLat RadfordW5FORDHAM *W6LA SALLE *W10at Dayton *L12ST. BONAVENTURE *W15vs. Tennessee 6L18MASSACHUSETTS *L20RHODE ISLAND *L21at LibertyL22RHODE ISLAND *L23At LibertyL24RUTGERS 7L25EAST CAROLINA 7W26RUTGERS 7W28at UNC GreensboroLat UNC GreensboroLat UNC GreensboroL24vs. Jaspton *W25vs. Jaspton *W26RUTGERS 7W27vs. Massachusetts *L28at UNC GreensboroL29vs. Dayton *W20vs. Dayton *W21vs. Dayton *W27vs. Dayton *W28vs. Dayton *W29vs. Dayton *W20vs. Dayton *W21vs. Dayton *W22vs. Dayton *W23vs. Dayton *W24vs. Dayton *W	2-
at Temple * L 31 VIRGINIA L VIRGINIA L VIRGINIA L Apr. 2 at Radford L at Radford W 5 FORDHAM * W 6 LA SALLE * W LA SALLE * W 10 at Dayton * L at Dayton * L 12 ST. BONAVENTURE * W 15 vs. Tennessee <sup>6</sup> L 18 MASSACHUSETTS * L MASSACHUSETTS * L 20 RHODE ISLAND * L RHODE ISLAND * L at Liberty L at Liberty L 24 RUTGERS <sup>7</sup> L 25 EAST CAROLINA <sup>7</sup> W N. CAROLINA A&T <sup>7</sup> W 26 RUTGERS <sup>7</sup> L 27 W 28 at UNC Greensboro L at UNC Greensboro L May 1 vs. Massachusetts <sup>8</sup> L 2 vs. Dayton <sup>8</sup> W vs. St. Joseph's <sup>8</sup> W	2-
<ul> <li>31 VIRGINIA L VIRGINIA L</li> <li>Apr. 2 at Radford L at Radford W</li> <li>5 FORDHAM * W</li> <li>FORDHAM * W</li> <li>6 LA SALLE * W</li> <li>LA SALLE * W</li> <li>10 at Dayton * L at Dayton * L</li> <li>12 ST. BONAVENTURE * W</li> <li>15 vs. Tennessee 6</li> <li>L</li> <li>vs. Tennessee 6</li> <li>L</li> <li>MASSACHUSETTS * L</li> <li>20 RHODE ISLAND * L</li> <li>at Liberty L</li> <li>21 at Liberty L</li> <li>22 EAST CAROLINA 7</li> <li>W</li> <li>26 RUTGERS 7</li> <li>L</li> <li>25 EAST CAROLINA 7</li> <li>W</li> <li>26 RUTGERS 7</li> <li>L</li> <li>27 AST CAROLINA 7</li> <li>W</li> <li>28 at UNC Greensboro L</li> <li>at UNC Greensboro L</li> <li>May 1 vs. Massachusetts <sup>8</sup> L</li> <li>2 vs. Dayton <sup>8</sup> W</li> <li>vs. St. Joseph's <sup>8</sup> W</li> </ul>	1-2 (9
<ul> <li>31 VIRGINIA L VIRGINIA L</li> <li>Apr. 2 at Radford L at Radford W</li> <li>5 FORDHAM * W</li> <li>FORDHAM * W</li> <li>6 LA SALLE * W</li> <li>LA SALLE * W</li> <li>10 at Dayton * L at Dayton * L</li> <li>12 ST. BONAVENTURE * W</li> <li>15 vs. Tennessee 6</li> <li>L</li> <li>vs. Tennessee 6</li> <li>L</li> <li>MASSACHUSETTS * L</li> <li>20 RHODE ISLAND * L</li> <li>at Liberty L</li> <li>21 at Liberty L</li> <li>22 EAST CAROLINA 7</li> <li>W</li> <li>26 RUTGERS 7</li> <li>L</li> <li>25 EAST CAROLINA 7</li> <li>W</li> <li>26 RUTGERS 7</li> <li>L</li> <li>27 AST CAROLINA 7</li> <li>W</li> <li>28 at UNC Greensboro L</li> <li>at UNC Greensboro L</li> <li>May 1 vs. Massachusetts <sup>8</sup> L</li> <li>2 vs. Dayton <sup>8</sup> W</li> <li>vs. St. Joseph's <sup>8</sup> W</li> </ul>	3-
Apr.       2       at Radford       L         at Radford       W         5       FORDHAM *       W         FORDHAM *       W         6       LA SALLE *       W         10       at Dayton *       L         at Dayton *       L         at Dayton *       L         3t Dayton *       L         at Dayton *       L         12       ST. BONAVENTURE *       W         55       vs. Tennessee 6       L         18       MASSACHUSETTS *       L         20       RHODE ISLAND *       W         21       at Liberty       L         24       RUTGERS 7       L         25       EAST CAROLINA 7       W         26       RUTGERS 7       W         28       at UNC Greensboro       L         at UNC Greensboro       L       at UNC Greensboro       L         40       vs. Massachusetts <sup>8</sup> L       2         29       vs. Dayton <sup>8</sup> W       vs. St. Joseph's <sup>8</sup> W	1-
at Radford W 5 FORDHAM * W FORDHAM * W 6 LA SALLE * W LA SALLE * W 10 at Dayton * L at Dayton * L 12 ST. BONAVENTURE * W ST. BONAVENTURE * W 15 vs. Tennessee <sup>6</sup> L vs. Tennessee <sup>6</sup> L 18 MASSACHUSETTS * L MASSACHUSETTS * L RHODE ISLAND * L 20 RHODE ISLAND * L RHODE ISLAND * L 21 at Liberty L 24 RUTGERS <sup>7</sup> L 25 EAST CAROLINA <sup>7</sup> W CAROLINA A&T <sup>7</sup> W 26 RUTGERS <sup>7</sup> W EAST CAROLINA <sup>7</sup> W 28 at UNC Greensboro L at UNC Greensboro L May 1 vs. Massachusetts <sup>8</sup> L 2 vs. Dayton <sup>8</sup> W vs. St. Joseph's <sup>8</sup> W	2-
at Radford W 5 FORDHAM * W FORDHAM * W 6 LA SALLE * W LA SALLE * W LA SALLE * W 10 at Dayton * L 12 ST. BONAVENTURE * W ST. BONAVENTURE * W 15 vs. Tennessee <sup>6</sup> L vs. Tennessee <sup>6</sup> L 18 MASSACHUSETTS * L MASSACHUSETTS * L RHODE ISLAND * L 20 RHODE ISLAND * L RHODE ISLAND * L 24 RUTGERS <sup>7</sup> L 25 EAST CAROLINA <sup>7</sup> W CAROLINA A&T <sup>7</sup> W 26 RUTGERS <sup>7</sup> W EAST CAROLINA <sup>7</sup> W 28 at UNC Greensboro L at UNC Greensboro L 30 Vs. Massachusetts <sup>8</sup> L 2 vs. Dayton <sup>8</sup> W vs. St. Joseph's <sup>8</sup> W	2-3 (8
<ul> <li>5 FORDHAM * W FORDHAM * W</li> <li>6 LA SALLE * W LA SALLE * W</li> <li>10 at Dayton * L</li> <li>12 ST. BONAVENTURE * W</li> <li>13 ST. BONAVENTURE * W</li> <li>15 vs. Tennessee <sup>6</sup> L</li> <li>18 MASSACHUSETTS * L MASSACHUSETTS * L</li> <li>20 RHODE ISLAND * L</li> <li>21 at Liberty L</li> <li>24 RUTGERS <sup>7</sup> L</li> <li>25 EAST CAROLINA <sup>7</sup> W</li> <li>26 RUTGERS <sup>7</sup> W</li> <li>27 EAST CAROLINA <sup>7</sup> W</li> <li>28 at UNC Greensboro L</li> <li>at UNC Greensboro L</li> <li>at UNC Greensboro L</li> <li>40 Vs. Tassachusetts <sup>8</sup> L</li> <li>2 vs. Dayton <sup>8</sup> W</li> <li>vs. St. Joseph's <sup>8</sup> W</li> </ul>	10-
FORDHAM *       W         6       LA SALLE *       W         10       at Dayton *       L         at Dayton *       L         12       ST. BONAVENTURE *       W         15       vs. Tennessee 6       L         18       MASSACHUSETTS *       L         20       RHODE ISLAND *       L         21       at Liberty       L         22       RHODE ISLAND *       W         21       at Liberty       L         24       RUTGERS 7       L         25       EAST CAROLINA 7       W         26       RUTGERS 7       W         28       at UNC Greensboro       L         at UNC Greensboro       L       at UNC Greensboro         400       Ys. Massachusetts <sup>8</sup> L         2       vs. Dayton <sup>8</sup> W	13-5 (5
<ul> <li>6 LA SALLE * W LA SALLE * W</li> <li>10 at Dayton * L at Dayton * L</li> <li>12 ST. BONAVENTURE * W</li> <li>12 ST. BONAVENTURE * W</li> <li>15 vs. Tennessee 6</li> <li>vs. Tennessee 6</li> <li>L</li> <li>18 MASSACHUSETTS * L</li> <li>20 RHODE ISLAND * L</li> <li>RHODE ISLAND * L</li> <li>RHODE ISLAND * L</li> <li>at Liberty L</li> <li>at Liberty L</li> <li>25 EAST CAROLINA 7</li> <li>W</li> <li>26 RUTGERS 7</li> <li>L</li> <li>25 EAST CAROLINA 7</li> <li>W</li> <li>26 RUTGERS 7</li> <li>L</li> <li>27 RADLINA A&amp;T 7</li> <li>W</li> <li>28 at UNC Greensboro</li> <li>L</li> <li>at UNC Greensboro</li> <li>L</li> <li>Way 1 vs. Massachusetts <sup>8</sup> L</li> <li>vs. Dayton <sup>8</sup> W</li> <li>vs. St. Joseph's <sup>8</sup> W</li> </ul>	11-1 (5
LA SALLE * W 10 at Dayton * L at Dayton * L 12 ST. BONAVENTURE * W ST. BONAVENTURE * W 15 vs. Tennessee <sup>6</sup> L vs. Tennessee <sup>6</sup> L 18 MASSACHUSETTS * L MASSACHUSETTS * L 20 RHODE ISLAND * L RHODE ISLAND * L RHODE ISLAND * L 24 RUTGERS <sup>7</sup> L 25 EAST CAROLINA <sup>7</sup> W N. CAROLINA A&T <sup>7</sup> W 26 RUTGERS <sup>7</sup> W EAST CAROLINA <sup>7</sup> W 28 at UNC Greensboro L at UNC Greensboro L 30 VS. Dayton <sup>8</sup> W vs. St. Joseph's <sup>8</sup> W	(5
10       at Dayton *       L         at Dayton *       L         12       ST. BONAVENTURE *       W         ST. BONAVENTURE *       W         15       vs. Tennessee <sup>6</sup> L         vs. Tennessee <sup>6</sup> L         18       MASSACHUSETTS *       L         20       RHODE ISLAND *       L         RHODE ISLAND *       L         at Liberty       L         24       RUTGERS <sup>7</sup> L         25       EAST CAROLINA <sup>7</sup> W         26       RUTGERS <sup>7</sup> W         27       At UNC Greensboro       L         at UNC Greensboro       L         40       VS. Massachusetts <sup>8</sup> L         2       vs. Dayton <sup>8</sup> W         vs. St. Joseph's <sup>8</sup> W	9-
at Dayton * L 12 ST. BONAVENTURE * W ST. BONAVENTURE * W 15 vs. Tennessee <sup>6</sup> L vs. Tennessee <sup>6</sup> L 18 MASSACHUSETTS * L 20 RHODE ISLAND * L RHODE ISLAND * L RHODE ISLAND * W 21 at Liberty L at Liberty L 24 RUTGERS <sup>7</sup> L 25 EAST CAROLINA <sup>7</sup> W N. CAROLINA A&T <sup>7</sup> W 26 RUTGERS <sup>7</sup> W EAST CAROLINA <sup>7</sup> W 28 at UNC Greensboro L at UNC Greensboro L May 1 vs. Massachusetts <sup>8</sup> L 2 vs. Dayton <sup>8</sup> W vs. St. Joseph's <sup>8</sup> W	0-
12       ST. BONAVENTURE *       W         ST. BONAVENTURE *       W         15       vs. Tennessee 6       L         vs. Tennessee 6       L         18       MASSACHUSETTS *       L         20       RHODE ISLAND *       L         RHODE ISLAND *       W         21       at Liberty       L         24       RUTGERS 7       L         25       EAST CAROLINA 7       W         26       RUTGERS 7       W         28       at UNC Greensboro       L         at UNC Greensboro       L       at UNC Greensboro       L         May       1       vs. Massachusetts <sup>8</sup> L         2       vs. Dayton <sup>8</sup> W       vs. St. Joseph's <sup>8</sup> W	5-
ST. BONAVENTURE *       W         15       vs. Tennessee <sup>6</sup> L         vs. Tennessee <sup>6</sup> L         18       MASSACHUSETTS *       L         MASSACHUSETTS *       L         20       RHODE ISLAND *       L         RHODE ISLAND *       W         21       at Liberty       L         at Liberty       L         24       RUTGERS <sup>7</sup> L         25       EAST CAROLINA <sup>7</sup> W         26       RUTGERS <sup>7</sup> W         28       at UNC Greensboro       L         at UNC Greensboro       L       at UNC Greensboro       L         May       1       vs. Massachusetts <sup>8</sup> L         2       vs. Dayton <sup>8</sup> W       w	13-0 (5
15       vs. Tennessee <sup>6</sup> L         vs. Tennessee <sup>6</sup> L         18       MASSACHUSETTS *       L         MASSACHUSETTS *       L         20       RHODE ISLAND *       L         RHODE ISLAND *       L         at Liberty       L         24       RUTGERS <sup>7</sup> L         25       EAST CAROLINA <sup>7</sup> W         26       RUTGERS <sup>7</sup> W         28       at UNC Greensboro       L         at UNC Greensboro       L       at UNC Greensboro         May       1       vs. Massachusetts <sup>8</sup> L         2       vs. Jayton <sup>8</sup> W         vs. St. Joseph's <sup>8</sup> W	-15 0 (5
vs. Tennessee <sup>6</sup> L 18 MASSACHUSETTS * L MASSACHUSETTS * L 20 RHODE ISLAND * L RHODE ISLAND * W 21 at Liberty L at Liberty L 24 RUTGERS <sup>7</sup> L 25 EAST CAROLINA <sup>7</sup> W N. CAROLINA A&T <sup>7</sup> W 26 RUTGERS <sup>7</sup> W EAST CAROLINA <sup>7</sup> W 28 at UNC Greensboro L at UNC Greensboro L 40 UNC Greensboro L 10 Vs. Massachusetts <sup>8</sup> L 2 vs. Dayton <sup>8</sup> W vs. St. Joseph's <sup>8</sup> W	0-8 (6
<ul> <li>18 MASSACHUSETTS * L MASSACHUSETTS * L</li> <li>20 RHODE ISLAND * L RHODE ISLAND * W</li> <li>21 at Liberty L</li> <li>24 RUTGERS <sup>7</sup> L</li> <li>25 EAST CAROLINA <sup>7</sup> W</li> <li>26 RUTGERS <sup>7</sup> W</li> <li>26 RUTGERS <sup>7</sup> W</li> <li>28 at UNC Greensboro L at UNC Greensboro L</li> <li>28 at UNC Greensboro L</li> <li>29 vs. Dayton <sup>8</sup> W</li> <li>vs. St. Joseph's <sup>8</sup> W</li> </ul>	0-1
MASSACHUSETTS *       L         20       RHODE ISLAND *       L         RHODE ISLAND *       W         21       at Liberty       L         at Liberty       L         24       RUTGERS 7       L         25       EAST CAROLINA 7       W         26       RUTGERS 7       W         28       at UNC Greensboro       L         at UNC Greensboro       L         400       vs. Massachusetts *       L         2       vs. Dayton *       W         vs. St. Joseph's *       W	0-
20       RHODE ISLAND *       L         RHODE ISLAND *       W         21       at Liberty       L         at Liberty       L         24       RUTGERS 7       L         25       EAST CAROLINA 7       W         26       RUTGERS 7       W         26       RUTGERS 7       W         28       at UNC Greensboro       L         at UNC Greensboro       L         at UNC Greensboro       L         21       vs. Massachusetts 8       L         2       vs. Dayton 8       W         vs. St. Joseph's 8       W	1-14 (6
RHODE ISLAND *       W         21       at Liberty       L         at Liberty       L         24       RUTGERS <sup>7</sup> L         25       EAST CAROLINA <sup>7</sup> W         26       RUTGERS <sup>7</sup> W         28       at UNC Greensboro       L         at UNC Greensboro       L         at UNC Greensboro       L         21       vs. Massachusetts <sup>8</sup> L         2       vs. Dayton <sup>8</sup> W         vs. St. Joseph's <sup>8</sup> W	2-
21       at Liberty       L         at Liberty       L         24       RUTGERS 7       L         25       EAST CAROLINA 7       W         26       RUTGERS 7       W         26       RUTGERS 7       W         28       at UNC Greensboro       L         at UNC Greensboro       L         40       vs. Massachusetts 8       L         2       vs. Dayton 8       W         vs. St. Joseph's 8       W	7-
at Liberty L 24 RUTGERS <sup>7</sup> L 25 EAST CAROLINA <sup>7</sup> W N. CAROLINA A&T <sup>7</sup> W 26 RUTGERS <sup>7</sup> W EAST CAROLINA <sup>7</sup> W 28 at UNC Greensboro L at UNC Greensboro L May 1 vs. Massachusetts <sup>8</sup> L 2 vs. Dayton <sup>8</sup> W vs. St. Joseph's <sup>8</sup> W	/- 1-
24       RUTGERS <sup>7</sup> L         25       EAST CAROLINA 7       W         26       RUTGERS 7       W         26       RUTGERS 7       W         28       at UNC Greensboro       L         at UNC Greensboro       L         4       vs. Massachusetts 8       L         2       vs. Dayton 8       W         vs. St. Joseph's 8       W	2-
25 EAST CAROLINA <sup>7</sup> W N. CAROLINA A&T <sup>7</sup> W 26 RUTGERS <sup>7</sup> W EAST CAROLINA <sup>7</sup> W 28 at UNC Greensboro L at UNC Greensboro L 4 UNC Greensboro L 2 vs. Dayton <sup>8</sup> W vs. St. Joseph's <sup>8</sup> W	8-
N. CAROLINA A&T <sup>7</sup> W 26 RUTGERS <sup>7</sup> W EAST CAROLINA <sup>7</sup> W 28 at UNC Greensboro L at UNC Greensboro L May 1 vs. Massachusetts <sup>8</sup> L 2 vs. Dayton <sup>8</sup> W vs. St. Joseph's <sup>8</sup> W	-4-
26       RUTGERS 7       W         EAST CAROLINA 7       W         28       at UNC Greensboro       L         at UNC Greensboro       L         May       1       vs. Massachusetts 8       L         2       vs. Dayton 8       W         vs. St. Joseph's 8       W	
EAST CAROLINA <sup>7</sup> W 28 at UNC Greensboro L at UNC Greensboro L May 1 vs. Massachusetts <sup>8</sup> L 2 vs. Dayton <sup>8</sup> W vs. St. Joseph's <sup>8</sup> W	15-2 (5
28 at UNC Greensboro L at UNC Greensboro L May 1 vs. Massachusetts <sup>8</sup> L 2 vs. Dayton <sup>8</sup> W vs. St. Joseph's <sup>8</sup> W	13-1
at UNC Greensboro     L       May     1     vs. Massachusetts <sup>8</sup> L       2     vs. Dayton <sup>8</sup> W       vs. St. Joseph's <sup>8</sup> W	4-
May 1 vs. Massachusetts <sup>8</sup> L 2 vs. Dayton <sup>8</sup> W vs. St. Joseph's <sup>8</sup> W	2-
2 vs. Dayton <sup>8</sup> W vs. St. Joseph's <sup>8</sup> W	0-
vs. St. Joseph's <sup>8</sup> W	-0
•	3-2 (8
3 vs. Massachusetts ° L	8-0 (6
	1-
Home games in ALL CAPS	

- <sup>2</sup> Georgia State Tournament at Atlanta, Ga.
- <sup>3</sup> Rebel Spring Games at Orlando, Fla.
- <sup>4</sup> Coastal Carolina Tournament at Conway, S.C.
- <sup>5</sup> Winthrop Tournament at Rock Hill, S.C.
- <sup>6</sup> State Line Classic at Bristol, Tenn.
- <sup>7</sup> Hudson Hokie Softball Classic at Blacksburg, Va. <sup>8</sup> - Atlantic 10 Championship at Kingston, R.I.

#### 1999

#### Record 54-16 / Atlantic 10 14-2 (2nd) Coach Scot Thomas

Feb.	17	at Georgia Tech	L	4-5
		at Georgia Tech	W	3-2
	19	at #20 Florida <sup>1</sup>	L	1-2 (8)
		vs. #20 Florida 1	L	0-3
	20	vs. #4 Michigan 1	W	6-2
		vs. #4 Michigan 1	L	0-5
	21	vs. #3 Washington <sup>1</sup>	L	0-5
	26	vs. George Mason <sup>2</sup>	W	1-0 (8)
		vs. Marshall <sup>2</sup>	W	3-0
	27	vs. Delaware <sup>2</sup>	W	7-3
	28	vs. Ohio University <sup>2</sup>	W	5-0

Continued on next page

2007 ACC Regular Season & Tournament Champions

Conti	nued	from previous page			2	at Massachusetts *	L	0-3
	~~			44.2 (5)		at Massachusetts *	L	1-4
	28	vs. Delaware <sup>2</sup>	W	11-3 (5)	7	vs. St. Joseph's <sup>9</sup>	L	0-1
Mau	~	vs. East Carolina <sup>2</sup>	L	2-4 (6)	8	vs. Dayton <sup>9</sup>	W	5-0
Mar.	6	vs. Georgia Tech <sup>3</sup>	W	10-6		vs. St. Joseph's <sup>9</sup>	W	4-2
	7	vs. Evansville <sup>3</sup>	L	1-6	9	vs. Massachusetts 9	L	0-2
	7	vs. Pittsburgh <sup>3</sup>	W	3-0				
		vs. Loyola-Chicago <sup>3</sup>		4-0		nes in ALL CAPS		
	10	at Georgia State <sup>3</sup> at Florida A&M	W	3-0 (6)		tes Atlantic 10 game		
	10	at Florida A&M	W	4-0 8-1	1	of Florida Classic at Gainesvi		
	12	vs. Central Michigan 4	L	0-4	1	arolina-Pirate Classic at Gree		
	12	vs. Florida A&M 4	Ŵ	0-4 3-1		a State Tournament at Atlar		_
	13	vs. Kansas <sup>4</sup>	W	3-2 (8)	1	State Invitational at Tallah		.a.
	15	vs. Georgia State <sup>4</sup>	W	4-0	1	op Tournament at Rock Hill		
	14	vs. Florida Atlantic 4	Ľ	4-0 1-4		Plus Classic at Richmond, V n Hokie Softball Classic at B		~ \/o
	19	vs. Elon 5	Ŵ	1-4 4-0		Line Classic at Bristol, Tenn		y, Va.
	17	vs. Tennessee Tech 5	Ľ	3-4		ic 10 Championship at Saler		
	20	vs. #19 Southern Miss 5	Ĺ	0-6	- Allani	ic to championship at Sater	II, Va.	
	20	vs. Coll. of Charleston 5	Ŵ	5-1				
	24	LIBERTY	Ŵ	4-3		2000		
		LIBERTY	Ŵ	1-0	Reco	rd 41-22 / Atlantic 1	0 12-4	(2nd)
	26	vs. Boston College 6	Ŵ	1-0		Coach Scot Tho		(=)
	20	vs. George Mason 6	Ŵ	3-0			lldS	
		vs. Brown 6	Ŵ	1-0	Feb. 18	vs. Ball State 1	L	3-4
	27	vs. Boston College 6	Ŵ	2-0	160. 10	vs. Youngstown State <sup>1</sup>	Ŵ	3-4
		vs. St. Joseph's 6	Ŵ	2-0	19	vs. UNC Greensboro <sup>1</sup>	Ŵ	3-0 4-0
	31	at George Mason	Ŵ	2-1	19	vs. UNC Charlotte <sup>1</sup>	Ŵ	4-0
		at George Mason	Ľ	0-1	20	vs. Alabama <sup>1</sup>	L	0-1 (8)
Apr.	2	BROWN 7	Ŵ	17-5	26	RADFORD	Ŵ	10-2 (6)
· · ·		SAINT PETER'S 7	W	7-1	20	RADFORD	Ŵ	7-0
	3	SIENA 7	W	4-0	Mar. 4	vs. Kentucky <sup>2</sup>	Ŵ	6-3 (9)
		SIENA 7	W	5-0		vs. Notre Dame <sup>2</sup>	Ľ	0-1 (8)
		SAINT PETER'S 7	W	1-0 (9)	5	vs. Tennessee <sup>2</sup>	Ŵ	1-0
	6	RADFORD	W	6-1		vs. Notre Dame <sup>2</sup>	Ľ	0-3
		RADFORD	W	8-0 (5)	9	vs. UT-Chattanooga <sup>3</sup>	Ŵ	5-0
	10	TEMPLE *	W	4-0		vs. Florida <sup>3</sup>	Ľ	2-3
		TEMPLE *	W	8-1	10	vs. Florida Atlantic <sup>3</sup>	Ŵ	1-0
	12	ST. JOSEPH'S *	W	8-0 (5)		vs. Boston <sup>3</sup>	W	4-3 (8)
		ST. JOSEPH'S *	W	1-0	11	vs. Michigan State 3	L	2-3
	14	vs. Tennessee <sup>8</sup>	W	3-1		vs. #17 Oklahoma State <sup>3</sup>	W	2-1
	17	at Fordham *	W	11-1 (6)	12	vs. Florida <sup>3</sup>	L	0-7
		at Fordham *	W	4-0	17	vs. Northern Iowa <sup>4</sup>	W	4-1
	18	at La Salle *	W	6-0		vs. Bethune-Cookman 4	W	4-1
		at La Salle *	W	4-1		vs. Maryland <sup>4</sup>	L	2-10 (6)
	21	UNC GREENSBORO	W	1-0	18	vs. Troy State 4	W	2-1
		UNC GREENSBORO	W	3-0		vs. Furman <sup>4</sup>	W	5-0
	24	at St. Bonaventure *	W	5-0	19	vs. Georgia State 4	Ĺ	1-4
		at St. Bonaventure *	W	7-5 (8)	22	GEORGE MASON	W	8-0 (5)
	25	DAYTON *	W	4-2		GEORGE MASON	W	6-2
		DAYTON *	W	10-0 (5)	24	vs. Connecticut 5	L	0-1
	27	at Virginia	W	1-0		vs. Georgia State ⁵	L	1-4
		at Virginia	W	1-0	25	vs. Evansville 5	L	1-9 (5)
May	1	at Rhode Island *	W	5-0		vs. North Carolina <sup>5</sup>	L	0-5
		at Rhode Island *	W	3-0	29	at Marshall	W	1-0



The 1999 team won a school-record 54 games and went 17-0 at home.

1		29	at Marshall	L	0-2
		31	#24 EAST CAROLINA <sup>6</sup>	W	4-1
	Apr.	1	HARVARD <sup>6</sup>	W	11-1 (5)
			LIBERTY <sup>6</sup>	W	5-0
		2	LIBERTY <sup>6</sup>	W	4-3 (8)
			#24 EAST CAROLINA <sup>6</sup>	W	3-0
		8	MASSACHUSETTS *	L	5-7
			MASSACHUSETTS *	W	3-1
		9	RHODE ISLAND *	W	5-1
			RHODE ISLAND *	W	3-0
		11	VIRGINIA	W	5-3
			VIRGINIA	W	5-3
		16	at Dayton *	L	1-2
			at Dayton *	W	5-3
		19	at Liberty	W	2-0
			at Liberty	W	12-0 (5)
		23	at Temple *	L	0-2
			at Temple *	L	0-1 (9)
		24	at St. Joseph's *	W	7-0
			at St. Joseph's *	W	5-3
		29	LA SALLE *	W	12-2 (5)
			LA SALLE *	W	8-0 (5)
		30	FORDHAM *	W	10-1 (5)
			FORDHAM *	W	11-2 (6)
	May	6	#25 SOUTH CAROLINA	L	0-3
	-		#25 SOUTH CAROLINA	L	1-3
		7	ST. BONAVENTURE *	W	4-3
			ST. BONAVENTURE *	W	10-0 (5)
		11	vs. Dayton 7	W	4-0
		12	at Massachusetts 7	L	2-6
			vs. Dayton 7	W	1-0
		13	at Massachusetts 7	L	0-6
	* - ir <sup>1</sup> - UI <sup>2</sup> - St <sup>3</sup> - Sp <sup>4</sup> - FS <sup>5</sup> - Ge <sup>6</sup> - Hu	ndicat NC/Tri ate L beedli SU Inv eorgia udson	es in ALL CAPS es Atlantic 10 game iangle Classic at Raleigh, N.C ine Classic at Bristol, Tenn. ne Invitational at Tampa, Fla vitational at Tallahassee, Fla. Tech Buzz Classic at Atlanta -Hokie Classic at Blacksburg, 10 Championship at Amhers <b>2001</b>	a. a, Ga. , Va.	i.
		Reco	ord 36-23 / BIG EAST Coach Scot Thom		(5th)
	Feb.	16	vs. SE Louisiana 1	L	2-3
	ien.	10	vs. #21 Southern Miss <sup>1</sup>	L	2-3 0-2

17	vs. #21 Southern Miss <sup>1</sup> vs. Arkansas <sup>1</sup> vs. Northern Iowa <sup>1</sup>	L	0-2
17		L	
	us Northorn Tours 1		0-1
	vs. Northern Iowa	L	0-2
21	RADFORD	W	2-0
	RADFORD	W	14-4 (5)
23	vs. Marshall <sup>2</sup>	W	9-4
	vs. Liberty <sup>2</sup>	W	2-1 (11)
24	vs. UT-Chattanooga <sup>2</sup>	L	0-2
	vs. Kentucky <sup>2</sup>	W	3-0
25	vs. Marshall <sup>2</sup>	L	2-3 (8)
28	at #16 South Carolina	W	4-1 (9)
	at #16 South Carolina	L	1-2
Mar. 2	vs. Delaware <sup>3</sup>	W	11-0 (5)
	vs. Cornell <sup>3</sup>	W	2-0
	vs. Marist <sup>3</sup>	W	8-2
3	vs. Radford <sup>3</sup>	W	4-0
	vs. Akron <sup>3</sup>	W	7-1
9	vs. Long Beach State 4	W	2-1
	vs. #24 Oregon <sup>4</sup>	L	2-3
	vs. San Jose State 4	L	0-2
10	vs. #12 Iowa <sup>4</sup>	L	1-4
	vs. #24 Oregon <sup>4</sup>	W	8-7 (9)
11	vs. #12 Iowa <sup>4</sup>	L	1-6
16	vs. Tennessee State 5	W	10-1 (5)
17	at Winthrop ⁵	W	11-0 (5)
	vs. Bowling Green <sup>5</sup>	W	5-1
18	vs. Illinois <sup>5</sup>	L	0-3
22	HARTFORD	W	7-0
	HARTFORD	W	5-0
25	BOSTON COLLEGE *	W	2-1
	<b>BOSTON COLLEGE *</b>	W	8-0 (5)

	31	CONNECTICUT *	W	3-2 (10)
		CONNECTICUT *	W	3-2
Apr.	1	SYRACUSE *	W	5-4
		SYRACUSE *	L	0-2
	4	EAST TENNESSEE ST.	W	8-0 (6)
		EAST TENNESSEE ST.	W	2-0
	7	at Rutgers *	W	1-0
		at Rutgers *	L	1-3
	8	at Villanova *	L	1-4
		at Villanova *	L	2-3
	13	RADFORD 6	W	9-0 (5)
		EAST CAROLINA <sup>6</sup>	L	0-2
	14	EAST CAROLINA <sup>6</sup>	W	7-6 (8)
		RADFORD 6	W	8-0 (5)
	18	vs. Tennessee 7	W	4-2
	21	#11 NOTRE DAME *	L	0-5
		#11 NOTRE DAME	L	0-4
	22	PITTSBURGH *	W	5-0
		PITTSBURGH *	W	2-1
	24	vs. Virginia <sup>8</sup>	L	2-4 (8)
		vs. Virginia <sup>8</sup>	L	1-3
	28	at Seton Hall *	L	0-5
		at Seton Hall *	L	2-3
	29	at St. John's *	W	2-1
		at St. John's *	W	2-1
May	6	PROVIDENCE *	W	2-0
		PROVIDENCE *	W	3-0
Home	e gam	ies in ALL CAPS		

#### \* indicates BIG EAST game

- <sup>1</sup> Mardi Gras Classic at Monroe, La.
- <sup>2</sup> Sonic<sup>®</sup> Classic at Chattanooga, Tenn.
- <sup>3</sup> Dixie Classic at Virginia Beach, Va.
- <sup>4</sup> N.I.S.T. at Sunnyvale, Calif.
- <sup>5</sup> Winthrop Invitational at Rock Hill, S.C.
- <sup>6</sup> Hudson-Hokie Classic at Blacksburg, Va.
- <sup>7</sup> State Line Classic at Bristol, Tenn.

<sup>8</sup> - at Salem, Va.

#### 2002

#### Record 42-18 / BIG EAST 12-8 (4th) Coach Scot Thomas

							vs. UNC Wilmington <sup>1</sup>	W	2-0	7	vs. George Mason <sup>4</sup>
Date		Opponent	W/L	Score		23	vs. Ball State <sup>2</sup>	W	6-5		vs. Toledo <sup>4</sup>
Feb.	15	vs. Miami, Ohio 1	L	6-7			vs. Chattanooga <sup>2</sup>	L	4-6	9	vs. St. Bonaventure 4
		vs. Elon 1	W	15-4		28	vs. Oakland (Mich.) <sup>3</sup>	L	4-6		vs. Central Michigan 4
	16	vs. East Carolina <sup>1</sup>	L	2-3	Mar.	1	vs. Central Michigan <sup>3</sup>	L	1-3	10	vs. Niagara <sup>4</sup>
		vs. Miami, Ohio <sup>1</sup>	W	10-2 (5)			vs. Western Michigan <sup>3</sup>	L	1-5		vs. Butler <sup>4</sup>
	17	vs. Long Island <sup>1</sup>	L	3-5		2	vs. #16 South Carolina <sup>3</sup>	L	4-8	12	vs. UMass <sup>5</sup>
	23	at Winthrop	W	10-0 (5)		7	vs. #10 Arizona State <sup>3</sup>	L	3-8		at Florida International ⁵
		at Winthrop	W	6-0			vs. Santa Clara <sup>4</sup>	L	2-9	13	vs. Miami (Ohio) <sup>5</sup>
	24	at Charlotte	W	8-5 (9)		8	vs. Sacramento State 4	L	5-7		vs. Massachusetts <sup>5</sup>
		at Charlotte	W	8-1			vs. San Jose State <sup>4</sup>	L	0-2	14	vs. Miami (Ohio) ⁵
Mar.	1	vs. Middle Tenn. St. <sup>2</sup>	W	2-1		9	vs. Georgia Tech <sup>4</sup>	L	0-6	17	JAMES MADISON
		vs. Arkansas <sup>2</sup>	L	0-5		12	at James Madison	W	10-2		JAMES MADISON
	7	vs. Purdue <sup>3</sup>	L	6-7			at James Madison	L	4-7	19	EAST TENNESSEE ST. 6
		vs. Northern Illinois <sup>3</sup>	W	5-4 (9)		14	vs. St. Bonaventure <sup>5</sup>	W	9-7		ST. FRANCIS <sup>6</sup>
	8	vs. Oklahoma State <sup>3</sup>	L	2-8			vs. Coastal Carolina <sup>5</sup>	L	1-5	20	MARSHALL <sup>6</sup>
		vs. South Florida <sup>3</sup>	W	5-2		15	vs. Georgia State ⁵	L	2-3		APPALACHIAN ST. 6
	9	vs. Chattanooga <sup>3</sup>	L	0-5			vs. North Carolina <sup>5</sup>	L	3-4	21	MOUNT ST. MARY'S 6
	10	vs. Hofstra <sup>3</sup>	W	6-0		21	ST. BONAVENTURE 6	L	3-4	24	at Virginia
		vs. Georgia State <sup>3</sup>	W	4-0			YOUNGSTOWN ST. 6	W	9-0 (5)		at Virginia
	15	STONY BROOK 4	W	4-0		22	LEHIGH <sup>6</sup>	W	7-1	27	······································
		AKRON 4	W	2-0			HARTFORD 6	W	11-1 (5)		at Boston College *
	16	CANISIUS <sup>4</sup>	W	4-0		23	MARIST <sup>6</sup>	W	8-5	28	at Connecticut *
	24	at Providence *	W	3-0		25	RADFORD	W	4-2		at Connecticut *
		at Providence *	W	4-3			RADFORD	W	6-5	April 2	
	27	LIBERTY	W	12-1 (5)		29	SYRACUSE *	L	1-4		RUTGERS *
		LIBERTY	W	10-0 (5)			SYRACUSE *	W	9-1 (6)	4	VILLANOVA *
	29	GARDNER-WEBB	W	8-0 (5)	Apr.	2	at Liberty	L	0-1		VILLANOVA *
		RADFORD	W	8-0 (6)			at Liberty	W	10-3	10	
	30	GARDNER-WEBB	W	8-0 (6)		5	at Seton Hall *	L	0-1		PITTSBURGH *
		RADFORD	W	15-0 (5)			at Seton Hall *	W	6-3	16	
Apr.	3	vs. Virginia ⁵	L	2-3		6	at St. John's *	L	0-2		ST. JOHN'S *
		vs. Virginia <sup>5</sup>	W	2-1 (8)			at St. John's *	L	1-3	18	
	6	at Connecticut *	W	7-5		12	CONNECTICUT *	W	4-0		SETON HALL *
		at Connecticut *	W	3-0			CONNECTICUT *	L	2-5		
	7	at Syracuse *	L	0-5		13	BOSTON COLLEGE *	L	2-4		Contin

JANLJ NADIJUN	vv	9-5	1/
JAMES MADISON	W	10-2 (6)	
RUTGERS *	W	3-1	19
RUTGERS *	L	1-5	
VILLANOVA *	L	2-3	23
VILLANOVA *	L	2-4	26
vs. Tennessee 6	W	6-0	
at Notre Dame *	L	0-8 (5)	27
at Notre Dame *	L	0-10 (5)	
at Pittsburgh *	W	4-0	29
at Pittsburgh *	L	1-2 (10)	May 4
at Radford	W	11-2 (5)	
at Radford	W	7-1	
at East Tennessee St.	W	10-1 (6)	Home game
at East Tennessee St.	W	6-0	* indicates
ST. JOHN'S *	W	5-0	<sup>1</sup> - Triangle (
ST. JOHN'S *	W	7-1	<sup>2</sup> - Sonic Ch
vs. Boston College * 7	W	1-0	<sup>3</sup> - Strawber
vs. Boston College * 7	W	4-3	4 - N.I.S.T. (
SETON HALL *	W	3-2 (9)	<sup>5</sup> - Hokie Fa
SETON HALL *	W	1-0 (9)	<sup>6</sup> - Hokie Ro
vs. Notre Dame <sup>8</sup>	W	8-3	<sup>7</sup> - State Lir
vs. Villanova <sup>8</sup>	W	3-0	<sup>8</sup> - at Salem
vs. Notre Dame <sup>8</sup>	L	1-2	
vs. Notre Dame <sup>8</sup>	L	1-3	
es in ALL CAPS			Recor
es BIG EAST game			

L

W

0-3

9-3

Home games in ALL \* - indicates BIG EAST gam

- <sup>1</sup> Triangle Classic at Raleigh, N.C.
- <sup>2</sup> Frost Classic at Chattanooga, Tenn.
- <sup>3</sup> Speedline Invitational at Plant City, Fla.
- <sup>4</sup> Hokie Classic at Blacksburg, Va.
- <sup>5</sup> at Salem, Va.

7

10

13

14

17

20

21

24

25

27

28

9

10

11

May 5 at Syracuse \*

JAMES MADISON

- <sup>6</sup> State Line Classic at Bristol, Tenn.
- <sup>7</sup> at Allentown, Pa.
- <sup>8</sup> BIG EAST Softball Tournament at Salem, Va.

#### 2003

#### Record 21-29 / BIG EAST 6-12 (10th) Coach Scot Thomas

Feb.	14	vs. Boston <sup>1</sup>	W	8-3
		vs. UNC Wilmington <sup>1</sup>	W	2-0
	23	vs. Ball State <sup>2</sup>	W	6-5
		vs. Chattanooga <sup>2</sup>	L	4-6
	28	vs. Oakland (Mich.) <sup>3</sup>	L	4-6
Mar.	1	vs. Central Michigan <sup>3</sup>	L	1-3
		vs. Western Michigan <sup>3</sup>	L	1-5
	2	vs. #16 South Carolina <sup>3</sup>	L	4-8
	7	vs. #10 Arizona State <sup>3</sup>	L	3-8
		vs. Santa Clara <sup>4</sup>	L	2-9
	8	vs. Sacramento State 4	L	5-7
		vs. San Jose State <sup>4</sup>	L	0-2
	9	vs. Georgia Tech <sup>4</sup>	L	0-6
	12	at James Madison	W	10-2
		at James Madison	L	4-7
	14	vs. St. Bonaventure <sup>5</sup>	W	9-7
		vs. Coastal Carolina <sup>5</sup>	L	1-5
	15	vs. Georgia State ⁵	L	2-3
		vs. North Carolina <sup>5</sup>	L	3-4
	21	ST. BONAVENTURE 6	L	3-4
		YOUNGSTOWN ST. 6	W	9-0 (5)
	22	LEHIGH <sup>6</sup>	W	7-1
		HARTFORD 6	W	11-1 (5)
	23	MARIST <sup>6</sup>	W	8-5
	25	RADFORD	W	4-2
		RADFORD	W	6-5
	29	SYRACUSE *	L	1-4
		SYRACUSE *	W	9-1 (6)
Apr.	2	at Liberty	L	0-1
		at Liberty	W	10-3
	5	at Seton Hall *	L	0-1
		at Seton Hall *	W	6-3
	6	at St. John's *	L	0-2
		at St. John's *	L	1-3
	12	CONNECTICUT *	W	4-0
		CONNECTICUT *	L	2-5

#### BOSTON COLLEGE \* 0-9 (5) 13 L 17 VIRGINIA W 6-5 VIRGINIA 5-10 (6) L at Pittsburgh \* W 6-0 at Pittsburgh \* L 2-4 vs. Tennessee 7 W 1-0 at Villanova ' L 7-10 at Villanova \* L 1-6 at Rutgers \* W 5-4 at Rutgers \* 7-10 L vs. Virginia 8 W 7-4 PROVIDENCE \* 1-5 L **PROVIDENCE** \* W 4-1 es in ALL CAPS BIG EAST game Classic at Raleigh, N.C. hallenge at Chattanooga, Tenn. erry Festival at Plant City, Fla. @ Sunnyvale, Calif. astpitch Club Classic at Salem, Va. ound Robin at Blacksburg, Va. ine Classic at Bristol, Tenn. n, Va.

#### 2004

#### rd 36-23 / BIG EAST 9-11 (T7th) Coach Scot Thomas

Feb.	13	vs. Buffalo <sup>1</sup>	W	5-0	$\Omega$
		at #7 Georgia <sup>1</sup>	L	0-8 (5)	2
	20	vs. Akron <sup>2</sup>	W	11-1 (6)	19
		vs. Campbell <sup>2</sup>	W	6-3	3
	21	vs. N. Carolina A&T St. <sup>2</sup>	W	10-1 (6)	G
		vs. Robert Morris <sup>2</sup>	W	14-7	20
	22	vs. Elon <sup>2</sup>	W	7-0	Ĭ
	27	vs. # 7 Michigan <sup>3</sup>	L	0-3	S
		vs. Georgia Tech <sup>3</sup>	L	5-6	
	28	vs. #14 Nebraska <sup>3</sup>	L	0-1 (8)	
	~~	vs. Ohio State <sup>3</sup>	w	1-0	
M =	29	vs. #18 Arizona St. <sup>3</sup>	L	2-5	
Mar.	3	RADFORD	w	7-2	
	7	RADFORD	L	5-6 (6)	
	/	vs. George Mason <sup>4</sup> vs. Toledo <sup>4</sup>	W	15-2 (5) 4-0	
	9	vs. St. Bonaventure <sup>4</sup>	Ŵ	4-0 11-2 (6)	
	9	vs. Central Michigan <sup>4</sup>	W	4-3	
	10	vs. Niagara <sup>4</sup>	Ŵ	4-3 3-0	2
	10	vs. Butler <sup>4</sup>	Ŵ	3-0	00
	12	vs. UMass <sup>5</sup>	Ŵ	2-1	5
	12	at Florida International 5	Ľ	2-4	6
	13	vs. Miami (Ohio) <sup>5</sup>	Ŵ	4-0	2
	15	vs. Massachusetts <sup>5</sup>	Ľ	4 0 0-4	00
	14	vs. Miami (Ohio) <sup>5</sup>	Ŵ	5-0	91
	17	JAMES MADISON	W	9-2	0
		JAMES MADISON	W	7-4	006 & 2007 NCAA
	19	EAST TENNESSEE ST. 6	W	6-4	N
		ST. FRANCIS 6	W	9-1	00
	20	MARSHALL <sup>6</sup>	W	3-2	2
		APPALACHIAN ST. 6	W	6-0	
	21	MOUNT ST. MARY'S 6	L	1-3	
	24	at Virginia	L	0-2	2
		at Virginia	W	5-2	
	27	at Boston College *	L	0-1 (12)	4
		at Boston College *	W	4-3	
	28	at Connecticut *	L	1-7	0
		at Connecticut *	W	7-6	S
April	2	RUTGERS *	W	8-0 (6)	õ
		RUTGERS *	W	9-1 (6)	n
	4	VILLANOVA *	L	2-8	2
		VILLANOVA *	L	0-7	
	10	PITTSBURGH *	W	7-4	2
		PITTSBURGH *	w	3-0	IT
	16	ST. JOHN'S *	L	3-14 (6)	t
	4.0	ST. JOHN'S *	w	5-1	0
	18	SETON HALL *	L	0-4	i
		SETON HALL *	VV	5-4	a
		C	tinuad a	novt nace	n
		Lon	ninuea or	n next page	4

Conti	inued	from previous page		
	21	vs. East Tennessee St. 7 vs. #11 Tennessee 7	L L	2-4 0-1 (9)
	24	at Providence * at Providence *	W	1-0 (8) 4-9
	27	vs. Virginia <sup>8</sup>	W	6-3 (8)
	30	at #25 Notre Dame *	L	0-5
		at #25 Notre Dame *	L	1-9 (5)
May	2	at Syracuse *	L	0-8 (6)
		at Syracuse *	L	4-6
	9	LIBERTY	W	3-0
		LIBERTY	W	7-1
		nes in ALL CAPS		
		tes BIG EAST game		
		Softball Invitational @ Athe		
		vitational @ Burlington, N.C.		
		eadoff Classic @ Columbus, G Spring Games @ Kissimmee, F		
		Gold Coca-Cola Classic @ Mia		
		astpitch Club Classic @ Black		
		ine Classic @ Bristol, Tenn.	sburg,	va.
		m, Va.		
		0005		
		2005		
	R	<b>ecord</b> 44-25 / ACC 4-1	.3 (7t	:h)
		Coach Scot Thoma	as	
		NCAA TOURNAMENT PARTIC	IPANT	S
Feb.	12	Iowa 1	L	0-8 (6)
		Stetson <sup>1</sup>	W	5-2
	13	Iowa 1	L	2-3
		Stetson <sup>1</sup>	W	2-1
	16	at South Carolina	W	6-5
		at South Carolina	W	3-0
	18	Miami University <sup>2</sup>	W	2-0
	10	James Madison <sup>2</sup>	W	7-0
	19	Western Kentucky <sup>2</sup> Tennessee-Chattanooga <sup>2</sup>	W W	3-2 (9) 3-2
	23	at Radford	W	3-2 3-2 (9)
	25	at Radford	Ŵ	13-3 (6)
	25	Iowa State 3	Ŵ	13-3 (0) 5-1
				51

College of Charleston  $^{\scriptscriptstyle 3}$ 

Winthrop <sup>3</sup>

Pittsburgh <sup>3</sup>

Iowa State <sup>3</sup>

Troy <sup>4</sup>

Iowa 4

Stetson 5

Stetson ⁵

St. Francis (Pa.) <sup>4</sup>

Mississippi State 4

Florida A&M <sup>4</sup>

at Jacksonville

at Jacksonville

Michigan State 5

Michigan State 5

MARYLAND \*

MARYLAND \*

MARYLAND \*

vs. Radford 7

vs. Radford 7

at Liberty

at Liberty

at Florida State \*

at Florida State \*

at Florida State \*

at North Carolina \*

at North Carolina \*

at North Carolina  $\,^*$ 

NORTH CAROLINA STATE \*

NORTH CAROLINA STATE  $\ast$ 

NORTH CAROLINA STATE  $\ensuremath{^*}$ 

Bethune-Cookman <sup>5</sup>

ST. BONAVENTURE 6

EAST TENNESSEE STATE 6

NORTH DAKOTA STATE 6

EAST TENNESSEE STATE 6

26

27

5

6

8

11

12

13

18

19

20

25

26

31

3

6

9

10

16

17

April 2

Mar. 4 W

W

W

W

W

W

W

W

L

W

L

W

W

L

W

W

W

W

L

W

W

L

L

W

W

L

L

L

W

W

W

L

L

L

L

L

1-0

5-1

4-3

4-3

8-1

1-3

3-8

7-4

6-5

9-1

1-5

4-3

5-0

3-6

5-4

3-1

2-3

2-4

2-5

4-1

4-2

2-1

0-1

3-9

7-9 (8)

6-10

11-1 (5)

8-4 (8)

2-1 (8)

4-5 (9)

2-1 (8)

8-0 (5)

0-10 (5)

1-0 (10)

8-0 (6) 4-3 (8)

	20	OHIO	W	5-3	
	20	OHIO	Ľ	5-7	
	23	#18 GEORGIA TECH *	Ŵ	9-5	
		#18 GEORGIA TECH *	Ľ	3-10	
	26	UNC GREENSBORO	Ŵ	7-1	
		UNC GREENSBORO	W	7-4	
	30	at Virginia *	L	1-4	
		at Virginia *	L	1-9 (5)	
May	1	at Virginia *	W	6-5	
-	5	WINTHROP	L	1-2	
		WINTHROP	W	2-1	
	12	Florida State <sup>9</sup>	W	3-2 (14)	
	13	Virginia <sup>9</sup>	L	1-2	
		North Carolina <sup>9</sup>	W	4-0	
	14	Maryland <sup>9</sup>	W	5-3	
		Virginia <sup>9</sup>	W	2-1	
	15	#16 Georgia Tech <sup>9</sup>	L	0-1	
	20	College of Charleston <sup>10</sup>	L	2-10 (6)	
	21	Miami University 10	W	4-1	
		College of Charleston <sup>10</sup>	L	3-6	
* - ir <sup>1</sup> - St <sup>2</sup> - Sc <sup>3</sup> - Cc <sup>4</sup> - Bi <sup>5</sup> - St <sup>6</sup> - Hi <sup>7</sup> - at <sup>8</sup> - St <sup>9</sup> - Al	ndicat etson onic C ougar uzz Cla etson okie F Saler sate Li CC Cha	es in ALL CAPS es ACC game Round Robin @ DeLand Fla. hallenge @ Chattanooga, Ter Classic @ Mt. Pleasant, S.C. assic @ Marietta, Ga. Tournament @ DeLand, Fla. astpitch Club Classic @ Blacl n, Va. ine Classic @ Bristol, Tenn. ampionship @ College Park, I Regionals @ Knoxville, Tenn.	ksburg,	Va.	
<b>2006</b> Record 39-21 / ACC 12-8 (3rd)					
		Coach Scot Thoma NCAA TOURNAMENT PARTIC	as	,	
Feb.	12	at Furman	w	90(6)	
ren.	12			8-0 (6)	
		at Furman	W	10-0	

⊦eb.	12	at Furman	W	8-0 (6)
		at Furman	W	10-0
	19	UNC Greensboro 1	W	3-0
		at Charlotte <sup>1</sup>	W	10-2 (5)
		UNC Greensboro 1	W	9-1
	24	Pittsburgh <sup>2</sup>	W	4-0
		at Coastal Carolina <sup>2</sup>	W	5-1
	25	Minnesota <sup>2</sup>	W	6-1
		at Coastal Carolina <sup>2</sup>	W	4-0 (5)
Mar.	1	RADFORD	W	3-2 (9)
		RADFORD	L	0-11 (5)
	3	Portland State <sup>3</sup>	L	1-3
		Nevada <sup>3</sup>	W	6-5 (11)
	4	#12 Arizona State <sup>3</sup>	W	2-1 (8)
		Southern Utah <sup>3</sup>	W	10-2 (6)

-3	1	5	at UNLV <sup>3</sup>	W	2-1
-7		9	Central Michigan 4	W	6-3
-5			Tennessee Chattanooga 4	L	0-1
10		10	Illinois <sup>4</sup>	Ĺ	4-5
-1			Coastal Carolina 4	L	3-4
-4		11	Fordham <sup>4</sup>	W	5-4
-4			Northern Illinois <sup>4</sup>	W	6-3
5)		12	NC State 4	L	0-1 (8)
-5		18	VIRGINIA *	W	4-1
-2			VIRGINIA *	L	3-4
-1		19	VIRGINIA *	W	10-2 (5)
4)		22	MARSHALL	W	9-5
-2			MARSHALL	W	12-5 (6)
-0 -3		25	at NC State *	W	3-2
-1			at NC State *	L	0-8 (5)
-1		26	at NC State *	W	2-1 (9)
6)		28	SOUTH CAROLINA	W	1-0
-1			SOUTH CAROLINA	W	2-1 (5)
-6	Apr.	1	at Boston College *	W	2-0
	'	2	at Boston College *	W	7-6
			at Boston College *	W	6-0
		9	at Maryland *	L	0-1 (8)
			at Maryland *	L	1-5
		12	at Ohio	W	4-3
			at Ohio	L	1-3
		15	#23 NORTH CAROLINA *	L	0-1
			#23 NORTH CAROLINA *	W	3-0
		16	#23 NORTH CAROLINA *	L	0-2
		18	East Tennessee State 5	W	8-2
		21	FLORIDA STATE *	W	2-0
		22	FLORIDA STATE *	W	10-2 (5)
			FLORIDA STATE *	L	7-9
		25	at UNC Greensboro	W	2-0
			at UNC Greensboro	W	5-3
		29	at Georgia Tech *	W	4-2
			at Georgia Tech *	W	4-1
		30	at Georgia Tech *	L	2-3
	May	4	LIBERTY	L	5-6
6)	-		LIBERTY	L	0-3
-0		11	Virginia <sup>6</sup>	L	0-3
-0			Maryland 6	W	1-0
5)		12	#22 NC State 6	L	2-7
-1		19	#19 Louisville 7	W	1-0 (12)
-0		20	#6 Tennessee 7	L	1-9 (5)
-1			#19 Louisville 7	L	1-10 (5)
-1	Home	e nam	es in ALL CAPS		
5)			tes ACC game		
9)			te Tournament @ Charlotte, I	N.C.	
5)			Beach Chevy Chanticleer Class		onway, S.C.
-3			ournament @ Las Vegas, Nev		
1)	4 - US	SF-ad <sup>4</sup>	idas Invitational @ Clearwate		
8)	⁵ - St	ate Li	ine Classic @ Bristol, Tenn.		

- <sup>6</sup> ACC Championship @ Chapel Hill, N.C.
  - <sup>7</sup> NCAA Regionals @ Knoxville, Tenn.



The 2007 squad won the program's first conference title, beating Georgia Tech for the ACC crown.

2007		8 Central Michigan Fordham ⁵	1 <sup>5</sup>   V	_ 0-2 V 5-0		#21 North Carolina * #21 North Carolina *	W 2-0 W 3-1 (12)
<b>Record</b> 49-16 / ACC 15-5 (	(1st)	9 Robert Morris <sup>5</sup>	v			ARYLAND *	W 5-1 (12) W 5-4
Coach Scot Thomas		Hofstra <sup>5</sup>	V			ARYLAND *	W 11-1 (5)
ACC CHAMPIONS/NCAA TOURNAMENT P	ARTICIPANTS	10 Ohio State <sup>5</sup> Villanova <sup>5</sup>	N N	_ 0-4 V 3-2 (8)		ARYLAND * JRMAN	L 4-5 W 3-1
Feb. 10 Tennessee Tech <sup>1</sup>	6-2	11 Western Michiga		( )		JRMAN	W 7-1
Alabama-Birmingham <sup>1</sup> L	. 1-5	Ohio State 5	V			OSTON COLLEGE *	W 3-0
11 at Georgia State <sup>1</sup> W Tennessee Tech <sup>1</sup> W		14 at #24 South Car at #24 South Car		L 1-2 V 5-1		DSTON COLLEGE * DSTON COLLEGE *	W 2-1 L 1-9 (5)
16 Tennessee Tech <sup>2</sup> W		17 #18 GEORGIA TE				Liberty	W 3-2 (9)
Tulsa <sup>2</sup> W	/ 2-1	18 #18 GEORGIA TE				Liberty	W 5-1
17 at Auburn <sup>2</sup> W Alabama-Birmingham <sup>2</sup> L		#18 GEORGIA TE 24 at Florida State		L 1-21 (5) V 1-0 (8)		rginia <sup>6</sup> Florida State <sup>6</sup>	W 4-1 W 4-0
18 Notre Dame <sup>2</sup> W		at Florida State		2-10 (6)		orth Carolina 6	W 3-0
23 Coastal Carolina <sup>3</sup> L	. 1-5	25 at Florida State				17 Georgia Tech 6	W 2-0
Lehigh <sup>3</sup> W 24 #18 Georgia <sup>3</sup> W		31 #24 NC STATE * #24 NC STATE *	V	V 2-0 L 1-2		nisius <sup>7</sup> #21 Ohio State <sup>7</sup>	W 5-0 L 1-2
Illinois State <sup>3</sup>		April 1 #24 NC STATE *	V			I State Fullerton 7	L 0-1
25 #13 Michigan <sup>3</sup> L	÷ -	4 at Longwood		2-3	Home games i	n ALL CAPS	
28 at Radford W at Radford W		at Longwood 6 at Virginia *	V V		* - indicates	5	the star Ca
Mar. 2 Jacksonville State <sup>4</sup>		7 at Virginia *	V		5	e First Pitch Classic @ A ional @Auburn, Ala.	itianta, Ga.
UCF <sup>4</sup> W		at Virginia *	V	( )	<sup>3</sup> NFCA Leadof	f Classic @ Columbus, G	
4 Eastern Michigan <sup>4</sup> L Stetson <sup>4</sup> W		10 CAMPBELL CAMPBELL	v v	( )	5	es @ Altamonte Springs,	
Stelson	J-0	1			•	g Break Invitational @ ( onship @ Tallahassee, Fla	
						nals @ Columbus, Ohio	
	HE	SERIE	LS R	VES	UL!	TS	
Akron (4-1)	3-25-01 W, 8	3-0 (5) Blacksburg	2-22-96 L, (	)-3Jeff	erson City, TN	3-28-04 L, 1-7	Storrs, CT
3-21-97 L, 2-5 Rock Hill, SC	4-29-02 W, 1	1-0 Allentown, PA			5	3-28-04 W, 7-6	
2-20-98 W, 10-5 Durham, NC 3-3-01 W, 7-1Virginia Beach, VA		4-3 Allentown, PA 2-4 Blacksburg	Central Florid	la (1-0) 2-1Altamon	te Springs El	Cornell (2-1)	,
3-15-02 W, 2-0 Blacksburg		9 (5) Blacksburg	520, 11,	L 1	te springs, re	3-18-96 L, 1-3	Blacksburg
2-20-04 W, 11-1 (6)Burlington, NC		-1 (12) Chestnut Hill, MA	Central Michi			3-18-96 W, 4-0	-
Alabama (0-1)		4-3 Chestnut Hill, MA 2-0 Chestnut Hill, MA		D-4T.		3-2-01 W, 2-0	. Virginia Beach, VA
2-20-00 L, 0-1 (8) Raleigh, NC	4-2-06 W, 7	7-6 Chestnut Hill, MA	3-9-04 W,	4-3	Kissimmee, FL	Dayton (11-3)	
Alabama-Birmingham (0-2)		5-0 Chestnut Hill, MA 3-0 Blacksburg		6-3 )-2		3-30-96 W, 9-6 3-30-96 W, 6-5	-
2-10-07 L, 1-5 Atlanta, GA		2-1Blacksburg	5007 2,0	<i></i>		4-4-97 W, 9-1 (5)	
2-17-07 L, 9-10Auburn, AL	4-29-07 L, 1	-9 (5) Blacksburg	Charlotte (6				Blacksburg
Appalachian State (1-0)	Bowling Gree	n (1-0)		12-3 (6) )-9 (5)		4-10-98 L, 0-1 4-10-98 L, 5-9	5
3-20-04 W, 6-0 Blacksburg		5-1 Rock Hill, SC	3-25-98 W,	8-6 (8)	Blacksburg	5-2-98 W, 3-2 (8)	Kingston, RI
Avisona Stata (1.2)	Brown (2.0)			2-5		4-25-99 W, 4-2	
Arizona State (1-2) 3-7-03 L, 3-8Sunnyvale, CA	Brown (2-0) 3-26-99 W. 1	1-0 Richmond, VA		4-0 8-5 (9)	-	4-25-99 W, 10-0 (5) 5-8-99 W, 5-0	Salem, VA
2-29-04 L, 2-5 Columbus, GA		17-5 Blacksburg	2-24-02 W,	8-1	Charlotte, NC	4-16-00 L, 1-2	
3-4-06 W, 2-1 (8) Las Vegas, NV	Bucknell (0-1	١	2-19-06 W,	10-2 (5)	Charlotte, NC	4-16-00 W, 5-3 5-11-00 W, 4-0	-
Arkansas (0-2)	· · ·	9 (6) Salem, VA	Coastal Carol	ina (5-5)		5-12-00 W, 1-0	
2-18-01 L, 0-1Monroe, LA				)-8 (6)			
3-1-02 L, 0-5 Chattanooga, TN	Buffalo (1-0)	5-0 Athens, GA		2-5 1-0		Davis & Elkins (1-0) 3-22-96 W, 13-4 (5)	Salem VA
Auburn (1-0)	2 15 04 11, 1			5-1	5.	5 EE 50 W, 15 4 (5)	Julian Sulem, Wi
2-17-07 W, 1-0 Auburn, Al	Butler (1-0)	N N N N N N N N N N N N N N N N N N N		6-5 (6)		Delaware (3-0)	C :!! NC
Ball State (1-1)	3-10-04 W, 3	3-0 Kissimmee, FL		1-5 5-1		2-27-99 W, 7-3 2-28-99 W, 11-3 (5)	
2-18-00 L, 3-4 Raleigh, NC	Cal State Full	erton (0-1)		4-0 (5)		3-3-01 W, 11-0 (5)	
2-23-03 W, 6-5 Chattanooga, TN	5-19-07 L,O	-1 Columbus, OH		3-4		Fast Courting (F. 2)	
Bethune-Cookman (1-1)	Campbell (5-2	2)	2-23-07 L, .	1-5	Columbus, GA	East Carolina (5-3) 4-25-98 W, 4-3	Blacksburg
3-17-00 W, 4-1Tallahassee, FL		4-3Blacksburg	-	arleston (2-2)		4-26-98 W, 4-3	Blacksburg
3-12-05 L, 4-5 (9) DeLand, FL		B-7Blacksburg		5-1 1 0 M+		2-28-99 L, 2-4 (6)	
Bloomsburg (0-1)		-5Buies Creek, NC -12 (5)Buies Creek, NC		1-0Mt 2-10 (6)Mt		3-31-00 W, 4-1 4-2-00 W, 3-0	
3-10-98 L, 2-6 Orlando, FL	2-20-04 W, 6	5-3Burlington, NC		3-6		4-13-01 L, 0-2	Blacksburg
Boston University (2-0)		10-0 (5) Blacksburg 7-1 Blacksburg	Connecticut	(6-3)		4-14-01 W, 7-6 (8)	
3-10-00 W, 4-3 (8) Tampa, FL	4-10-07 W, 1	BIACKSDUIG	Connecticut 3-24-00 L, (	(0-3) )-1	Atlanta, GA	2-16-02 L, 2-3	Rateryn, NC
2-14-00 W, 8-3 Raleigh, NC	Canisius (2-0	,	3-31-01 W,	3-2 (10)	Blacksburg	East Tennessee State	
Boston College (12-4)		4-0Blacksburg 5-0Columbus, OH		3-2 7-5	-		Blacksburg
3-26-99 W, 1-0 Richmond, VA	J-10-07 W, :			7-5 3-0		4-4-01 W, 2-0 4-25-02 W, 10-1 (6)	
3-27-99 W, 2-0 Richmond, VA	Carson-Newm	· · ·	4-12-03 W,	4-0	Blacksburg		
3-25-01 W, 2-1 Blacksburg	2-22-96 L, C	-10 (5)Jefferson City, TN	4-12-03 L, 2	2-5	Blacksburg	Con	tinued on next page

2007 ACC Regular Season & Tournament Champions 2005, 2006 & 2007 NCAA Regional Participant

Continued from previous page 4-25-02 W, 6-0.....Johnson City, TN 3-19-04 W, 6-4..... Blacksburg 4-21-04 L, 2-4 ..... Bristol, TN 3-18-05 W, 9-1..... Blacksburg 3-20-05 W, 4-3..... Blacksburg 4-18-06 W, 8-2..... Bristol, TN Eastern Michigan (0-1) 3-4-07 L, 1-6 ..... Altamonte Springs, FL Elon (3-0) 3-19-99 W, 4-0..... Rock Hill, SC 2-15-02 W, 15-4 ..... Raleigh, NC 2-22-04 W, 7-0.....Burlington, NC Evansville (1-3) 3-13-98 L, 1-2 .....Conway, SC 3-14-98 W, 5-1.....Conway, SC 3-6-99 L, 1-6 ..... Atlanta, GA 3-25-00 L, 1-9 (5) ..... Atlanta, GA Florida (0-4) 2-19-99 L, 1-2 (8) ..... Gainesville, FL 2-19-99 L, 0-3 ..... Gainesville, FL 3-9-00 L, 2-3 ..... Tampa, FL 3-12-00 L, 0-7 ..... Tampa, FL Florida A&M (4-0) 3-10-99 W, 4-0.....Tallahassee, FL 3-10-99 W, 8-1.....Tallahassee, FL 3-12-99 W, 3-1.....Tallahassee, FL 3-5-05 W, 8-1..... Marietta, GA Florida Atlantic (1-1) 3-14-99 L, 1-4 .....Tallahassee, FL 3-10-00 W, 1-0..... Tampa, FL Florida International (0-1) 3-12-04 L, 2-4 ......Miami, FL Florida State (6-5) 4-2-05 L, 2-4 ......Tallahassee, FL 4-2-05 L, 2-3 .....Tallahassee, FL 4-3-05 L, 2-5 .....Tallahassee, FL 5-12-05 W, 3-2 (14)..... College Park, MD 4-21-06 W, 2-0..... Blacksburg 4-22-06 W, 10-2 (5) ..... Blacksburg 4-22-06 L, 7-9 ..... Blacksburg 3-24-07 W, 1-0 (8).....Tallahassee, FL 3-25-07 L, 2-10.....Tallahassee, FL 3-25-07 W, 1-0.....Tallahassee, FL 5-11-07 W, 4-0.....Tallahassee, FL Fordham (12-0) 3-24-96 W, 6-5..... Blacksburg 3-24-96 W, 7-4..... Blacksburg 3-24-97 W, 7-3..... Salem, VA 3-24-97 W, 7-3..... Salem, VA 4-5-98 W, 13-5 (5) ..... Blacksburg 4-5-98 W, 11-1 (5)..... Blacksburg 4-17-99 W, 11-1 (6) ..... Bronx, NY 4-17-99 W, 4-0..... Bronx, NY 4-30-00 W, 10-1 (5) ..... Blacksburg 4-30-00 W, 11-2 (6)..... Blacksburg 3-11-06 W, 5-4.....Clearwater, FL 3-8-07 W, 5-0.....Clearwater, FL Furman (5-0) 3-18-00 W, 5-0.....Tallahassee, FL 2-12-06 W, 8-0 (6)..... Greenville, SC 2-12-06 W, 10-0 ..... Greenville, SC 4-25-07 W, 3-1..... Blacksburg 4-25-07 W, 7-1..... Blacksburg Gannon (0-1) 3-7-97 L, 1-3 .....Ft. Myers, FL

Gardner-Webb (2-0) 3-29-02 W, 8-0 (5)..... Blacksburg 3-30-02 W, 8-0 (6)..... Blacksburg George Mason (7-3) 3-13-97 L, 6-7 ..... Blacksburg 3-13-97 L, 3-4 ..... Blacksburg 2-21-98 W, 11-1 (5) ..... Durham, NC 2-26-99 W, 1-0 (8).....Greenville, NC 3-26-99 W, 3-0..... Richmond, VA 3-31-99 W, 2-1..... Fairfax, VA 3-31-99 L, 0-1 ..... Fairfax, VA 3-22-00 W, 8-0 (5)..... Blacksburg 3-22-00 W, 6-2..... Blacksburg 3-7-04 W, 15-2 (5) ...... Kissimmee, FL Georgia (1-2) 2-21-98 L, 3-4 (9) ..... Durham, NC 2-13-04 L, 0-8 (5) ..... Athens, GA 2-24-07 W, 4-0..... Columbus, GA Georgia Southern (0-1) 3-29-97 L, 3-4 ..... Atlanta, GA Georgia State (5-3) 3-1-98 W, 7-1..... Atlanta, GA 3-7-99 W, 3-0 (6)..... Atlanta, GA 3-13-99 W, 4-0.....Tallahassee, FL 3-19-00 L, 1-4 .....Tallahassee, FL 3-24-00 L, 1-4 ..... Atlanta, GA 3-10-02 W, 4-0..... Plant City, FL 3-15-03 L, 2-3 ..... Salem, VA 2-11-07 W, 6-2..... Atlanta, GA Georgia Tech (8-8) 3-1-98 L, 1-2 ..... Atlanta, GA 2-17-99 L, 4-5 ..... Atlanta, GA 2-17-99 W, 3-2..... Atlanta, GA 3-6-99 W, 10-6 ..... Atlanta, GA 3-9-03 L, 0-6 .....Sunnyvale, CA 2-27-04 L, 5-6 ..... Columbus, GA 4-23-05 W, 9-5..... Blacksburg 4-23-05 L, 3-10..... Blacksburg 5-15-05 L, 0-1 ..... College Park, MD 4-29-06 W, 4-2..... Atlanta, GA 4-29-06 W, 4-1..... Atlanta, GA 4-30-06 L, 2-3 ..... Atlanta, GA 3-17-07 W, 5-1..... Blacksburg 3-18-07 W, 6-0..... Blacksburg 3-18-07 L, 1-21..... Blacksburg 5-13-07 W, 2-0.....Tallahassee, FL Grand Valley (1-0) 3-6-97 W, 9-5.....Ft. Myers, FL Hampton (1-1) 4-17-96 L, 4-7 ..... Blacksburg 4-17-96 W, 4-1..... Blacksburg Hartford (3-0) 3-22-01 W, 7-0..... Blacksburg 3-22-01 W, 5-0..... Blacksburg 3-22-03 W, 11-1 (5) ..... Blacksburg Harvard (1-0) 4-1-00 W, 11-1 (5)..... Blacksburg Hofstra (2-0) 3-10-02 W, 6-0.....Plant City, FL 3-9-07 W, 1-0.....Clearwater, FL Holy Cross (1-1) 3-3-97 L, 2-5 .....Ft. Myers, FL 3-6-97 W, 4-2.....Ft. Myers, FL Holy Family (1-0) 3-3-97 W, 10-4 (6) .....Ft. Myers, FL

Illinois (0-2) 3-18-01 L, 0-3 ..... Rock Hill, SC 3-10-06 L, 4-5 ..... Clearwater, FL 4-2-03 5-9-04 Illinois-Chicago (0-1) 5-9-04 2-21-98 L, 1-9 (6) ..... Durham, NC 4-6-05 4-6-05 Illinois State (1-0) 5-4-06 2-24-07 W, 3-1..... Columbus, GA 5-4-06 5-1-07 Iowa (0-5) 5-1-07 3-10-01 L, 1-4 .....Sunnyvale, CA 3-11-01 L, 1-6 .....Sunnyvale, CA 2-12-05 L, 0-8 (6) ..... DeLand, FL 2-13-05 L, 2-3 ..... DeLand, FL 3-6-05 L, 1-3 ..... Marietta, GA Iowa State (2-0) 2-25-05 W, 5-1.....Mt. Pleasant, SC 2-27-05 W, 1-0 (10) ..... Mt. Pleasant, SC Jacksonville (1-1) 3-8-05 W, 8-4 (8)..... Jacksonville, FL 3-8-05 L, 3-8 ..... Jacksonville, FL 5-20 Jacksonville State (1-0) 3-2-07 W, 8-0 (5) Altamonte Springs, FL James Madison (6-1) 4-10-02 W, 9-3..... Blacksburg 4-10-02 W, 10-2 (6)..... Blacksburg 3-12-03 W, 10-2 ..... Harrisonburg, VA 3-12-03 L, 4-7 ..... Harrisonburg, VA 3-17-04 W, 9-2..... Blacksburg 3-17-04 W, 7-4..... Blacksburg 2-18-05 W, 7-0..... Chattanooga, TN Kansas (1-0) 3-13-99 W, 3-2 (8).....Tallahassee, FL Kentucky (2-0) 3-4-00 W, 6-3 (9)..... Bristol, TN 2-24-01 W, 3-0..... Chattanooga, TN La Salle (7-3) 4-27-96 L, 3-6 ..... Blacksburg 4-27-96 L, 1-9 ..... Blacksburg 3-16-97 L, 0-7 .....Philadelphia, PA 3-16-97 W, 2-1 (8).....Philadelphia, PA 4-6-98 W, 5-1..... Blacksburg 4-6-98 W, 9-7..... Blacksburg 4-18-99 W, 6-0.....Philadelphia, PA 4-18-99 W, 4-1.....Philadelphia, PA 4-29-00 W, 12-2 (5)..... Blacksburg 4-29-00 W, 8-0 (5)..... Blacksburg Lehigh (2-0) 3-22-03 W, 7-1..... Blacksburg 2-23-07 W, 4-0..... Columbus, GA Liberty (19-11) 3-1-96 L, 1-6 (6) ..... Blacksburg 3-1-96 L, 0-3 ..... Blacksburg 3-23-96 L, 1-6 ..... Salem, VA 4-4-96 L, 1-8 ..... Lynchburg, VA 4-4-96 L, 0-3 ..... Lynchburg, VA 4-12-97 W, 2-1..... Lynchburg, VA 4-12-97 W, 4-0..... Lynchburg, VA 4-1-97 W, 5-1..... Blacksburg 4-1-97 L, 2-6 ..... Blacksburg 4-21-98 L, 1-2 ..... Lynchburg, VA 4-21-98 L, 2-5 ..... Lynchburg, VA 3-24-99 W, 4-3..... Blacksburg 3-24-99 W, 1-0..... Blacksburg 4-1-00 W, 5-0..... Blacksburg W, 4-3 (8)..... Blacksburg 4-2-00 4-19-00 W, 2-0..... Lynchburg, VA 4-6-96 4-19-00 W, 12-0 (5)..... Lynchburg, VA 2-23-01 W, 2-1 (11)..... Chattanooga, TN 3-27-02 W, 12-1 (5)..... Blacksburg

3-27-02 W, 10-0 (5) ..... Blacksburg 4-2-03 L, 0-1 ..... Lynchburg, VA W, 10-3 ..... Lynchburg, VA W, 3-0..... Blacksburg W, 7-1..... Blacksburg W, 4-1..... Lynchburg, VA W, 4-2..... Lynchburg, VA L, 5-6 ..... Blacksburg L, 0-3 ..... Blacksburg W, 3-2 (9)..... Lynchburg, VA W, 5-1..... Lynchburg, VA Longwood (1-1) 4-4-07 L, 2-3 ..... Farmville, VA 4-4-07 W, 13-8 ..... Farmville, VA Long Beach State (1-0) 3-9-01 W, 2-1.....Sunnyvale, CA Long Island (0-1) 2-17-02 L, 3-5 ..... Raleigh, NC Louisville (1-1) 5-19-06 W, 1-0 (11)..... Knoxville, TN L, 1-10 (5) ..... Knoxville, TN Loyola-Chicago (1-0) 3-7-99 W, 4-0..... Atlanta, GA Lynchburg College (2-0) 4-24-96 W, 10-5 ..... Blacksburg 4-24-96 W, 9-1 (5)..... Blacksburg Maine (0-3) 3-21-97 L, 3-6 ..... Rock Hill, SC 3-22-97 L, 3-11 (6) ..... Rock Hill, SC 3-11-98 L, 0-1 ..... Orlando, FL Marist (2-0) 3-3-01 W, 8-2.....Virginia Beach, VA 3-23-03 W, 8-5..... Blacksburg Marshall (7-4) 4-10-96 L, 2-3 ..... Huntington, WV 4-10-96 L, 0-3 ..... Huntington, WV 4-8-97 W, 8-7..... Blacksburg 2-26-99 W, 3-0..... Greenville, NC 3-29-00 W, 1-0..... Huntington, WV 3-29-00 L, 0-2 ..... Huntington, WV 2-23-01 W, 9-4..... Chattanooga, TN 2-25-01 L, 2-3 (8) ..... Chattanooga, TN 3-20-04 W, 3-2..... Blacksburg 3-22-06 W, 9-5..... Blacksburg 3-22-06 W, 12-5 (6) ..... Blacksburg Maryland (5-9) 3-15-97 L, 2-7 ..... College Park, MD 3-15-97 L, 4-12 (5) ..... College Park, MD 3-28-97 L, 8-9 ..... Atlanta, GA 3-17-00 L, 2-10 (6) ......Tallahassee, FL 3-25-05 W, 5-0..... Blacksburg 3-26-05 L, 0-10 (5) ..... Blacksburg 3-26-05 L, 3-6 ..... Blacksburg 5-14-05 W, 5-3..... College Park, MD 4-8-06 L, 0-1 (8) ..... College Park, MD 4-8-06 L, 1-5 ..... College Park, MD 5-11-06 W, 1-0..... Chapel Hill, NC 4-21-07 W, 5-4..... Blacksburg 4-21-07 W, 11-1 (5) ..... Blacksburg 4-22-07 L, 4-5 ..... Blacksburg Maryland-Eastern Shore (1-0) 3-15-96 W, 9-1 (5)..... Hampton, VA Massachusetts (2-15) 4-6-96 L, 1-10 (5) ..... Blacksburg L, 0-16 (5) ..... Blacksburg 4-13-97 L, 0-8 (5) ..... Amherst, MA 4-13-97 L, 2-6 ..... Amherst, MA 4-18-98 L, 0-5 ..... Blacksburg 4-18-98 L, 1-14 (5) ..... Blacksburg 5-1-98 L, 0-7 .....Kingston, RI 5-3-98 L, 1-3 ......Kingston, RI 5-2-99 L, 0-3 ..... Amherst, MA L, 1-4 ..... Amherst, MA 5-2-99 L, 0-2 ..... Salem, VA 5-9-99 4-8-00 L, 5-7 ..... Blacksburg 4-8-00 W, 3-1..... Blacksburg 5-12-00 L, 2-6 ..... Amherst, MA 5-13-00 L, 0-6 ..... Amherst, MA 3-12-04 W, 2-1.....Miami, FL 3-13-04 L, 0-4 ......Miami, FL Massachusetts-Lowell (1-1) 3-15-96 W, 5-4..... Hampton, VA 3-16-96 L, 12-14 ..... Hampton, VA Miami University (5-1) 2-15-02 L, 6-7 ..... Raleigh, NC 2-16-02 W, 10-2 (5) ..... Raleigh, NC 3-13-04 W, 3-0..... Miami, FL 3-14-04 W, 5-0..... Miami, FL 2-18-05 W, 2-0..... Chattanooga, TN 5-21-05 W, 4-1..... Knoxville, TN Michigan (1-3) 2-20-99 W, 6-2..... Gainesville, FL 2-20-99 L, 0-5 ..... Gainesville, FL 2-27-04 L, 0-3 ..... Columbus, GA 2-25-07 L, 0-1 ..... Columbus, GA Michigan State (2-1) 3-11-00 L, 2-3 ..... Tampa, FL 3-11-05 W, 2-1 (9)..... DeLand, FL 3-13-05 W, 2-1 (8)..... DeLand, FL Middle Tennessee (1-0) 3-1-02 W, 2-1..... Chattanooga, TN Milligan (0-2) 4-15-96 L, 4-10..... Blacksburg 4-15-96 L, 2-10..... Blacksburg Minnesota (1-0) 2-25-06 W, 6-1.....Conway, SC Mississippi State (1-0) 3-5-05 W, 4-3..... Marietta, GA Monmouth (1-1) 3-4-97 W, 5-4 (8).....Ft. Myers, FL 3-8-97 L, 0-3 .....Ft. Myers, FL Mount St. Mary's (0-1) 3-21-04 L, 1-3 ..... Blacksburg Nebraska (0-1) 2-28-04 L, 0-1 (8) ..... Columbus, GA Nevada (1-0) 3-3-06 W, 6-5 (11)..... Las Vegas, NV Niagara (1-0) 3-10-04 W, 3-0.....Kissimmee, FL Northeast La. (now La-Monroe) (1-0) 3-21-98 W, 8-6 (4)..... Rock Hill, SC North Carolina (7-7) 3-3-96 L, 1-18 (5) .....Conway, SC 2-20-98 W, 3-2..... Durham, NC 3-25-00 L, 0-5 ..... Atlanta, GA 3-15-03 L, 3-4 ..... Salem, VA 4-9-05 W, 2-1.... Chapel Hill, NC 4-9-05 L, 1-11 (5) ..... Chapel Hill, NC 4-10-05 L, 0-1 ..... Chapel Hill, NC 5-13-05 W, 4-0..... College Park, MD 4-15-06 L, 0-1 ..... Blacksburg 4-15-06 W, 3-0..... Blacksburg 4-16-06 L, 0-2 ..... Blacksburg

4-14-07 W, 2-0..... Chapel Hill, NC 4-14-07 W, 3-1 (12)..... Chapel Hill, NC 5-12-07 W, 3-0.....Tallahassee, FL North Carolina A&T (6-0) W, 9-1 (5)..... Blacksburg 4-2-96 4-2-96 W, 6-5..... Blacksburg 4-22-97 W, 8-0 (6)..... Greensboro, NC 4-22-97 W, 4-0..... Greensboro, NC 4-25-98 W, 15-2 (5)..... Blacksburg 2-21-04 W, 10-1 (6) ...... Burlington, NC North Carolina Greensboro (9-3) 4-26-97 L, 4-5 ..... Blacksburg 4-28-98 L, 2-3 ..... Greensboro, NC 4-28-98 L, 0-2 ..... Greensboro, NC 4-21-99 W, 1-0..... Blacksburg 4-21-99 W, 3-0..... Blacksburg 2-19-00 W, 4-0..... Raleigh, NC 4-26-05 W, 7-1..... Blacksburg 4-26-05 W, 7-4..... Blacksburg 2-19-06 W, 3-0..... Charlotte, NC 2-19-06 W, 9-1..... Charlotte, NC 4-25-06 W, 2-0..... Greensboro, NC 4-25-06 W, 5-3..... Greensboro, NC North Carolina State (4-7) 4-16-05 L, 3-9 ..... Blacksburg 4-16-05 L, 7-9 (8) ..... Blacksburg 4-17-05 L, 6-10..... Blacksburg 3-12-06 L, 0-1 (8) ..... Clearwater, FL 3-25-06 W, 3-2..... Raleigh, NC 3-25-06 L, 0-8 (5) ..... Raleigh, NC 3-26-06 W, 2-1 (9)..... Raleigh, NC 5-12-06 L, 2-7 ..... Chapel Hill, NC 3-31-07 W, 2-0..... Blacksburg 3-31-07 L, 1-2 ..... Blacksburg 4-1-07 W, 8-0 (5)..... Blacksburg North Carolina Wilmington (1-0) 2-14-03 W, 2-0..... Raleigh, NC North Dakota State (0-1) 3-19-05 L, 1-5 ..... Blacksburg Northern Illinois (2-0) 3-7-02 W, 5-4 (9).....Plant City, FL 3-11-06 W, 6-3.....Clearwater, FL Northern Iowa (1-1) 3-17-00 W, 4-1.....Tallahassee, FL 3-18-01 L, 0-2 .....Monroe, LA Northwood (1-0) 3-7-97 W, 3-2.....Ft. Myers, FL Northwestern State (0-1) 3-1-98 L, 2-4 ..... Atlanta, GA Notre Dame (2-10) 3-4-00 L, 0-1 (8) ..... Bristol, TN 3-5-00 L, 0-3 ..... Bristol, TN 4-21-01 L, 0-5 ..... Blacksburg 4-21-01 L, 0-4 ..... Blacksburg 4-20-02 L, 0-8 (5) ..... South Bend, IN 4-20-02 L, 0-10 (5) ...... South Bend, IN 5-9-02 W, 8-3..... Salem, VA 5-11-02 L, 1-2 ..... Salem, VA 5-11-02 L, 1-3 ..... Salem, VA 4-30-04 L, 0-5 .....South Bend, IN 4-30-04 L, 1-9 (5) ......South Bend, IN 2-18-07 W, 2-0.....Auburn, AL Oakland (Mich.) (0-1) 2-28-03 L, 4-6 ..... Plant City, FL Ohio (3-2) 2-28-99 W, 5-0..... Greenville, NC 4-20-05 W, 5-3..... Blacksburg 4-20-05 L, 5-7 ..... Blacksburg 2-28-07 W, 2-1.....Radford, VA

4-12-06 W, 4-3.....Athens, OH Rhode Island (7-4) 4-12-06 L, 1-3 .....Athens, OH 4-7-96 L, 2-7 ..... 4-7-96 Ohio State (2-2) 4-12-97 W, 4-2..... 2-28-04 W, 1-0..... Columbus, GA 4-12-97 L, 1-5 ..... 3-10-07 L, 0-4 ..... Clearwater, FL 3-8-98 3-11-07 W, 2-0..... Clearwater, FL 4-20-98 L, 2-5 ..... 5-19-07 L, 1-2 ..... Columbus, OH 4-20-98 W, 7-6..... 5-1-99 Oklahoma State (1-1) 5-1-99 3-11-00 W, 2-1..... Tampa, FL 4-9-00 W, 5-1..... 3-8-02 L, 2-8 ..... Plant City, FL 4-9-00 W, 3-0..... Oregon (1-1) Robert Morris (2-0) 3-9-01 L, 2-3 ..... Sunnyvale, CA 2-21-04 W, 14-7 ..... E 3-9-07 W, 8-1..... 3-10-01 W, 8-7 (9) ..... Sunnyvale, CA Pittsburgh (9-2) Rutgers (6-4) 3-7-99 W, 3-0.....Atlanta, GA 4-24-98 L, 8-9 ..... 4-22-01 W, 5-0.....Blacksburg 4-26-98 W, 13-10 ..... 4-22-01 W, 2-1.....Blacksburg 4-7-01 W, 1-0..... F 4-21-02 W, 4-0.....Pittsburgh, PA 4-7-01 L, 1-3 ...... F 4-21-02 L, 1-2 (10).....Pittsburgh, PA 4-13-02 W, 3-1..... 4-19-03 W, 6-0.....Pittsburgh, PA 4-13-02 L, 1-5 ..... 4-19-03 L, 2-4 .....Pittsburgh, PA 4-27-03 W, 5-4..... F 4-10-04 W, 7-4.....Blacksburg 4-27-03 L, 7-10...... F 4-2-04 W, 8-0 (6)..... 4-10-04 W, 3-0.....Blacksburg 2-26-05 W, 4-3..... Mt. Pleasant, SC 4-2-04 W, 9-1 (6)..... 2-24-06 W, 4-0..... Conway, SC St. Bonaventure (12-2) Portland State (0-1) 3-31-96 W, 2-1 (10) ..... 3-3-06 L, 1-3 .....Las Vegas, NV 3-31-96 W, 6-1..... 4-6-97 W, 4-2..... Providence (6-3) 4-6-97 L. 1-2 ..... 3-21-98 L, 1-3 ..... Rock Hill, SC 4-12-98 W, 13-0 (5) ..... 5-6-01 W, 2-0.....Blacksburg 4-12-98 W, 6-1..... 4-24-99 W, 5-0..... 5-6-01 W, 3-0.....Blacksburg 3-24-02 W, 3-0.....Providence, RI 4-24-99 W, 7-5 (8)..... 5-7-00 W, 4-3..... 3-24-02 W, 4-3.....Providence, RI 5-3-03 L, 1-5 .....Blacksburg 5-7-00 W, 10-0 (5) ..... 5-3-03 W, 4-1.....Blacksburg 3-14-03 W, 9-7..... 4-24-04 W, 1-0 (8) ..... Providence, RI 3-21-03 L, 3-4 ..... 4-24-04 L, 4-9 ..... Providence, RI 3-9-04 W, 11-2 (6) ..... 3-19-05 W, 8-0 (5)..... Purdue (0-1) 3-7-02 L, 6-7 ..... Plant City, FL St. Francis (Pa.) (2-0) 3-19-04 W, 9-1..... Radford (24-8) 3-4-05 W, 8-0 (6)..... 3-22-96 L, 1-4 ..... Salem, VA St. John's (6-3) 4-11-96 L, 6-7 (8) .....Blacksburg 3-8-98 W, 9-1 (6)..... 4-11-96 L, 2-11 (5).....Blacksburg 4-29-01 W, 2-1..... 3-15-97 L, 9-13.....Blacksburg 3-15-97 L, 0-3 .....Blacksburg 4-29-01 W, 2-1..... 4-2-98 L, 2-3 (8) .....Radford, VA 4-27-02 W, 5-0..... W, 10-8 .....Radford, VA 4-2-98 4-27-02 W, 7-1.....Blacksburg 4-6-99 W, 6-1.....Blacksburg 4-6-03 L, 0-2 .....Jamaica, NY 4-6-99 W, 8-0 (5).....Blacksburg 4-6-03 L, 1-3 .....Jamaica, NY 2-26-00 W, 10-2 (6) .....Blacksburg 4-16-04 L, 3-14 (6).....Blacksburg 2-26-00 W, 7-0.....Blacksburg 4-16-04 W, 5-1.....Blacksburg 2-21-01 W, 2-0.....Blacksburg 2-21-01 W, 14-4 (5) ..... Blacksburg St. Joseph's (8-6) 3-3-01 W, 4-0..... Virginia Beach, VA 4-20-96 L, 1-6 ..... Philadelphia, PA 4-13-01 W, 9-0 (5).....Blacksburg 4-20-96 L, 1-9 (5) ..... Philadelphia, PA 4-14-01 W, 8-0 (5).....Blacksburg 4-28-97 L, 0-9 (5) .....Blacksburg 3-29-02 W, 8-0 (6).....Blacksburg 4-28-97 L, 4-14 (6).....Blacksburg 3-28-98 W, 2-1..... Philadelphia, PA 3-30-02 W, 15-0 (5) .....Blacksburg 4-24-02 W, 11-2 (5) .....Radford, VA 3-28-98 L, 2-5 ..... Philadelphia, PA 4-24-02 W, 7-1.....Radford, VA 5-2-98 W, 8-0 (6)..... Kingston, RI 3-27-99 W, 2-0.....Richmond, VA 3-25-03 W, 4-2.....Blacksburg 3-25-03 W, 6-5.....Blacksburg 4-12-99 W, 8-0 (5).....Blacksburg 3-3-04 W, 7-2.....Blacksburg 4-12-99 W, 1-0.....Blacksburg 3-3-04 L, 5-6 (6) .....Blacksburg 5-7-99 L, 0-1 ..... Salem, VA 2-23-05 W, 3-2 (9) ..... Radford, VA 5-8-99 2-23-05 W, 13-3 (6) .....Radford, VA 4-24-00 W, 7-0..... Philadelphia, PA 4-24-00 W, 5-3..... Philadelphia, PA 3-31-05 W, 5-4..... Salem, VA 3-31-05 W, 3-1.....Salem, VA W, 3-2 (9).....Blacksburg 3-1-06 St. Louis (1-0) 2-28-98 W, 19-3 (5) ..... Atlanta, GA 3-1-06 L, 0-11 (5).....Blacksburg 2-28-07 W, 1-0.....Radford, VA

land (7-4) L, 2-7Blacksburg L, 4-7Blacksburg W, 4-2Kingston, RI L, 1-5Kingston, RI W, 4-2 (6)Orlando, FL L, 2-5Blacksburg W, 7-6Blacksburg W, 5-0Kingston, RI W, 3-0Blacksburg W, 3-0Blacksburg W, 3-0Blacksburg Morris (2-0)	2007 ACC Regular S
W, 14-7 Burlington, NC W, 8-1 Clearwater, FL (6-4)	Seaso
L, 8-9Blacksburg W, 13-10Placksburg W, 1-0Piscataway, NJ L, 1-3Piscataway, NJ W, 3-1Blacksburg L, 1-5Piscataway, NJ L, 7-10Piscataway, NJ L, 7-10Piscataway, NJ W, 8-0 (6)Blacksburg W, 9-1 (6)Blacksburg W, 2-1 (10)Blacksburg W, 6-1Blacksburg W, 4-2Olean, NY L, 1-2Olean, NY W, 13-0 (5)Blacksburg W, 6-1Blacksburg W, 6-1Blacksburg W, 0-0 (5)Blacksburg W, 10-0 (5)Blacksburg W, 10-0 (5)Blacksburg W, 1-2 (6)Kissimmee, FL W, 8-0 (5)Blacksburg	ı & Tournament Champions
is (Pa.) (2-0) W, 9-1Blacksburg W, 8-0 (6)Marietta, GA s (6-3) W, 9-1 (6)Orlando, FL W, 2-1Uniondale, NY W, 2-1Blacksburg W, 5-0Blacksburg	2005, 200

W, 4-2..... Salem, VA

Continued from previous page	3-29-03 L, 1-4Blacksburg	Villanova (3-9)	3-17-01 W, 11-0 (5) Rock Hill, S
	3-29-03 W, 9-1 (6)Blacksburg	3-4-97 W, 3-2 Ft. Myers, FL	2-23-02 W, 10-0 (5) Rock Hill, S
St. Peter's (2-0)	5-2-04 L, 0-8 (6) Syracuse, NY	3-8-97 L, 2-3 (8) Ft. Myers, FL	2-23-02 W, 6-0Rock Hill, S
4-2-99 W, 7-1Blacksburg	5-2-04 L, 4-6 Syracuse, NY	4-8-01 L, 1-4Villanova, PA	2-26-05 W, 5-1 Mt. Pleasant, S
4-3-99 W, 1-0 (9)Blacksburg	, , , ,	4-8-01 L, 2-3Villanova, PA	5-5-05 L, 1-2Blacksburg
	Temple (3-7)	4-14-02 L, 2-4Blacksburg	5-5-05 W, 2-1Blacksburg
Sacramento State (0-1)	4-21-96 L, 0-1 Philadelphia, PA	4-14-02 L, 2-4Blacksburg	
3-8-03 L, 5-7 Sunnyvale, CA	4-21-96 L, 0-1 Philadelphia, PA	5-10-02 W, 3-0Salem, VA	Yale (1-0)
5-6-05 L, 5-7 Sulliyvate, CA	4-24-97 L, 4-9Blacksburg		3-11-98 W, 8-0 (5)Orlando, F
C		4-26-03 L, 7-10Villanova, PA	5-11-96 W, 6-0 (5)
Samford (1-0)	4-24-97 W, 4-1Blacksburg	4-26-03 L, 1-6Villanova, PA	
3-21-98 W, 12-4 (5)Rock Hill, SC	3-29-98 L, 1-2 (9) Philadelphia, PA	4-4-04 L, 2-8Blacksburg	Youngstown State (2-0)
	3-29-98 L, 3-4 Philadelphia, PA	4-4-04 L, 0-7Blacksburg	2-18-00 W, 3-0Raleigh, N
San Jose State (0-2)	4-10-99 W, 4-0Blacksburg	3-10-07 W, 3-2 (9) Clearwater, FL	3-21-03 W, 9-0 (5)Blacksburg
3-9-01 L, 0-2 Sunnyvale, CA	4-10-99 W, 8-1Blacksburg		
3-8-03 L, 0-2 Sunnyvale, CA	4-23-00 L, 0-2 Philadelphia, PA	Virginia (17-12)	2008 opponents in bole
	4-23-00 L, 0-1 (9) Philadelphia, PA	3-31-98 L, 1-5Blacksburg	
Santa Clara (0-1)		3-31-98 L, 2-6Blacksburg	GAMB
3-7-03 L, 2-9 Sunnyvale, CA	Tennessee (5-6)	4-27-99 W, 1-0Charlottesville, VA	Unid
-	4-30-97 L, 0-17 (5)Bristol, TN	4-27-99 W, 1-0Charlottesville, VA	SUPERLATIVES
Seton Hall (4-4)	4-30-97 L, 2-12 (5)Bristol, TN	4-11-00 W, 5-3Blacksburg	<b>OLDUTUTIADO</b>
4-28-01 L, 0-5 S. Orange, NJ	4-15-98 L, 0-8 (6)Bristol, TN	4-11-00 W, 5-3Blacksburg	
4-28-01 L, 2-3 S. Orange, NJ	4-15-98 L, 0-11Bristol, TN	4-24-01 L, 2-4 (8)	Longest Games (Innings)
5-5-02 W, 3-2 (9)Blacksburg	4-13-98 L, 0-11	4-24-01 L, 2-4 (8)	14 vs. Florida State 5-12-05
	3-5-00 W, 1-0Bristol, TN		12 vs. Louisville 5-19-06
		4-3-02 L, 2-3 Salem, VA	12 vs. North Carolina 4-14-07
4-5-03 L, 0-1S. Orange, NJ	4-18-01 W, 4-2Bristol, TN	4-3-02 W, 2-1 (8)Salem, VA	11 vs. Liberty 2-23-01
4-5-03 W, 6-3S. Orange, NJ	4-17-02 W, 6-0Bristol, TN	4-17-03 W, 6-5Blacksburg	11 vs. Nevada
4-18-04 L, 0-4Blacksburg	4-23-03 W, 1-0Bristol, TN	4-17-03 L, 5-10 (6)Blacksburg	11 vs. Boston College 3-27-04
4-18-04 W, 5-4Blacksburg	4-27-04 L, 0-1 (9)Bristol, TN	4-19-03 W, 7-4Salem, VA	<i>L1-04</i>
	5-20-06 L, 1-9 (5)Knoxville, TN	3-24-04 L, 0-2Charlottesville, VA	Longest Games (Time)
Siena (2-0)		3-24-04 W, 5-2Charlottesville, VA	, <u> </u>
4-3-99 W, 4-0Blacksburg	Tennessee-Chattanooga (2-4)	4-27-04 W, 6-3 (8)Salem, VA	4:04 vs. Florida State 5-12-05
4-3-99 W, 5-0Blacksburg	3-9-00 W, 5-0Tampa, FL	4-30-05 L, 1-4Charlottesville, VA	3:16 vs. North Carolina 4-14-07
	2-24-01 L, 0-2Chattanooga, TN	4-30-05 L, 1-9 (5)Charlottesville, VA	2:52 vs. Iowa State 2-27-05
South Carolina (6-5)	3-9-02 L, 0-5 Plant City, FL	5-1-05 W, 6-5Charlottesville, VA	
5-6-00 L, 0-3Blacksburg	2-23-03 L, 4-6Chattanooga, TN	5-13-05 L, 1-2College Park, MD	Most Runs Scored
5-6-00 L, 1-3Blacksburg	2-19-05 W, 3-2Chattanooga, TN	5-14-05 W, 2-1College Park, MD	19 vs. St. Louis 2-28-98
2-28-01 W, 4-1 (9)Columbia, SC	3-9-06 L, 0-1 Clearwater, FL	3-18-06 W, 4-1Blacksburg	17 vs. Brown 4-2-99
			15 vs. Dayton 4-4-97
2-28-01 L, 1-2Columbia, SC	Torrestore State (1.0)	3-18-06 L, 3-4Blacksburg	15 vs. North Carolina A&T 4-25-98
3-2-03 L, 4-8 Plant City, FL	Tennessee State (1-0)	3-19-06 W, 10-2 (5)Blacksburg	15 vs. Elon 2-15-02
2-16-05 W, 6-5Columbia, SC	3-16-01 W, 10-1 (5) Rock Hill, SC	5-11-06 L, 0-3 Chapel Hill, NC	15 vs. George Mason 3-7-04
2-16-05 W, 3-0Columbia, SC		4-6-07 W, 4-0Charlottesville, VA	15 vs. Radford
3-28-06 W, 1-0Blacksburg	Tennessee Tech (4-1)	4-7-07 W, 2-1Charlottesville, VA	15 V3. Radiola
3-28-06 W, 2-1 (5)Blacksburg	2-28-98 W, 4-2Atlanta, GA	4-7-07 W, 10-0 (6) Charlottesville, VA	Most Runs Allowed
3-14-07 L, 1-2Columbia, SC	3-19-99 L, 3-4 Rock Hill, SC	5-10-05 W, 4-1 Tallahassee, FL	21 Georgia Tech
3-14-07 W, 5-1Columbia, SC	2-10-07 W, 6-2Atlanta, GA		
	2-11-07 W, 9-2Atlanta, GA	Wagner (1-0)	18 North Carolina
South Florida (1-0)	2-16-07 W, 2-0 Auburn, AL	3-22-96 W, 7-6 Salem, VA	17 Tennessee 4-30-97
3-8-02 W, 5-2 Plant City, FL	,,		16 Massachusetts 4-6-96
	Toledo (1-0)	Washington (0-1)	
Southeastern Louisiana (0-1)	3-7-04 W, 4-0 Kissimmee, FL	2-21-99 L, 0-5Gainesville, FL	Most Hits
2-17-01 L, 2-3 Monroe, LA	5-7-04 W, 4-0 Kissininee, TE		23 vs. Radford 3-30-02
2-17-01 L, 2-3 Monile, LA	Trov (2, 0)	Wastern Kartuslus (1.0)	22 vs. North Carolina A&T 4-25-98
Couthour Mine (0, 2)	Troy (2-0)	Western Kentucky (1-0)	19 vs. St. Louis 2-28-98
Southern Miss (0-2)	3-18-00 W, 2-1 Tallahassee, FL	2-19-05 W, 3-2 (9)Chattanooga, TN	18 vs. Brown
3-20-99 L, 0-6 Rock Hill, SC	3-4-05 W, 4-3 Marietta, GA		18 vs. James Madison 3-12-03
2-17-01 L, 0-2 Monroe, LA		Western Michigan (1-1)	
	Tulsa (1-0)	3-1-03 L, 1-5 Plant City, FL	Most Hits Allowed
Southern Utah (1-0)	2-16-07 W, 2-1 Auburn, AL	3-11-07 W, 1-0 Clearwater, FL	18 Tennessee 4-30-97
3-4-06 W, 10-2 (6)Las Vegas, NV			18 UMass-Lowell 3-16-96
	UNLV (1-0)	Winthrop (6-4)	
Southwest Missouri (0-1)	3-5-06 W, 2-1Las Vegas, NV	3-12-96 L, 3-5 Rock Hill, SC	
3-28-97 L, 1-3Atlanta, GA	2,1	3-12-96 L, 3-6 Rock Hill, SC	17 North Carolina State 4-16-05
	USL (0-1)	3-16-97 L, 3-8Blacksburg	17 Radford 4-2-98
		3-16-97 W, 10-6Blacksburg	17 Georgia Tech 3-18-07
Southwest State (1-0)			
Southwest State (1-0) 3-10-98 W 7-3 (5) Orlando El	5 25 57 2, 2 11 (5)		
Southwest State (1-0) 3-10-98 W, 7-3 (5)Orlando, FL			
3-10-98 W, 7-3 (5)Orlando, FL			ተሰገ ወ <u>ለ ፲ፖ ሮ</u>
3-10-98 W, 7-3 (5)Orlando, FL Stetson (5-0)		G & LOSING S	TRBAKS
3-10-98 W, 7-3 (5)Orlando, FL Stetson (5-0) 2-12-05 W, 5-1DeLand, FL		G & LOSING S	TREAKS
3-10-98 W, 7-3 (5)Orlando, FL Stetson (5-0) 2-12-05 W, 5-1DeLand, FL 2-23-05 W, 2-1DeLand, FL	WINNIN		
3-10-98 W, 7-3 (5)Orlando, FL Stetson (5-0) 2-12-05 W, 5-1DeLand, FL 2-23-05 W, 2-1DeLand, FL 3-11-05 W, 7-4DeLand, FL	WINNIN Longest Winning Streaks:	Longest Losing	Streaks:
3-10-98 W, 7-3 (5)Orlando, FL Stetson (5-0) 2-12-05 W, 5-1DeLand, FL 2-23-05 W, 2-1DeLand, FL 3-11-05 W, 7-4DeLand, FL 3-12-05 W, 6-5DeLand, FL	<b>WINNIN</b> Longest Winning Streaks: 1. Feb. 26-April 26, 1999	Longest Losing	<b>Streaks:</b> April 17, 199613
3-10-98 W, 7-3 (5)Orlando, FL Stetson (5-0) 2-12-05 W, 5-1DeLand, FL 2-23-05 W, 2-1DeLand, FL 3-11-05 W, 7-4DeLand, FL	WINNIN Longest Winning Streaks:		<b>Streaks:</b> .pril 17, 199613 March 9, 200310
3-10-98 W, 7-3 (5)Orlando, FL Stetson (5-0) 2-12-05 W, 5-1DeLand, FL 2-23-05 W, 2-1DeLand, FL 3-11-05 W, 7-4DeLand, FL 3-12-05 W, 6-5DeLand, FL	<b>WINNIN</b> Longest Winning Streaks: <ol> <li>Feb. 26-April 26, 1999</li> <li>Feb. 13-March 6, 2005</li> </ol>	Longest Losing 	<b>Streaks:</b> April 17, 199613
3-10-98 W, 7-3 (5)Orlando, FL Stetson (5-0) 2-12-05 W, 5-1DeLand, FL 2-23-05 W, 2-1DeLand, FL 3-11-05 W, 7-4DeLand, FL 3-12-05 W, 6-5DeLand, FL	WINNIN           Longest Winning Streaks:           1. Feb. 26-April 26, 1999           2. Feb. 13-March 6, 2005           3. March 10-March 20, 2002	Longest Losing 1. April 4-A 2. Feb. 23- 1. Seb. 22- 3. Feb. 22-	<b>Streaks:</b> 
3-10-98 W, 7-3 (5)Orlando, FL Stetson (5-0) 2-12-05 W, 5-1DeLand, FL 2-23-05 W, 2-1DeLand, FL 3-11-05 W, 7-4DeLand, FL 3-12-05 W, 6-5DeLand, FL 3-4-07 W, 3-0Altamonte Springs, FL	WINNIN           Longest Winning Streaks:           1.           Feb. 26-April 26, 1999           2.           Feb. 13-March 6, 2005           3.           March 10-March 20, 2002           4.           April 24-May 10, 2002	Longest Losing 1. April 4-A 1. April 4-A 2. Feb. 23- 13 3. Feb. 22- 12 4. April 12-	<b>Streaks:</b> April 17, 1996
3-10-98 W, 7-3 (5)Orlando, FL Stetson (5-0) 2-12-05 W, 5-1DeLand, FL 2-23-05 W, 2-1DeLand, FL 3-11-05 W, 7-4DeLand, FL 3-12-05 W, 6-5DeLand, FL 3-4-07 W, 3-0Altamonte Springs, FL Stony Brook (1-0)	WINNIN           Longest Winning Streaks:           1.         Feb. 26-April 26, 1999           2.         Feb. 13-March 6, 2005           3.         March 10-March 20, 2002           4.         April 24-May 10, 2002           5.         April 4-April April 28, 2007	Longest Losing 1. April 4-A 18 2. Feb. 23- 13 3. Feb. 22- 12 4. April 12- 10 March 28	<b>Streaks:</b> April 17, 1996
3-10-98 W, 7-3 (5)Orlando, FL Stetson (5-0) 2-12-05 W, 5-1DeLand, FL 2-23-05 W, 2-1DeLand, FL 3-11-05 W, 7-4DeLand, FL 3-12-05 W, 6-5DeLand, FL 3-4-07 W, 3-0Altamonte Springs, FL Stony Brook (1-0) 3-15-02 W, 4-0Blacksburg	WINNIN           Longest Winning Streaks:           1.         Feb. 26-April 26, 1999           2.         Feb. 13-March 6, 2005           3.         March 10-March 20, 2002           4.         April 24-May 10, 2002           5.         April 4-April April 28, 2007           Feb. 12-March 1, 2006	Longest Losing           26         1. April 4-A           18         2. Feb. 23-           13         3. Feb. 22-           12         4. April 12-           10         March 28           10         6. March 13	Streaks: April 17, 1996
3-10-98 W, 7-3 (5)Orlando, FL Stetson (5-0) 2-12-05 W, 5-1DeLand, FL 2-23-05 W, 2-1DeLand, FL 3-11-05 W, 7-4DeLand, FL 3-12-05 W, 6-5DeLand, FL 3-4-07 W, 3-0Altamonte Springs, FL Stony Brook (1-0) 3-15-02 W, 4-0Blacksburg Syracuse (2-6)	WINNIN           Longest Winning Streaks:           1.         Feb. 26-April 26, 1999           2.         Feb. 13-March 6, 2005           3.         March 10-March 20, 2002           4.         April 24-May 10, 2002           5.         April 4-April April 28, 2007	Longest Losing           26         1. April 4-A           18         2. Feb. 23-           13         3. Feb. 22-           12         4. April 12-           10         March 28           10         6. March 13	<b>Streaks:</b> April 17, 1996
3-10-98 W, 7-3 (5)Orlando, FL Stetson (5-0) 2-12-05 W, 5-1DeLand, FL 2-23-05 W, 2-1DeLand, FL 3-11-05 W, 7-4DeLand, FL 3-12-05 W, 6-5DeLand, FL 3-4-07 W, 3-0Altamonte Springs, FL Stony Brook (1-0) 3-15-02 W, 4-0Blacksburg Syracuse (2-6) 4-2-01 W, 5-4Blacksburg	WINNIN           Longest Winning Streaks:           1.         Feb. 26-April 26, 1999           2.         Feb. 13-March 6, 2005           3.         March 10-March 20, 2002           4.         April 24-May 10, 2002           5.         April 4-April April 28, 2007           Feb. 12-March 1, 2006         7.	Longest Losing           26         1. April 4-A           18         2. Feb. 23-           13         3. Feb. 22-           12         4. April 12-           10         March 28           10         6. March 13           9         April 15-	Streaks:         April 17, 1996
3-10-98 W, 7-3 (5)Orlando, FL Stetson (5-0) 2-12-05 W, 5-1DeLand, FL 2-23-05 W, 2-1DeLand, FL 3-11-05 W, 7-4DeLand, FL 3-12-05 W, 6-5DeLand, FL 3-4-07 W, 3-0Altamonte Springs, FL Stony Brook (1-0) 3-15-02 W, 4-0Blacksburg Syracuse (2-6) 4-2-01 W, 5-4Blacksburg 4-2-01 L, 0-2Blacksburg	WINNIR           Longest Winning Streaks:           1.           Feb. 26-April 26, 1999           2.           Feb. 13-March 6, 2005           3.           March 10-March 20, 2002           4.           April 24-May 10, 2002           5.           April 4-April April 28, 2007           Feb. 12-March 1, 2006           7.           March 20-March 31, 1999           8.           March 24-April 2, 1996	Longest Losing           26         1. April 4-A           18         2. Feb. 23-           13         3. Feb. 22-           12         4. April 12-           10         March 28           10         6. March 15-           9         April 15-           8         May 9-M	Streaks:         April 17, 1996
3-10-98 W, 7-3 (5)Orlando, FL Stetson (5-0) 2-12-05 W, 5-1DeLand, FL 2-23-05 W, 2-1DeLand, FL 3-11-05 W, 7-4DeLand, FL 3-12-05 W, 6-5DeLand, FL 3-4-07 W, 3-0Altamonte Springs, FL Stony Brook (1-0) 3-15-02 W, 4-0Blacksburg Syracuse (2-6) 4-2-01 W, 5-4Blacksburg	WINNIN           Longest Winning Streaks:           1.         Feb. 26-April 26, 1999           2.         Feb. 13-March 6, 2005           3.         March 10-March 20, 2002           4.         April 24-May 10, 2002           5.         April 4-April April 28, 2007           Feb. 12-March 1, 2006         7.	Longest Losing           26         1. April 4-A           18         2. Feb. 23-           13         3. Feb. 22-           12         4. April 12-           10         March 28           10         6. March 15-           9         April 15-           8         May 9-M	Streaks:         April 17, 1996



ŀ	ł	

Armes,	Crystal	1998,	1999,	2000,	2001
Avent,	Kim				1996

	В		
Beach, Crystal	2003,	2004,	2005, 2006
Bird, Bethany			1999, 2000
Black, Julie			
Blacka, Aaron			
Blair, Bronwyn	1998,	1999,	2000, 2001
Brinkman, Courtney			2002
Brown, Kelly	2003,	2004,	2005, 2006

	L		
Campbell, Allyson	2004,	2005,	2006
Chaffee, Ciara		2004,	2005
Colbert, Cara			.1997
Crowder, Shannon			.1996
Crowell, Clarisa	1999, 2000,	2001,	2002


#### D

Davis, Whitney				2007
Diamond, Tina				.1996
Dobbe, Ashlee	1999,	2000,	2001,	2002
Drombetta, Beth			1996,	1997

#### Ε Ellenberger, April ...... 2000, 2001, 2002, 2003 2002. 2003, 2004, 2005

Evans, Megan 2002, 2003, 2004, 2005
Evans, Jennifer1996
Everhart, Jessica 2006, 2007
F
Farmer, Carmen 2000, 2001, 2002, 2003
Flowers, Laura 1997, 1998, 1999, 2000
G
Garland, Terri 1996, 1997
Garofalo, Shanel 2001, 2002, 2003, 2004
Gilliam, Catherine2001
Green, Maura2001
н

5,5	1996, 1997, 1998 2003
	2005, 2006, 2007
Huber, Christy	
Hudson, Sarah	1996, 1997, 1998, 1999
Hurt, Tiffany	1999, 2000, 2001, 2002





Hokie letterwinners, from left, Michelle Meadows, Mindi Wylie, Clarisa Crowell, Katie Maynard, Allyson Campbell and Angela Tincher were selected to play in an all-star game in 2004 against the U.S. Olympic Team in Salem, Va. They were coached by Scot Thomas.

the U.S. Olympic leam in Salem, va. They were coa
J
Jenkins, Angie1996
Johnson, Michelle 1997, 1998
Jones, Kathleen 2002, 2003, 2005
1/
K
Kallio, Jennie
Koelemay, Lauren 1997, 1998, 1999 Krumhardt, Kara 1997, 1998, 1999, 2000
Kiulillalut, Kala 1997, 1998, 1999, 2000
L
Lawrence, Erin2002
Love, Jaime
Lowry, Heather 2007
Lowzinski, Mary 1998, 1999, 2000, 2001
м
Mariconda, Charisse 2006, 2007
Maynard, Katie
Maynard, Katle 2003, 2004, 2005, 2006 McKenzie, Heather
McKibben, Jennifer
Meadows, Michelle 1997, 1998, 1999, 2000
Medina, Dawn
Mills, Katie
Morrison, Karie
Murphy, Caitlin 2003, 2004, 2005, 2006
Hurphy, caltin 2005, 2004, 2005, 2000
N
Narodowski, Alisia2005, 2006
0
Ota, Erin 2006, 2007
P
Pacheco, Rachel2003, 2004
Prosise, Sarah 2002, 2003, 2004, 2005
R
Rhodes, Callie 2003, 2004, 2006, 2007
Rhodes, Jenna 2005, 2004, 2006, 2007
Rokey, Kelsy
Rowley, Sara
Nowicy, Jana

S
Sanderson, Melissa1996
Savre, Stephanie 2005, 2006, 2007
Smith, Natalie2002
Strang, Kristi1996, 1997
Stolle, Caroline 2005, 2006, 2007
Stone, Megan2003
т
Terry, Heather2000
Tincher, Angela 2005, 2006, 2007
Todd, Heather 2000, 2001, 2002, 2003
Trunnell, Christine 1996, 1997, 1998
v
•
Verbage, Ali 1998, 1999, 2000, 2001 Voorhees, Amy 2001, 2002
voomees, Amy
W
Walker, Beth 2006, 2007
Walsh, Theresa 2003, 2004, 2005
Weaver, Erin1998
Weist, Allison 1997, 1998
Whitaker, Michelle 1998, 1999, 2000, 2001
Wolf, Sarah1996, 1997
Wylie, Mindi 2001, 2002, 2003, 2004
Z
_

Zitt, Anna ..... 2007

Letterwinners returning for 2008 in BOLD





			52 -
Louisvill	e Slugger/NFCA All-A	merica	At
2006	Angela Tincher	P (2nd)	20
2007	Angela Tincher	P (1st)	
	-	· · ·	20
ESPN the	<i>Magazine</i> Academic <i>I</i>	All-American	
1998	Michelle Johnson	P (3rd)	
	Michelle Meadows	2B (2nd)	
1999	Michelle Meadows	2B (1st)	20
2000	Michelle Meadows	2B (1st)	
2002	Ashlee Dobbe	P (1st)	
2006	Angela Tincher	P (2nd)	
2007	Angela Tincher	P (1st)	At
			20
	<i>Magazine</i> Academic I		
1998	Michelle Johnson	Р	
	Michelle Meadows	2B	20
1999	Kara Krumhardt	3B	
	Michelle Meadows	2B	
2000	Ashlee Dobbe	Р	
	Michelle Meadows	2B	BI
2002	Ashlee Dobbe	P	20
	Carmen Farmer	SS	20
	Amy Voorhees	C	
2005	Kathleen Jones	3B	20
2006	Angela Tincher	Р	20
2007	Angela Tincher	Р	
	Nouthcost Douton		
2000	-Northeast Region	OF (1et)	DT
2000	Bronwyn Blair Michelle Meadows	0F (1st)	BI 20
	Ashlee Dobbe	2B (1st)	20
2001	Shanel Garofalo	P (2nd) 2B (2nd)	20
2001	Amy Voorhees	C (2nd)	20
2002	Clarisa Crowell	3B (1st)	Vii
2002	Ashlee Dobbe	P (2nd)	19
	Megan Evans	DP (2nd)	20
	Amy Voorhees	C (1st)	20
2003	Megan Evans	C (1st) C (1st)	Vii
2005	Shanel Garofalo	3B (1st)	20
	Rachel Pacheco	DP (1st)	20
2004	Megan Evans	C (1st)	20
2004	Kelly Brown	0F (2nd)	Vii
2005	Kelly Brown	0F (2nd)	20
	Megan Evans	C (2nd)	
	Angela Tincher	P (2nd)	Vii
2006	Kelly Brown	0F (2nd)	19
	Jessica Everhart	0F (2nd)	20
	Charisse Mariconda	3B (2nd)	20
	Erin Ota	2B (1st)	20
	Angela Tincher	P (1st)	
2007	Callie Rhodes	DP (2nd)	Vii
	Caroline Stolle	0F (1st)	19
	Angela Tincher	P (1st)	19
	-	. ,	
NFCA All	-Southeast Region		19
1998	Ali Verbage	0F (1st)	
1999	Ashlee Dobbe	P (2nd)	
Atlantic Coast Conference Player of the Year			19
2006	Angela Tincher		
	Coast Conference Pitc	her of the Year	
2006	Angela Tincher		20
2007	Angela Tincher		
	• · • • ·		
Atlantic	Coast Conference Coa	ch of the Year	

Atlantic Coast Conference Coach of the Y2007Scot Thomas

Atlantio	: Coast All-Conference	
2005	Kelly Brown	0F (2nd)
	Megan Evans	C (2nd)
2006	Jessica Everhart	0F (2nd)
2000	Charisse Mariconda	3B (2nd)
	Angela Tincher	P (1st)
	Beth Walker	1B (2nd)
2007	Callie Rhodes	DP (2nd)
	Caroline Stolle	0F (2nd)
	Angela Tincher	P (1st)
	Angela Inteller	1 (130)
Atlantio	c Coast Conference All-To	urnament
2005	Kelly Brown	OF
	Megan Evans	С
	Angela Tincher	P
2007	Jessica Everhart	OF
2007		
	Kelsy Rokey	3B
	Angela Tincher	P (MVP)
	ST All-Conference	<b>6</b> (* * *
2001	Amy Voorhees	C (1st)
2002	Clarisa Crowell	IF (2nd)
	Amy Voorhees	C (2nd)
2003	Rachel Pacheco	DP (2nd)
2004	Megan Evans	C (2nd)
'	Caitlin Murphy	DP (2nd)
	Sarah Prosise	0F (2nd) 0F (3rd)
	Jarah i i i usise	01 (510)
BIG EAS	ST All-Rookie	
2001	Shanel Garofalo	2B
	Catherine Gilliam	2B P
2002		
2003	Kelly Brown	OF
Virainia	SID State Player of the	Voar
1999	S.I.D. State Player of the Kara Krumhardt	e Tedi
2000	Michelle Meadows	
Virainia	S.I.D. State Pitcher of th	ne Year
2006	Angela Tincher	
2000	•	
2007	Anyela Inichel	
Virainia	S.I.D. State Rookie of th	e Year
2006	Jessica Everhart	
Viroinia	S.I.D. State Coach of the	Year
1999	Scot Thomas	
2000	Scot Thomas	
2000	Scot Thomas	
	Scot Thomas	
2005	SCOL THOMAS	
Viraini-	STD All State	
-	S.I.D. All-State	0.0
1996	Christine Trunnell	2B
1997	Laura Flowers	1B
	Kara Krumhardt	3B
1998	Bronwyn Blair	OF
	Kara Krumhardt	3B
	Michelle Meadows	2B
4000	Ali Verbage	OF
1999	Clarisa Crowell	Р
	Ashlee Dobbe	Р
	Kara Krumhardt	3B
	Michelle Meadows	2B
2000	Bronwyn Blair	OF
	Clarisa Crowell	P and OF
	Ashlee Dobbe	Р
	Michelle Meadows	2B

<u> </u>		)
2001	Bronwyn Blair	0F
	Ashlee Dobbe	Р
	Shanel Garofalo	2B
	Amy Voorhees	C
2002	Clarisa Crowell	3B
	Ashlee Dobbe	Р
	Shanel Garofalo	2B
2002	Amy Voorhees Kelly Brown	C OF
2003	Megan Evans	UF C
	Rachel Pacheco	DP
2004	Caitlin Murphy	DP
2005	Kelly Brown	OF
	Megan Evans	C
	Angela Tincher	Р
2006	Kelly Brown	0F (1st)
	Jessica Everhart	0F (1st)
	Charisse Mariconda	3B (2nd)
	Erin Ota Callie Rhodes	2B (2nd) DP (1st)
	Angela Tincher	P(1st)
	Beth Walker	1B (2nd)
2007	Jessica Everhart	0F (2nd)
	Callie Rhodes	DP (1st)
	Caroline Stolle	0F (1st)
	Angela Tincher	P (1st)
A 11		N
2000	10 Conference Player of the Michelle Meadows	rear
2000	Fileficite Fieldows	
Atlantic	10 Conference Rookie of the	e Year
1999	Ashlee Dobbe	
	10 All-Conference	
1996	Melissa Sanderson Michelle Meadows	SS SS
1997	Jennifer McKibben	55 C
1998	Jennifer McKibben	C
	Ali Verbage	OF
1999	Bronwyn Blair	OF
	Clarisa Crowell	U
	Ashlee Dobbe	Р
	Kara Krumhardt	3B
2000	Bronwyn Blair	OF
	Clarisa Crowell Ashlee Dobbe	OF
	Michelle Meadows	Р 2В
	Fileficite Fieldows	20
Atlantic	10 All-Tournament	
1998	Bronwyn Blair	OF
	Kara Krumhardt	3B
	Michelle Meadows	2B
4000	Ali Verbage	OF
1999	Bronwyn Blair Clarisa Crowell	OF
	Tiffany Hurt	P OF
2000	Kara Krumhardt	3B
	Michelle Meadows	2B
	-Star Team	
1997	Michelle Meadows	SS (1st)
		SS (1st) C (HM)
1997 2001	Michelle Meadows Amy Voorhees	C (HM)
1997 2001 USA Soft	Michelle Meadows Amy Voorhees :ball World University Games	С (НМ)
1997 2001	Michelle Meadows Amy Voorhees	C (HM) <b>Team</b>

# ALL-TIME AWARD WINNERS

## ALL-AMERICA HONOREES



2007 Louisville Slugger/NFCA First-Team All-American 2006 Louisville Slugger/NFCA Second-Team All-American Position: Pitcher

Angela Tincher put together one of the most prolific seasons in Virginia Tech softball history in 2006, when she became Tech's first All-American in the sport, earning second-team All-America by Louisville Slugger/NFCA. She topped that feat last year, earning first-team honors after leading the nation in ERA.

As a sophomore, she went 26-9 with an ERA of 1.01 and three saves. She recorded 504 strikeouts and finished second in the nation in strikeouts per seven innings with 13.8.

Among the numerous honors she received were: NFCA first-team All-Northeast Region, ACC Pitcher and Player of the Year, first-team All-ACC, first-team all-state and pitcher of the year in the state, as voted on by the state's Sports Information Directors. She was also named to the *ESPN the Magazine* Academic All-America second-team squad.

As a junior, her numbers were even better. She had the lowest ERA in the country at 0.56 and had a school- and ACC-record 617 strikeouts. The 617 Ks were second in the nation, as was her 13.9 strikeout per seven innings ratio.

She again earned NFCA first-team All-Northeast Region, ACC Pitcher of the Year, ACC Tournament MVP, first-team All-ACC, first-team all-state and pitcher of the year in the state and was named to the *ESPN the Magazine* Academic All-America first-team squad.

## **ALL-REGION HONOREES**



Bronwyn Blair OF • 2000 • Northeast (1st)

Jessica Everhart

OF • 2006 • Northeast (2nd)

**Rachel Pacheco** 

DP • 2003 • Northeast (1st)



Kelly Brown OF • 2004 • Northeast (2nd) OF • 2005 • Northeast (2nd) OF • 2006 • Northeast (2nd)



Shanel Garofalo 2B • 2001 • Northeast (2nd) 3B • 2003 • Northeast (1st)



Callie Rhodes DP • 2007 • Northeast (2nd)



Clarisa Crowell 3B • 2002 • Northeast (1st)



Charisse Mariconda 3B • 2006 • Northeast (2nd)



Angela Tincher

P • 2006 • Northeast (1st) P • 2007 • Northeast (1st)

2005 • Northeast (2nd)

Caroline Stolle OF • 2007 • Northeast (1st)



Ashlee Dobbe P • 1999 • Southeast (2nd) P • 2000 • Northeast (2nd)



Michelle Meadows 2B • 2000 • Northeast (1st)



Ali Verbage OF • 1998 • Southeast (1st)

# 2005, 2006 & 2007 NCAA Regional Participan

Megan Evans

DP • 2002 • Northeast (2nd)

C • 2003 • Northeast (1st)

C • 2004 • Northeast (1st) C • 2005 • Northeast (2nd)

Erin Ota

2B • 2006 • Northeast (1st)

Amy Voorhees C • 2001 • Northeast (2nd) C • 2002 • Northeast (1st)



# <u>ECH SOFTBALL FACILITI</u>

The Virginia Tech softball team has the luxury of playing and practicing in some of the finest facilities on the east coast. Using the Tech Softball Park, Rector Field House and the Jim "Bulldog" Haren weight room, the Hokies train with the best in preparing to win championships.

The Tech Softball Park is a great complex that just keeps getting better. This past summer and fall, the park was given an overhaul that fans will instantly notice and appreciate.

In May, six poles featuring permanent lights were installed, but that was just the beginning. Starting last winter, an additional 746 permanent seats were installed, bringing the capacity up from 336 to 1,082. The bleachers match the ones that were already in place and now extend down to the end of both dugouts.

The roofs of the dugouts were removed and lowered approximately two feet so the bleachers could be built over top of them. The cost of the project was approximately \$900,000.

Hanbury Evans Wright Vlattas & Co. from Wytheville handled the project with Tech graduate Keith Storms serving as the project manager for the architecture firm.

The additional seats will allow Tech to be eligible to host NCAA Regional events, something it hasn't been able to in the past. Between the stadium expansion and the \$200,000 light project, nearly \$1.2 million in renovations have been done on Tech Softball Park since the end of last season.

Other improvements to the stadium over the years include: a new backstop and padding was installed in 2001 to give fans more protection when enjoying a game; in 2005, the old field was torn up and replaced, complete with a modern drainage system and grass apron around the entire



With permanent seat-back bleachers, handicap accessibility and a modern press box, Tech Softball Park (above) has become one of the best facilities around and always draws great crowds to Hokie softball games (below). Last year, Tech averaged 546 fans per contest, 21st-best in the nation.

field; in 2004, thanks to a generous donation, a new batting cage was installed and was moved down by Tech's bullpen this past offseason, giving the Hokies another great tool in helping them achieve their goals. A matching batting cage and new bullpens for both teams were installed last year; a scoreboard was installed during the 1998 season, making it easier for coaches, players and fans to keep up with the game.

In 1999, the first set of permanent benchback seats were added. With the new bleachers added this past offseason, the complex can easily hold up to 1,100 fans and a record 1,977 fans crammed in and around the park for a

doubleheader against North Carolina State in 2005.

In 2005, Tech ranked 15th nationally in average attendance and was 17th in 2006, averaging 551 fans per home contest. Last year, the Hokies averaged 546 fans per home event, 21st-best in the country.

The field, which was completed in the fall of 1997, has dimensions of 200 feet down the lines and 220 feet to center field.

Since the Hokies started playing at Tech Softball Park, they have compiled a record

SOFTBALL SUPPORT STAFF

of 135-47 (.741), including a 17-0 campaign in 1999, a 20-3 record in 2000, 18-4 in 2001, 16-3 in 2002, 15-6 in 2004 and 12-4 last year.

At the top of the bleachers are three prefabricated, 8-by-18 foot press boxes. Complete with power and phone lines, they accommodate all the needs of the media. The press boxes also have air conditioning and heat, as well as Ethernet cable and wireless connections, which allow for live stats and broadcasts of every home game on Tech's official Web site, hokiesports.com.

On top of the main press box is a camera platform, allowing for video by either team, as well as media covering the event. Two additional press boxes were added at the top of the bleachers during the last phase of renovation, tripling the current capacity.

The main box houses the game operation workers and both SIDs while the other two press boxes are used for working press, radio and television announcers.

When weather doesn't allow for outdoor practice, the team moves into Rector Field House. Located adjacent to the playing field, the field house has an artificial surface, batting cages and ample room for drills. It is also equipped with a training room.

Permanent restroom facilities are also now available for use. On-site dressing rooms, permanent concession stands, a new scoreboard and a plaza are all possible future projects.

















Marianne Baffi Secretary

Jason Bowers Facilities

Matt Moeller Game Operations Marketing

Kevin Price Manager

Tommy Rapier Equipment

Damian Salas Audio Technician

Casey Underwood Facilities

2005, 2006 & 2007 NCAA Regional Participan

# UNISTERATI



Jim Weaver Director of Athletics

John Ballein

Associate Director of

Athletics for

Football Operations



Sharon McCloskey Senior Associate Director of Athletics



Tim East Associate Director of Athletics for **External Affairs** 



Tom Gabbard Associate Director of Athletics for Internal Affairs



Dave Smith Assistant Director of Athletics for



Jon Jaudon Associate Director of Athletics for Administration



Sandy Smith Assistant Director of Athletics for **Ticketing Operations** 



Randy Butt Associate Director of Athletics for Financial Affairs



Jeremy Wells Assistant Director of Athletics for Marketing & Promotions

The Virginia Tech Sports Medicine Department is an ever-changing and developing unit that strives to provide the most current and comprehensive care to all studentathletes. The department is constantly evolving to incorporate new ideas and state-of-the-art resources for the betterment of student-athletes.

Under the leadership of Mike Goforth, assistant director of athletics for athletic training, the department is constantly evolving to incorporate new ideas and state-ofthe-art resources for the betterment of student-athletes.

Their team of certified athletic trainers, orthopaedic surgeons, Board Certified primary care physicians, chiropractors, physical therapists, sport psychologists, nutritionists, massage therapists and orthotists are available on site to manage the health care needs of Tech athletes. Specialists may also be called in as needed for further evaluation of the athletes, such as Motion DNA, which evaluates athletes biomechanical deficiencies using state-of-the-art sensors and computer software.

The staff continually looks for ways to enhance the services provided for their athletes as evidence by their participation in local and national projects



Tim Parker Assistant Director of Athletics for Compliance



Mike Gentry Assistant Director of Athletics for Athletic Performance



of rehabilitation equipment and treatment modalities.

In addition, a training room in Rector Field House serves teams when they practice indoors and the Gordon Family Mobile Sports Medicine Unit is a new portable training room that can be transported to various venues.

A vital part of student-athlete medical services is access to the Montgomery Regional Hospitalis SWVA Center for Orthopaedics and Schiffert Student Health Center. Both facilities are staffed with qualified physicians and staff, and have a wide variety of technologies designed to increase the level of care available to our athletes.

If physical therapy is needed, student-athletes can be seen by therapist Mark Piechoski in the Ferrell Training Room. Piechoski, who is a certified athletic trainer, physical therapist and strength and conditioning specialist, plays a large role in the overall program developed to return the injured athlete back to 100 percent. Virginia Tech also has the services of team chiropractors, Dr. Dale Reynolds and Dr. Greg Tilley who provide Tech athletes with specialized treatment for spine-related conditions.

Team orthopaedic surgeons Dr. Marc Siegel, Dr. Jim LeBolt and Dr. Demian Yakel bring a wealth

of experience and skills to assist when athletes need orthopaedic consultation for certain types of sports-related injuries that occur from time to time.

Tech also maintains a special relationship with Montgomery Regional Hospital. Montgomery Regional Hospital is the choice for state-of-the-art equipment to perform surgeries, diagnostic imaging and processing of laboratory requests.

Tech's softball trainer is Katie Baer, who is in her second year as a full-time employee at Virginia Tech.





pertaining to related topics such as concussion management, prevention of antibiotic resistant types of staph infection,

high ankle sprains and collegiate health care management strategies.

As part of the evolution, Tech recently completed its sixth full year in the 4,300-square-foot Eddie Ferrell Memorial Training Room. This area consolidated the training rooms that existed in the Merryman Center and Cassell Coliseum.

With its completion, Virginia Tech now has more than 10,000 square feet dedicated to sports medicine, placing Tech in the top five percent nationally. The \$10 million Merryman Center includes 2,400 square feet of medical space and a physicianís suite.

The suite is equipped with a state-of-the-art X-ray system, fluoroscopy unit and minor procedure room, while the training room has offices for the staff, dozens of training tables, two cold tubs, whirlpools, an underwater treadmill, a Biodex System 3 and various other pieces



The success of Virginia Tech's softball program rests largely on the academic progress of each student-athlete. The academic performance of Tech student-athletes has improved each year due in part to the Student Athlete Academic Support Services (SAASS).

The Virginia Tech graduation rate for student-athletes has risen significantly in recent years and was a school-best 76 percent for 2007. This marks the fourth time in the last six years that Virginia Tech's student-athlete graduation rate has been 70 percent or better. In addition to posting impressive graduation figures, current Virginia Tech student-athletes continue to excel in the classroom. For the 2006 calendar year, 449 3.0 GPA's were earned by student-athletes, student trainers, student managers, cheerleaders and HighTechs.

Student-athletes devote many hours to practice, conditioning and training that are not required of all students. Due to their time commitment and their high visibility, it is an obligation and in the best interest of the university to supply these students with services which

## SAASS AT A GLANCE

Stakeholders of the office's mission include student-athletes and their families, the university community, coaches and athletics administrators. SAASS seeks to develop relationships with its stakeholders that are founded on trust and respect, and provides the following services to accommodate their needs:

- University and NCAA information
- Orientation
- Academic assessment
- The development of an effective student life program
- Appropriate referrals
- Monitored study environments
- Tutorial programs
- State of the art technological learning assistance
  Student Athlete academic performance evaluations
- 10 st room a 45readi

will allow them to maximize their academic potential. The Virginia Tech SAASS office is

committed to providing fundamental and supplemental programming, consistent with university and NCAA policy, aimed at enhancing each student-athlete's educational experience.

In 2006, the SAASS office moved to the West Side of Lane Stadium. Here, student-athletes have access to state-of-the-art technology, quiet study facilities, individualized tutorial rooms and direct access to the SAASS staff. This complex is a focal point for the Athletics Department, both aesthetically and pragmatically, and provides a centralized place for student-athlete services.

The new facility features more than 18,000 square feet of space, 10 staff offices, 18 private tutor rooms, a state-of-the-art classroom, a 45-station computer lab, three reading/study rooms, a conference room and reference library.

Together, these spaces provide the student-athlete with a variety of study environments conducive to th Aus fa bu cl pt w w

their success. Athletes can use these facilities between classes, after practice or in the evenings, with flexible hours tailored to make the 007 ACC Regular Season & Tournament Champions

**Jess Hegr** h to

most of a student-athlete's limited time.

Chris Helms, in his ninth year at Tech, is the director and is responsible for the development and leadership of the Student Athlete Academic Support Services office.

Colin Howlett is in his 11th year with Tech and serves as an associate director in the SAASS office.

Katie Ammons and Sarah Armstrong are assistant directors of the SAASS staff.

Jessica Hegr, who serves as the contact for the softball team, is in her third year with SAASS.

Terrie Repass is in her 33rd year of service at Virginia Tech. She serves as the office secretary and "first contact" person for the SAASS.

The Virginia Tech Athletics Office of Student Life is under the direction of Patricia Lovett. The programs



implemented by the Virginia Tech Athletics Office of Student Life are inspired by the NCAA/ CHAMPS Life Skills Program.

and services

Patricia Lovett

The program was honored for its commitment to serving the good of the studentathletes by the Division I-A Athletic Director's Association as a Program of Excellence.

#### **Community Outreach**

The Virginia Tech student-athletes have been involved more than ever in the local community. Having volunteered over 1,400 hours in the schools, community groups and hospitals, the student-athletes are setting a high precedent for all involved with the program.

Under the "Hokies with Heart" umbrella, each sports team has a community partner with which it volunteers time and hosts at a home game to honor the partnership program. The Hokie softball team has a partnership with Prices Fork Elementary School.

#### Career Development

In close collaboration with the Virginia Tech Career Services Center, career development programs are designed specifically for studentathletes.

For the first time, studentathletes had the opportunity to participate in a mock interview night with company representatives from Wolseley North America, Northwestern Mutual Finance and Newell Rubbermaid. In addition to the mock interview night, studentathletes are offered workshops on topics such as resumé design, career fair etiquette, interview attire and mini-career fairs.

#### Student Athlete Advisory Committee

The Virginia Tech Student Athlete Advisory Committee (SAAC) promotes effective communication between athletic administration and student-athletes. SAAC is comprised of two representatives from each sport. These representatives meet twice a month to discuss issues and concerns regarding their sports, department of athletics, ACC and NCAA legislation.

Highlights of the 2006-2007 SAAC included a toy drive competition among the sports teams for the Montgomery County Christmas store collecting over 1,200 toys and participating in Virginia Tech's Relay for Life. The softball team representatives are juniors Jenna Rhodes and Beth Walker.

#### **Personal Development**

Virginia Tech student-athletes obtain personal development education through workshops and mandatory speakers. Presentation topics include gambling, alcohol abuse, sexual violence and healthy



relationships, media relations, and manners and etiquette dinners.

#### Academic Excellence

Athletes are nominated for oncampus, Atlantic Coast Conference and national awards. Studentathletes with a 3.0 GPA are rewarded each semester by being honored on the Athletic Director's Honor Roll. The 2006 calendar year listed 449 student-athletes with this honor, a 20 percent increase from the 2005 calendar year.

Several athletes from the softball team have received various academic awards. Steffanie Massetti, Karie Morrison, Dori Nunley, Erin Ota, Callie Rhodes, Jenna Rhodes, Kelsy Rokey, Caroline Stolle, Angela

Tincher and Anna Zitt were all named to the 2006-07 ACC All-Academic Honor Roll.

Hokie softball players, from left to right, Jenna Rhodes, Anna Zitt and Whitney Davis, at an autograph session at Gilbert Linkous Elementary School.

# ATHILETIC PERFORMANCE

One of the most important aspects of a successful college softball program is its strength and conditioning program. Before the lights ever come on, before the first pitch is thrown and before the first game is played, college softball players work on getting themselves physically prepared for the rigors of a four-month season.

Thanks to the direction of Assistant Athletics Director for Athletic Performance Dr. Mike



Gentry, the Virginia Tech strength and conditioning program is among the best in the nation, helping to make the softball

S

program one of the best as well. One of the main support centers of Tech softball is the strength and conditioning program.

The softball team trains in the Jim "Bulldog" Haren Weight Room. Located in Jamerson Athletic Center, the 5,000-square foot weight room was officially dedicated in September 1985 to Haren, a former Hokie player and long-time supporter of the Virginia Tech Athletics Department.

Dr. Gentry is in his 20th season as the Hokies' director of strength and conditioning. As assistant athletics director for athletic performance, his duties include overseeing the strength and conditioning training of athletes in all 21 varsity sports at Virginia Tech.

In May 2003, Gentry was honored by the Collegiate Strength and Conditioning Coaches when he was named a Master Strength and Conditioning Coach.

In 1995 and 1996, Gentry was recognized by the National Strength and Conditioning Association as a finalist for the National Strength and Conditioning Professional of the Year.

He received his bachelor's degree in physical education from Western Carolina University in 1979, his master's from the University of North Carolina in 1981 and his doctorate in curriculum and instruction, with an emphasis in motor behavior, from Tech in 1999.

Assisting Gentry in the weight room this year are four full-time assistant strength and conditioning coaches — Terry Mitchell, assistant director of strength and conditioning, Jarrett Ferguson and Keith Short, coordinators of strength and conditioning, and Jamie Meyer, coordinator of strength and conditioning for Olympic sports.

Mitchell, who handles the strength and conditioning for Tech's softball team, has experience in the Texas Rangers farm system. He graduated from Lee (Tenn.) College in 1994 and earned a master's in health promotions from Tech in 2004. Mitchell is married to the former Terri Thompson. This is his sixth year with the softball program.

#### **Sports Nutrition**

Eating healthy and choosing nutritious diets are important aspects of a Virginia Tech studentathlete's life. In July 2002, the athletics department implemented the sports nutrition program. Amy Freel serves as the director.

Freel works individually with student-athletes to provide them with information they need on their diet. She also provides individual players with diet counseling on issues such as gaining lean muscle mass, losing body fat, and eating choices to improve performance.

"The individualized nutrition education allows me and the athletes to get very specific on their nutritional, personal and sportspecific goals," Freel said.



The sports nutritionist works with the "Training Edge," a dining option for healthconscious students and atblator, to

athletes, to design menus

for training tables and daily menu selections.

Also in July 2002, the Virginia Tech Athletics Department purchased the BOD POD body composition system. Tech is one of a handful of college athletic departments using this type of technology. It accurately measures body composition (percent of body fat, lean muscle mass and fat mass) through air displacement within five minutes. Research has shown that an increase in lean muscle mass will increase athletic performance.

#### Sport Psychology

Virginia Tech offers another important service to all its studentathetes — sport psychology. Dr. Gary Bennett coordinates the sport psychology department, which offers psychological and performance enhancement services for student-athletes. Bennett also works closely with the Cook Counseling Center.

Bennett meets with studentathletes on an individual basis for personal counseling and to discuss the mental aspects of the game. He also works on team building, communication and performance enhancement.

"We try to address all the various factors that affect studentathletes' performance on and off the field," Bennett says. "We believe we can help athletes perform better by addressing those concerns."



The sport psychology department also offers an injury group to afford injured athletes the opportunity to meet with other

Dr. Gary Bennett

injured athletes and talk about their recovery process. Injured athletes may also meet individually with the sport psychologists if they do not feel comfortable in the group or cannot make the sessions.

On average, the psychologists conduct 20 individual sessions per week and also meet weekly with teams as the need arises.

A new addition to the sport psychology resources is the Dynavision 2000, a unique conditioning and training program designed to increase focus and concentration, improve coordination and visuomotor reactions, and increase peripheral awareness.


Virginia Tech is privileged to be one of only a handful of schools with this cutting-edge technology.

The sport psychology office reaches out to athletes who may not have considered going to the counseling service that is offered to all students at Virginia Tech.



The softball team trains in the Jim "Bulldog" Haren Weight Room. Tech also has the BOD POD (right), which accurately measures body composition.

# **BLACKSBURG & THE NEW RIVER VALLEY**



From the stunning scenery, to a classic college town, to the excitement of big-time collegiate athletics, Virginia Tech and its surroundings have much to offer

## 2008 SOFTBALL SCHEDULE

eb.	8-10	Florida International Invitati	ional
		(at Miami, Fla.)	
	8	vs. Pittsburgh	12:30 p.m.
		vs. Missouri	3 p.m.
	9	vs. Texas-Arlington	10 a.m.
		at Florida International	5:30 p.m.
	10	vs. Missouri	9 a.m.
	16-17	Green & White Tournament	1.100
		(at Charlotte, N.C.)	
	16	at Charlotte	2 p.m.
		vs. Presbyterian	4 pm.
	17	vs. Charleston Southern	10 a.m.
		Tournament Play	TBD 🥔
	22-24	Hokies United Memorial Tour	rnament
	22	(at Salem, Va.)	Neen
	22	vs. Robert Morris	Noon
	00	vs. Villanova	2:30 p.m.
	23	vs. Rider	12 p.m.
	0.4	Tournament Play	2:30 p.m.
	24	Tournament Play	Noon
	27	RADFORD (DH)	2 p.m.
	29-2	Hillenbrand Invitational	
	00	(at Tucson, Ariz.)	11 1
	29	vs. Illinois-Chicago	11 a.m. ^
lovek	. 1	vs. New Mexico State	3 p.m. ^
larch	n 1	vs. Iowa State	3 p.m. ^
	0	at Arizona	8 p.m. ^
	2	vs. South Florida	11 a.m. ^
	7-9	Long Beach State Invitationa	it
	7	(at Long Beach, Calif.)	0.15 mm A
	7	vs. UCLA	2:15 p.m. ^
	0	vs. Rutgers	4:30 p.m. ^
	8	vs. Northwestern	12 p.m. ^
	0	va. Notre Dame	4:30 p.m. ^
	9	va. Cal State Northridge	3 p.m. ^
	12	UNC GREENSBORO (DH)	5 p.m.
	15	at Georgia Tech (DH) *	1 p.m.
	16 18	at Georgia Tech * HOUSTON	1 p.m.
	18	MARIST (DH)	6 p.m. 5 p.m.
	21	at NC State (DH) *	
	22	at NC State *	1 p.m.
	26	vs. U.S. National Team (Exhil	Noon
	20	(at Oklahoma City, Okla.)	•
	29	at Maryland (DH) *	7:30 p.m. ^
	30	at Maryland *	1 p.m. 1 p.m.
pril	5	VIRGINIA (DH) *	Noon
ipin	6	VIRGINIA *	
	9	LONGWOOD (DH)	1 p.m. 5 p.m
	12	at Boston College (DH) *	5 p.m. 1 p.m.
	12	at Boston College *	1 p.m.
	15	LIBERTY (DH)	5 p.m.
	18	FLORIDA STATE *	7 p.m.
	10	FLORIDA STATE (DH) *	5 p.m.
	22	vs. ETSU (at Bristol, Tenn.)	7:30 p.m.
	26	NORTH CAROLINA (DH) *	Noon
	20	NORTH CAROLINA (DII)	1 p.m.
	29	EAST CAROLINA (DH)	3 p.m.
lay	8-11	ACC Championship (at College	
ay	16-18	at NCAA Regionals (campus s	
	23-24	at NCAA Super Regionals (callpus s	
lay	29-June 4	at WCWS (at Oklahoma City, O	
den	otes Atlanti	c Coast Conference games	

\* denotes Atlantic Coast Conference games Home games in ALL CAPS and played at Tech Softball Park All times and dates subject to change \* Game times listed are listed as Eastern times



Mariconda