Mindi WYLIE Rachel PACHECO 11 Shanel GAROFALO 

# Virginia Tech

## A RESEARCH UNIVERSITY IN ACTION

The top research institution in the commonwealth, Virginia Polytechnic Institute and State University is a comprehensive university of national and international prominence. Virginia's premiere land-grant university, Virginia Tech has grown from a small college of 132 students into the largest institution of higher education in the state during its 131-year history.

Recognizing that higher education is a key force behind the quality of American life, economic competitiveness, and our democratic form of government, President Charles W. Steger has challenged the university to become one of the country's top 30 research institutions by the end of the decade.

Virginia Tech was established in 1872 as an all-male military school dedicated to the original land-grant mission of teaching agriculture and engineering. Today, the co-educational institution, which operates a European studies center based in Switzerland and educational, research and outreach/Extension facilities throughout Virginia, has recognized programs in music, business, architecture and the humanities, as well as its traditional strengths in the sciences, engineering and technology.

Virginia Tech is organized into eight colleges – Agriculture and Life Sciences, Architecture and Urban Studies, Science, Pamplin College of Business, Engineering, Liberal Arts and Human Sciences, Natural Resources, and Virginia-Maryland Regional College of Veterinary Medicine. Together, the colleges offer about 175 bachelor's, master's and doctoral degree programs to approximately 28,000 students, who hail from countries



throughout the world. Virginia Tech follows the dictates of its

motto, Ut Prosim ("That I May Serve"), focusing on its land-grant missions of instruction, research, and solving the problems of society through outreach and Extension activities. Through the generation of new knowledge and the outreach mandate, the university disseminates practical knowledge through the classroom and to society as a whole. It is a university that puts knowledge to work.

Visit Virginia Tech on the Internet at **www.vt.edu** 





# VIRGINIA TECH

## **Table of Contents**

Quick Facts 1
Media Guide Credits 1
Media Information 2
What's A Hokie?
2004 Rosters
Pronunciation Guide
2004 Outlook 4-5
Head Coach Scot Thomas 6-7
Assistant Coaches 8
Support Staff
Senior Profiles
Junior Profiles 12-14
Sophomore Profiles 15-18
Newcomer Profiles 19-21
2004 BIG EAST Conference Opponents 22
2004 Opponents and Tournaments 23
2003 Season in Review
2003 Statistics & Results 25
All-Time Individual, Team and Freshman Records 26-27
Streaks and Productivity
Individual Game Records 28
Team Game Records 29
Single-Season Individual Records 30-31
Career Individual Records 32-33
Records vs. All Teams Played 34
Series Results
Miscellaneous Records and Streaks 36
All-Time Letterwinners
Across the Nation
All-Time Award Winners 38
Travel Plans
Year-by-Year Results 39-41
Longest Winning and Losing Streaks 40
The BIG EAST Conference 42
Facilities 43
Administration 44
Athletic Training 44
Student Athlete Academic Support Services 45
Office of Student Life
Athletic Performance 46
Hokie Fastpitch Club 47
Virginia Tech does not discriminate against employees, students,
l'and and the basis of an and a second s

or applicants on the basis of race, color, sex, sexual orientation, disability, age, veteran status, national origin, religion, or political affiliation. Anyone having questions concerning discrimination should contact the Equal Opportunity and Affirmative Action Office at (540) 231-7500.

## **Quick Facts**

Location: Virginia Tech is located in Blacksburg (pop. 39,000) in scenic southwest Virginia. The campus lies on a plain between the Blue Ridge and Allegheny Mountains, 2,100 feet above sea level. History: Founded in 1872 as the land-grant university of the state Enrollment: 28.000 Colors: Chicago maroon & burnt orange Nickname: Hokies Conference: BIG EAST President: Charles W. Steger Director of Athletics: Jim Weaver Senior Women's Administrator: Sharon McCloskey Head Softball Coach: Scot Thomas (East Tennessee State, 1991) Record at Tech: 266-203 (8 years) Career Record: same Assistant Coach: Alicia Smith (Hofstra, 2000) Year at Tech: First Assistant Coach: Al Brauns (Penn State, 1973) Year at Tech: Sixth Home Field: Tech Softball Park (500) Dimensions: Lines 200'; center 220' Press Box Phone: (540) 231-6061 2003 Record: 21-29 2003 BIG EAST Record: 6-12 2003 BIG EAST Finish: 10th Starters Returning/Lost: 7/2 Pitchers Returning/Lost: 3/0 Newcomers: 6 Letterwinners Returning/Lost: 8/6 Softball Office: (540) 231-3671 VT Softball on the Web: www.hokiesports.com/softball

## MEDIA GUIDE CREDITS

The 2004 Virginia Tech softball media guide is a publication of the Virginia Tech Sports Information Office, written to assist the working media and designed to aid all media members in their coverage of Virginia Tech softball. The 2004 softball media guide was written and designed by Bryan Johnston. Additional design, action photos and head shots were contributed by David Knachel. This book was printed by Southern Printing Company, of Blacksburg, Va. A special thanks to the Tech softball staff for its assistance.

ON THE COVERS: The front cover features the 2004 seniors — from left, Mindi Wylie, Shanel Garofalo and Rachel Pacheco. The back cover features juniors Megan Evans and Sarah Prosise, along with sophomore outfielder Kelly Brown and the 2004 schedule.

## **Media Information**

#### **GAME CREDENTIALS**

Home games are held at Tech Softball Park and are free of charge. No credentials are needed for entrance. Media interested in attending the games are encouraged to call the Virginia Tech Sports Information Office for further information.

#### **COACH/PLAYER INTERVIEWS**

#### PLEASE SCHEDULE ALL INTERVIEWS THROUGH THE VIRGINIA TECH SPORTS INFORMATION OFFICE AT (540) 231-3387 or (540) 231-6726.

For interviews with head softball coach Scot Thomas or any of the Hokie softball players, please contact **Bryan Johnston** of the Virginia Tech Sports Information Office at (540) 231-3387.

Coach Thomas is usually available for interviews between 9 a.m.-1 p.m., Monday-Thursday. Interviews with players will be available according to class and practice schedules. At no time will an athlete's telephone number be released to the media.

#### **POST-GAME INTERVIEWS**

Coach Thomas and players will be available after the second game of the doubleheader, following a short cool-down period. Please make all requests for interviews with Assistant Sports Information Director **Bryan Johnston** in the press box.

#### **GAME RESULTS**

Box scores will be available immediately following the conclusion of the game, and will also be faxed to the opposing team's sports information office. A story, complete with box score, will be sent to the Richmond Associated Press, as well as to selected covering newspapers.

Team and individual statistics will be updated and available following each game. Media can access the statistics in the Sports Information Office. Results, a game story and statistics, as well as information on Tech's entire athletic program, can also be obtained via the Internet on Tech's homepage: www.hokiesports.com

#### **LIVE STATS**

2

Fans and media can keep up with the Hokies via the Internet with live stats. At all home games, and selected away games, play-by-play, as well as up-to-date box scores and stats are available by clicking on the live stats link on Tech's homepage.

#### **SOFTBALL HOTLINE**

Within 30 minutes after each game, fans and media can call the Virginia Tech Softball Hotline and listen to a recording recapping the day's action. To access the hotline, call (540) 232-3719 and press "3" during the introduction.

## WHAT IS A HOKIE?

That's the most often-asked question at Virginia Tech. The answer leads all the way back to

1896 when Virginia Agricultural and Mechanical College changed its name to Virginia Polytechnic Institute.

With the change came the necessity for writing a new cheer and a contest for such a purpose was held by the student body.

Senior O.M. Stull won first prize for his "Hokie" yell which still is used today. Later, when asked if "Hokie" had any meaning to it, Stull explained the word was solely the product of his imagination and was only used as an attention-getter for his yell.

It soon became a nickname for all Tech teams and for those loyal to Tech athletics.

### **SPORTS INFORMATION**

Sports Information Office Phone (540) 231-6726	
Sports Information Fax (540) 231-6984	
VT Softball on the Internet www.hokiesports.com/softball	
Sports Information Director Dave Smith	
Associate Director Anne Panella	
Assistant Directors Bill Dyer, Torye Hurst, David Knachel	
Assistant Director/Softball Contact Bryan Johnston	
Secretary Donna Smith	



#### Softball Contact

Bryan Johnston — Assistant SID Office Phone: (540) 231-3387 Home Phone: (540) 392-1994 E-Mail Address: blj@vt.edu

#### Mailing Address

Virginia Tech Sports Information Office 460 Jamerson Athletic Center Blacksburg, VA 24061

Bryan Johnston

#### **DIRECTIONS TO BLACKSBURG**

From the north or east, take Interstate 81 south to exit 118B, following US 460 west to Blacksburg.

From the south, take Interstate 81 north to exit 118B, following US 460 west to Blacksburg.

From West Virginia, take Interstate 77 south (West Virginia Turnpike) to exit 9. Exit and turn left onto 460 east. Follow 460 east to Blacksburg.

**Once in Blacksburg,** use the 460 bypass around the downtown area. Follow 460 to the signal at Southgate Drive (Va. 314). Turn into campus, and proceed one-half mile on Southgate Drive. Turn left onto Spring Road, just before the football stadium. Tech Softball Park will then be on the left, across the street from Lane Stadium.



#### BEST IN THE DISTRICT

The 2003 Virginia Tech softball media guide was named the "Best in the District" topping runnerup University of Central Florida in District 3, as voted on by CoSIDA. Written and designed by Assistant S.I.D. Bryan Johnston with additional design and photography by Assistant S.I.D. Dave Knachel, the book also finished 19th nationally.

> The HokieBird — Tech's lovable mascot.

8.28



## 2004 Hokies

No.	Name	Pos.	Ht.	Class	B-T	Exp.	Hometown	High School/Other
2	Allyson Campbell	2B	5-1	Fr.	R-R	HS	Salem, Va.	Salem
3	Rachel Pacheco	P/DP	5-11	SrTr.	R-R	1L	Half Moon Bay, Calif.	Half Moon Bay/College of San Mateo
4	Caitlin Murphy	2B	5-4	So.	R-R	1L	Vienna, Va.	James Madison
6	Ashley Yeager	SS	5-6	Fr.	L-R	HS	Gilbert, Ariz.	Gilbert
7	Jackie Fernandez	С	5-3	So.	R-R	HS	Audubon, Pa.	Methacton
8	Kelly Brown	OF	5-5	So.	L-R	1L	Dale City, Va.	Gar-Field
10	Karie Morrison	Р	5-6	Fr.	R-R	HS	Great Falls, Va.	Park View
11	Shanel Garofalo	3B/2B	5-8	Sr.	R-R	3L	Port Coquitlam, B.C.	Riverside Secondary
12	Mindi Wylie	1B	5-10	Sr.	R-R	3L	Surrey, B.C.	Queen Elizabeth Secondary
13	Callie Rhodes	OF	5-6	So.	L-R	1L	Broadway, Va.	Broadway
14	Kathleen Jones	OF	5-3	Jr.	R-R	2L	Centreville, Va.	Chantilly
15	Ciara Chaffee	3B/P	5-9	Jr-Tr.	R-R	JC	Snohomish, Wash.	Snohomish/FCC at Jacksonville
16	Katie Maynard	Р	5-7	So.	R-R	1L	Lancaster, Ohio	Lancaster
17	Crystal Beach	3B	5-5	So.	R-R	1L	Viewtown, Va.	Culpeper County
18	Sarah Prosise	OF	5-4	Jr.	R-R	2L	Blackstone, Va.	Nottoway
20	Megan Stone	Р	6-2	So.	R-R	1L	McKees Rocks, Pa.	Sto-Rox
22	Theresa Walsh	OF	4-9	So.	L-R	1L	Binghamton, N.Y.	Susquehanna Valley
23	Stephanie Derry	С	5-8	Fr.	R-R	HS	Columbia, Md.	Wilde Lake
24	Megan Evans	С	5-5	Jr.	R-R	2L	Mansfield, Pa.	Notre Dame (N.Y.)

Head Coach: Scot Thomas (East Tennessee State, 1991, ninth season) Assistant Coach: Alicia Smith (Hofstra, 2000, first season)

Assistant Coach: Al Brauns (Penn State, 1971, sixth season)

Trainer: Nick Richey

## Hokies by the States

Virginia8
Pennsylvania
British Columbia, Canada2
Arizona1
California1
Maryland1
New York1
Ohio1
Washington1

## Hokies by Class

Seniors	3
Juniors	4
Sophomores	8
Freshmen	

## **Pronunciation Guide**

Brauns Bronz	ze
Ciara Chaffee See-AIR-uh CHAY-fe	e
Shanel Garofalo Shuh-NELL Guh-RAH-fuh-lo	be
Maynard MAY-ner	rd
Pacheco Puh-CHECK-o	
Prosise PRO-sise (rhymes with price	e)
Wylie WHY-le	é
Yeager YAY-gu	



## **Alphabetical Roster**

Name	No.	Katie N
Allyson Campbell	2	Karie I
Crystal Beach	17	Caitlin
Kelly Brown	8	Callie
Ciara Chaffee	15	Rache
Stephanie Derry	23	Sarah
Megan Evans		Megar
Jackie Fernandez	7	Theres
Shanel Garofalo	11	Mindi
Kathleen Jones	14	Ashley

Katie Maynard	16
Karie Morrison	10
Caitlin Murphy	4
Callie Rhodes	13
Rachel Pacheco	3
Sarah Prosise	18
Megan Stone	20
Theresa Walsh	22
Mindi Wylie	12
Ashley Yeager	6

## 2004 Outlook

## Solid Offensive Attack Will Be Backed Up by Pitching Staff and Defense **Ready to Prove Themselves**

Coming off a rebuilding campaign of a year ago, the Virginia Tech softball team has dedicated itself to getting back to the level attained in the previous six years.

A successful fall season and an offseason that saw numerous strength & conditioning records broken have shown that this year's team is all business and ready to return to the upper echelon of not only the BIG EAST Conference, but the Northeast Region.

Offense shouldn't be a problem this year as most of Tech's big sluggers return.

That includes seniors Mindi Wylie and Shanel Garofalo, who will be four-year starters in the infield, catcher Megan Evans, who shouldn't take long to break the Tech career home run record, and Kelly Brown, who poses problems for defenses with her speed.

Eager to prove themselves worthy this year will be the defense and the pitching staff.

In the infield, all-everything shortstop Carmen Farmer is gone and will be replaced by a talented, yet untested freshman.

The Hokies committed 68 errors a year ago with a fielding percentage of just .853. Those numbers will have to improve for Tech to have a winning season.

In the circle, three pitchers return and now have a year of experience under their belts.

A new pitching coach and a new attitude have been contributing factors to success in the fall and off-season, but consistency in the circle will be key in the Hokies' run for the postseason this year.

In all, eight letterwinners return and head coach Scot Thomas welcomes six newcomers to the roster.

With a good mixture of youth and experience, the Hokies are out to show that last year's record was an anomaly and that they're back to challenge for a conference championship in their last year in the BIG EAST.

### Infield

The Hokies return three of four starters in the infield, and another who has experience there.

The only loss comes at shortstop, where Tech must replace Farmer, a four-year starter, who was a force at the plate and in the field. Otherwise, the Hokies should once again be one of the better fielding teams around.



Megan Evans' play — both at and behind the plate — will go a long way in determining the Hokies' success this year.

#### FIRST BASE

Mindi Wylie returns for her fourth year as a starter at first base. The senior from Surrey, British Columbia, has always been outstanding in the field, but turned it up a notch at the plate the

past two years. After batting just First Base 12 Mindi Wylie • Sr.

.240 as a freshman. she raised her average nearly 100 points, up to .333 as a sophomore. Last year, she

batted .282 and is now a career .288 hitter. She has committed just 16 errors in 1,196 chances for a fielding percentage of

.987 and has started 168 of a possible 169 games in her career.

If needed, any of the pitchers could play here.

#### SECOND BASE

Second base will once again be occupied by Shanel Garofalo, who returns after a oneyear hiatus. She made the move over to third base to help the team out last season and ended up making all-region at the position. She will be one of the leaders of the infield

and of the team. Her bat came alive last year and Tech will need it again to be strong for the Hokies to have a good year. A constant in the lineup, Garofalo has started 167 of a possible 169 games in three years.

Sophomore Caitlin Murphy will back up Garofalo and will be the starter at second base when Garofalo moves to third base in certain pitching situations.

Murphy was a consistent player at the plate,

hitting
.300 and
striking
out just
nine

Second Base (in numerical orde
2 Allyson Campbell • Fr.
4 Caitlin Murphy • So.
11 Shanel Garofalo • Sr

times in 80 at bats.

Freshman Allyson Campbell, a walk-on from nearby Salem, will provide depth at this position, but will mainly be used as a pinch runner, utilizing her speed.

#### THIRD BASE

Ciara Chaffee, a JUCO transfer from FCCJ, will head into the season as the starter at third base. She provides good defense and a strong bat. Chaffee did not participate in fall games, but will be a factor in the Hokies' defense this season.

She will also see time in the circle. When this happens, Garofalo will move over to third and Murphy will play second.

Sophomore Crystal Beach will also look for playing time here. She ended up being the

top choice	ļ
off the	
bench as a	2
pinch	
runner las	t

Third Base (in numerical order) 11 Shanel Garofalo • Sr. 15 Ciara Chaffee • Jr.-Tr.17 Crystal Beach • So.

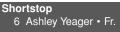
earned the trust of the coaches on the base paths. She will once again be used in that role this year.

#### SHORTSTOP

True freshman Ashley Yeager has some big shoes to fill at this spot, taking over for

the defensive wizard Farmer. Yeager, from Gilbert, Ariz., has

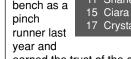
2.28



the potential to be a very good player, but needs to gain confidence and experience at the college level. She provides a good lefthanded bat in the lineup and can bunt or swing away for power.

Garofalo or Chaffee can also play here if needed.





### Outfield

Two full-time starters, as well as two parttime starters, return from last year's outfield, but Tech will have to play the season with only four true outfielders, a daunting task.

The left field position is the only outfield spot up for grabs. A four-player rotation was used last

year, but only two players remain in the mix this season. Heather Todd graduated

Outfield (in numerical order) 8 Kelly Brown • So. 13 Callie Rhodes • So. 14 Kathleen Jones • Jr. 18 Sarah Prosise • Jr. 22 Theresa Walsh • So.

after a fine senior season, but Tech was expected to have three players battling for the spot.


That changed when **Kathleen Jones** re-injured her left shoulder and had seasonending surgery in the off-season. It's the second surgery on that shoulder and she will spend the spring rehabilitating the shoulder in hopes of returning for her senior year next season.

That leaves a pair of sophomore walkons battling for the job.

**Callie Rhodes** is the fastest player on the team and is a menace to opposing defenses. Last year, she started 14 games and hit .355. She recorded 11 hits in 31 at bats and scored 15 runs.

She started the season as a pinch runner, but ended the season seeing a lot of time in the field. She finished the season 13of-15 in the stolen base department. If her defense continues to improve, she will be tough to beat out.

The other player battling for playing time is **Theresa Walsh**. Though just 4-9, she is a



Kelly Brown will once again be the spark plug at the top of the lineup for Tech.

solid defender who runs well. She had an outstanding fall season, playing excellent defense. Last year, she was used mostly as a pinch runner, but her role will increase this year. Both she and Rhodes provide Tech with a left-handed bat in the lineup and it may end up being a platoon situation in left field.

Sarah Prosise returns to the outfield for her third year as a starter. She played her freshman season in right field, but moved to center most of last year. That's where she'll be again this year as the leader of the outfield.

The junior from Blackstone, Va., possesses the speed to be dangerous on the base paths if she can learn the art of base stealing. She has struggled with her confidence at times, but had an outstanding fall season, hitting the ball all over the place. She also possesses a very strong arm and has the speed to track down any fly ball.

Leading the way in right field will be sophomore **Kelly Brown**. Brown is a speedy player who puts pressure on the defense with her bat. She is expected to again be a spark plug for the offense at the top of the order. Last season, she led the regular players with a .337 batting average. She had 59 hits, 11 doubles, three triples and 10 stolen bases. Her defense has improved and she's expected to be a big-time player this year.

#### The Battery PITCHERS

The 2003 pitching staff would show signs of brilliance on one day, but would struggle mightily the next. The goal for this year's staff is to continue to improve on consistency, as well as location and movement of pitches.

The Hokies will only go as far as the five arms of this year's group will take them. With a new attitude and a new pitching coach, this year's staff is confident they can improve on last year's 3.25 team ERA.

Leading the way will be sophomore **Katie Maynard**. The hard-throwing Ohio product showed signs of dominance last year, but struggled to get an out at other times. She went 11-12 a year ago, but had an excellent

fall and offseason and looks to be the No. 1 pitcher heading into spring. Pitcher (in numerical order) 3 Rachel Pacheco • Sr.-Tr. 7 Katie Maynard • So. 10 Karie Morrison • Fr. 15 Ciara Chaffee • Jr.-Tr. 20 Megan Stone • So.

Senior **Rachel Pacheco** will be another strong arm in the circle. Last year, she did most of her damage at the plate, earning allstate, all-BIG EAST and all-region honors as a designated player. She has worked hard on her pitching and will be counted on for quality innings this year.

Freshman **Karie Morrison** needs to have a big year if Tech is to be successful. A young pitcher, she needs to gain confidence early in the season and roll with it. She's a hard thrower who's just looking for experience on this level. She will battle for the No. 2 spot in the rotation and will have a big say in the Hokies' success this year.

The other two pitchers this year will be **Megan Stone** and Chaffee. Stone is still looking for confidence to succeed on the college level. She is an imposing presence in the circle at 6-feet-2 and is a location pitcher. She will again be used this year and needs to keep improving for Tech to meet its goals.

The coaches aren't sure what they have in Chaffee. She had to sit out fall practice, so they haven't seen her in game situations. They know they have a fierce competitor who will do what it takes to win. Her role in the circle will be determined by her early season showings.

Last year at FCCJ, she went 16-9 with an ERA of 0.42. She gave up 37 runs — nine earned — in 148.2 innings pitched and struck out 99 batters as her team went 37-18.

#### CATCHERS

One position where there is no question mark is the catcher spot. Tech has one of the top power hitters around in **Megan Evans**,

who enters her junior season just two home runs away from breaking



the school career mark. She spent the off-season working hard in the weight room and on her defense. This past November, she recorded a team-record 305-pound squat and 190-pound bench press. She has the ability to hit for power and average and will be the key cog in the offensive lineup.

Backing Evans up will be a pair of walk-ons, **Stephanie Derry** and **Jackie Fernandez**. Both will be used primarily as bullpen catchers and they will get a chance at playing time as their experience on the college level increases.

### Outlook

#### THE SCHEDULE

2004 Virginia Tech Softball

The schedule is set up so the Hokies have a chance for success, yet still are challenged and play top-tier teams.

Among other tournaments, the Hokies will participate in the prestigious NFCA Leadoff Classic, where they will face powers Georgia Tech, Nebraska and Michigan. Tech will also scrimmage the USA Olympic Softball Team, a rare opportunity to play the world's best team.

This will be Tech's last season in the BIG EAST Conference before moving to the Atlantic Coast Conference for the 2005 season and the Hokies would love nothing more than to leave with a championship ring.

Defending champion Notre Dame will once again be the preseason favorite, but after that, it's wide open and the Hokies feel they have as good a chance as anyone to move in and make some noise.

5

## **The Coaches**

Scot Thomas



## Head Coach • Ninth Year • 266-203 East Tennessee State University • 1991

## \* 1999 Atlantic 10 Coach of the Year \* \* 1999, 2000 & 2002 VaSID State Coach of the Year \*

Now entering his ninth season, Coach Scot Thomas has positioned Hokie softball as one of the most respected programs, not only in the conference and region, but on the national map as well. With five winning seasons under his belt, Thomas has the Hokies consistently challenging for conference titles and honors.

Last season, three Hokies — Megan Evans, Shanel Garofalo and Rachel Pacheco — each were named to the NFCA All-Northeast Region first team while Pacheco was named second-team All-BIG EAST. Freshman Kelly Brown was named to the league's all-rookie team.

In 2002, Thomas led the Hokies to their third 40-win season and a runner-up finish at the BIG EAST Softball Championship. The Hokies had separate winning streaks of 13 and 12 games and set numerous individual and team records, including home runs, doubles and runs driven in. Carmen Farmer set a new school mark for runs in a season and Evans broke several freshman marks, including home runs and doubles.

A school-record four players were named to the NFCA All-Northeast Region team and three players made the Verizon Academic All-District III team. Four players earned all-state honors and both Amy Voorhees and Clarisa Crowell earned All-BIG EAST honors.

After a magical run in the BIG EAST Softball Championship, the Hokies claimed the No. 2 spot in the final NCAA East Region poll.



Coach Scot Thomas with his wife, Carolyn, their son, Andrew Scot, and the newest addition, daughter Eliza Leigh.

6

Thomas' Career Milestones						
Wins	Date	Opponent				
1	March 15, 1996	Maryland-Eastern Shore				
25	March 12, 1997	Liberty				
50	March 11, 1998	Yale				
75	Feb. 26, 1999	George Mason				
100	April 2, 1999	Saint Peter's				
150	April 8, 2000	Massachusetts				
200	April 29, 2001	St. John's				
250	March 14, 2003	St. Bonaventure				

Though a regional bid was denied, the season will still go down as one of the most productive in the short history of the program.

Thomas became Tech's first head softball coach when he was hired on July 7, 1995. In that time, he has recorded 266 wins, averaged 33 wins per season and made the postseason conference tournament four times. In each of those four appearances, the Hokies have reached the championship game.

In 1996, his first season, he led a team of non-scholarship athletes to a respectable 16-32 record, a total not indicative of the progress made in just one season. An all-conference player, a two-

hit shutout and an eight-game winning streak were just some of the highlights of the inaugural Virginia Tech softball season. Thomas picked up his first career win on March 15, beating Maryland-Eastern Shore 9-1 at the Tidewater Classic in Hampton, Va.

In 1997, Thomas' squad batted nearly .300 for the season, placed two players on the Atlantic 10 All-Conference first-team and won eight more games than during the inaugural season. In its second season, Thomas led the softball team to a 24-32 record and a fifth-place finish in the conference, just two games shy of the four-team league tournament.

The 1998 season proved to be the foundation in Tech's budding history. With an extremely young squad, the Hokies posted their first winning season ever, with a 32-31 record, a second-place finish in the Atlantic 10, two players on the A-10 All-Conference team and two GTE Academic All-Americans. On March 11, Tech downed Yale 8-0 to claim win No. 50.

The 1999 season is one that will stand out in Tech history forever. The Hokies finished a spectacular regular season ranked 25th in the nation with a 54-16 record. In just its fourth year as a varsity sport, the team placed second at the A-10 tournament, falling to Massachusetts for the second year in a row. For his team's play, Thomas was named the Atlantic 10 Coach of the Year. The Hokies' hopes for a regional at-large bid were denied, but they did receive the national attention they had been working for. An upset of No. 4 Michigan highlighted the season. Tech finished the year undefeated at home and 14-2 in Atlantic 10 play, losing only to UMass. The Hokies had the third-longest winning streak in the nation at 26, and at one point won 35 of 36 games.

The 100th win for both Thomas and the Tech program came on April 2 of that year, when the Hokies beat St. Peter's 7-1.

In 2000, his first recruiting class left its mark on the program as the Hokies went 41-22 and finished second in the Atlantic 10 Tournament. All-Conference, Atlantic 10 Player of the Year, A-10 All-Tournament, GTE District III Academic All-American, Virginia State Co-Player of the Year and two-time GTE National First-Team Academic All-American Michelle Meadows led the team both on the field and off.

In 2001, he took the Hokies into a tough new conference and directed the team to a finish in the top five. The team finished with a 36-23 overall record and a mark of 12-8 in the BIG EAST Conference. Bronwyn Blair, a senior on that team, was taken 17th overall by the Tampa Bay FireStix in the 2001 WPSL Senior Draft. Voorhees earned first-team All-BIG EAST honors as a catcher and two players were named to the all-rookie team.

Thomas also picked up his 200th career victory that season, and it came in a BIG EAST Conference game. The Hokies beat St. John's 2-1 on April 29 on the road to mark another historic milestone.

While success on the field is important, Thomas also places a strong emphasis on success in the classroom. In seven seasons, he has had three players earn Academic All-America honors. Michelle Johnson made the 1998 second-team squad while Meadows was a three-time selection, the last two being on the first team. Following the 2002 season, Ashlee Dobbe earned first-team honors with her 3.8 GPA.

In addition, six players have earned academic all-district honors and five earned Atlantic 10 academic honors. In the 1999-2000 season, the Hokies finished tied for ninth in the nation for team grade point average. That team posted an average GPA of 3.28, tying the Hokies with Southeast Missouri State.

Following the 2001 season, 10 players were named to the BIG EAST Conference's Academic All-Star Team. This past season, five Hokies were honored with that distinction.

Prior to the 2002 season, Dobbe was awarded a postgraduate scholarship, being named a BIG EAST/Aeropostale Scholar-Athlete award winner.

Respected by many, Thomas has been named the Virginia State Coach of the Year by the Virginia Sports Information Directors three times (1999, 2000 & 2002). In that time, he has had over 15 different players named to the all-state team, including three in every year since 1998.

Thomas graduated from East Tennessee State University in 1991 with a bachelor's in physical education. He is on the Louisville Slugger advisory staff for the ninth straight year.

In the past, he has served as the BIG EAST Conference's representative for the NFCA weekly top 25 poll.

### THOMAS' PHILOSOPHIES

**Priorities:** In order to fit into the picture at Virginia Tech, you must have your priorities in line. Academics take precedence over athletics. Our motto is: "In order to take care of business on the field, you must first take care of business off the field." On the other hand, we stress that softball should not suffer for academics either. Being able to manage time wisely and efficiently is the key to the success of balancing academics with athletics at Virginia Tech.

Recruiting: It is our goal to fill the recruiting needs of our program with mature, selfdriven/motivated studentathletes along with the necessary talent to help our team be successful in the BIG EAST Conference and on a national level. Recruiting is not a perfect science, however, being a state university, we try our best to sign quality players from the state of Virginia first, then broaden our opportunities in other areas of the country and Canada. Players should possess the selflessness to fit into the team concept and the inner drive that guides them to be CHAMPIONS.

**Playing the game:** Teams that are fundamentally sound are always successful. We try to emulate that style on a gameby-game basis, especially on the defensive side of the ball. Offensively, we have tended to be a program that is fundamentally sound as well. We have shown a knack for hitting the ball for power, both home run and gap power. This year, we have added some speed and hope to provide a more balanced attack. Smart, yet aggressive is our style of play.

**Blacksburg and Virginia** Tech: As a native of Blacksburg, I have grown to appreciate this special place as I have gotten older and I always look forward to showing it off to new recruits. The small town atmosphere with the major university flair provides a unique academic and social environment. The history and traditions of this great institution make it one of a kind and one that I am very proud to be a part of. I still get chills during the Homecoming parade when the Alumni Highty-Tighties march through downtown playing TECH TRIUMPH!

Not many people can say they have reached their final destination, but I feel very lucky to be at Virginia Tech and plan on being here for the duration of my coaching career. I am fortunate to be able to raise my children in the same great environment that my wife and I grew up in, here in Blacksburg.

A native of Blacksburg, Va., Thomas graduated from Blacksburg High where he was a member of the football and baseball teams.

Thomas is married to the former Carolyn Croy, a Tech graduate from Blacksburg. She is employed as a third-grade teacher at Gilbert Linkous Elementary School.

The couple has a son, Andrew Scot, who is 6, and a daughter, Eliza Leigh, who turned 2 in November.

## Thomas Year-By-Year

Year	Overall	Pct.	Conference	Pct.
1996	16-32	.333	6-10 (Atlantic 10)	.375
1997	24-32	.429	9-9 (Atlantic 10)	.500
1998	32-31	.508	9-9 (Atlantic 10)	.500
1999	54-16	.771	14-2 (Atlantic 10)	.875
2000	41-22	.651	12-4 (Atlantic 10)	.750
2001	36-23	.610	12-8 (BIG EAST)	.600
2002	42-18	.700	12-8 (BIG EAST)	.600
2003	21-29	.420	6-12 (BIG EAST)	.333
Overall	266-203	.567	80-62	.563

#### Notes

Inaugural Season; 8-game winning streak

A-10 Coach of the Year; A-10 Runner-up; VaSID State Coa Atlantic 10 Runner-up; VaSID State Coach of the Year	ch of the Year
First season in BIG EAST; Fourth consecutive winning seas	son
BIG EAST Runner-up; VaSID State Coach of the Year Three NFCA First-Team All-Northeast Region Selections	





Alicia Smith

## Assistant Coach • First Year Hofstra University • 2000

Former collegiate All-American Alicia Smith enters her first season as the Hokies' assistant coach after spending the last three seasons at Big 10 power Northwestern.

Her responsibilities include working with the pitchers, hitters and outfielders, as well as recruiting, conditioning and arranging all travel plans.

This past December, Smith was drafted by the N.Y./N.J. squad of the new National Professional Fastpitch league, but will play for the San Antonio Armadillos this summer.

For the past six summers, Smith has been a member of the Raybestos Brakettes Women's Major Fastpitch Team in Stratford, Conn. The Brakettes won the national championship in 2003 and 2002 and placed third in the nation the previous three seasons. Smith also was named ASA Women's Major Fastpitch first-team All-America in 2000 and second-team in 2003.

While playing for coaching legend Bill Edwards at Hofstra University, Smith earned a bachelor of science degree in physical education kinesiology. She was a four-year letterwinner and started all 232 games in her collegiate career. She was named second-team All-America her senior campaign, and first-team Mid-Atlantic Regional All-America and first-team America East in each of her four seasons. Additionally, she was named a first-team Academic All-American in 2000.

Smith holds the Hofstra softball career hits record (271) and ranks first or second in the record books in six offensive categories. She also ranks in the top four in nine of the 11 career offensive categories and in all major pitching categories. Smith also ranks second with a .741 career winning percentage (71-25) as a pitcher at Hofstra, which was the 12th-winningest Division I program in the 1990s (.688).

She also was named Most Outstanding Player of the America East Tournament two years in a row.

In addition to her coaching at Virginia Tech, Smith has been an instructor at numerous clinics on the East Coast, including the Long Island All-Star Camp and Raybestos Clinics.

Smith, 25, is a native of Katonah, N.Y., where she earned allstate accolades in field hockey, basketball and softball at John Jay High School.



8

Brauns

Assistant Coach • Sixth Year Penn State University • 1973

Al Brauns enters his sixth year as an assistant for the Hokies. His responsibilities include working with the infielders, hitters, field maintenance, equipment and recruiting. Brauns is a familiar face in Hokie sports, holding a position with the Virginia Tech athletic department for three years prior to joining the softball staff.

Under his direction, numerous players have earned all-state, allconference and all-region honors. Bronwyn Blair, a four-year starter in centerfield, was drafted by the Tampa Bay FireStix of the WPSL in 2001.

Last year, he was in charge of a young outfield that saw just one starter returning. He molded that group into a reliable and solid unit, one that eventually saw freshman Kelly Brown named to the BIG EAST All-Rookie team.

Brauns started playing fastpitch in the 1960s and finished his career playing with a men's major team from 1970-74. This past summer, he coached a men's fastpitch team to a 17th-place national tournament finish where his catcher was Tech head coach Scot Thomas.

2004 Virginia Tech Softball

Brauns is originally from Uniontown, Pa., and graduated from Penn State in 1973 with a degree in criminology.

Coach Brauns and his wife, Michelle, have one child, Adam, who is 11 years old.

Brauns also has two other sons, Eric, 35, and Jason, 29. He has two grandchildren, Alaina and Allison.



Eric Cross

Equipment Mgr.

Marianne Baffi Secretary

Susan Sullivan Student Mgr.



Was the starter at second base for her first two years at Tech, but made the move to third base early in her junior season ... Will play both positions this year ... Has started 167 of 169 games in three seasons ... A solid infielder who knows the game well ... Has great instincts ... Hit the ball really well last season ... Will be one of the big bats in the lineup.

**2003:** Started 48 games as a junior ... Began the season at second base, but was moved to third base midway through the year ... Ended up starting 37 games at the new position ... Was named to the All-Northeast Region first team at third base ... Led the team in hitting with a .340 average ... Recorded 55 hits, second-best on the team ... Hit a career-high eight home runs ... Also had 11 doubles, 23 runs scored and 32 RBI ... Recorded 14 multi-hit games ... Had eight two-hit games and six three-hit games ... Led the team with 10 multi-



RBI games ... Was named to two alltournament teams, the Hokie Fastpitch Club Classic and the Sonic Challenge ... Finished ninth in the conference with 1.15 hits per game ... Finished sixth in the conference with eight home runs ... Finished eighth in the conference with 32 RBI ... Finished in a tie for fifth in the conference with 90 total bases ... Hit .278 in BIG EAST games with 15 hits and 10 RBI ... Hit two home runs at James Madison in the first game of a doubleheader, driving in three runs ... Went 3-for-4 with three RBI

against Lehigh ... Hit a game-sealing three-run home run at Seton Hall in the second game.

**2002:** Was named to the all-state team by the Sports Information Directors of Virginia ... Batted .295 for the year ... Had 57 hits and 30 RBI ... Also had 10 doubles, a triple and three home runs ... Scored 28 runs ... Went 3-for-5 with five RBI against Elon ... Hit a grand slam in that game ... Set two school records on March 30 against Radford ... Went 5-for-5 to set a new mark for hits in a game ... Also scored four runs, setting another school mark ... Recorded five hits and a run scored in the doubleheader sweep of Seton Hall ... Had just six errors in 222 chances.

**2001:** Named to the BIG EAST Conference All-Rookie team ... Named to the All-Northeast Region second team ... Started all 59 games ... Fifty seven of those 59 games were at second base and two were at shortstop ... Led the team in batting, hitting .303 ... Had 12 doubles, two triples and three home runs ... Ranked fifth in the conference in doubles ... Had nine multi-hit games, tops on the team

... Had 15 games with two hits and two games with three hits ... Recorded five multiple-RBI games ... Had a nine-game hitting streak during the season ... Also had streaks of seven and five games ... Recorded her first career hit against Northern Iowa on Feb. 18 ... Named to the all-tournament team at the Sonic Invitational.

**High School:** Graduated from Riverside Secondary School ... School did not have softball ... Played for the Burnaby Oakeys, one of Canada's top club teams ... Was the top hitter at Western Canadians ... An All-Canada player, MVP and all-star shortstop at the Canadian National Championships ... Helped lead her team to the Canadian National Championships title.

**Personal:** Shanel Christiana Garofalo ... Born June 22, 1982 in Winnipeg, Manitoba ... Daughter of Joanna Palmer and Olivio Garofalo ... Stepfather is Wes Palmer ... Majoring in business.

						Sha	neľ:	s Cai	reer	Stat	istics	j					
Year	GP	GS	AB	R	Н	2B	3B	HR	RBI	Avg.	SB-A	BB	SO	PO	Α	Ε	Pct.
2001	59	59	185	27	56	12	2	3	30	.303	2-2	10	20	145	79	12	.949
2002	60	60	193	28	57	10	1	3	31	.295	0-0	7	33	119	103	6	.974
2003	48	48	162	23	55	11	0	8	32	.340	1-1	3	17	58	89	11	.930
Totals	167	167	540	78	168	33	3	14	93	.311	3-3	20	70	322	271	29	.953

#### Career Highs

AB: 5 (nine times) R: 4 vs. Radford (3/30/02) ★ School Record ★ H: 5 vs. Radford (3/30/02) ★ School Record ★ Hit Streak: 9 games (3/22/01-4/4/01) RBI: 5 vs. Elon (2/15/02) 2B: 2 (twice) 3B: 1 (four times) HR: 2 vs. JMU (3/12/03) BB: 1 (20 times)

93



Rachel Pacheco



All-America Candidate

## 5-11 • Senior-Tr. • R/R • Pitcher Half Moon Bay, Calif. (Half Moon Bay H.S./College of San Mateo)

#### \* 2003 All-BIG EAST Second Team DP \* \* 2003 All-Northeast Region First Team DP \* \* 2003 VaSID All-State Team DP \*

Will be counted on to continue to produce at the plate  $\dots$  Coming off an excellent year hitting the ball  $\dots$  Will be one of the top pitchers

... Throws the ball with a lot of power ... Hits the ball well ... Needs to work on her consistency in the pitcher's circle ... If the pitching comes around, will be a key ingredient to the Hokies' success.

2003: Was named second-team All-BIG EAST Conference as a designated player ... Also named first-team All-Northeast Region as a DP ... Named to the Virginia Sports Information Director's (VaSID) All-State team ... Played in 47 games, starting 40 ... Hit .312 for the season ... Had four doubles, a triple and four home runs ... Drove in 19 runs on the season ... Scored seven runs ...

#### **Career Highs**


AB: 4 (eight times)
R: 2 vs. Marist (3/23/03)
H: 2 (11 times)
Hit Streak: 6 games (3/9/03-3/21/03)
RBI: 4 vs. Marist (3/23/03)
2B: 1 (four times)
3B: 1 vs. Villanova (4/26/03)
HR: 1 (four times)
BB: 1 (five times)
IP: 7.0 (four times)
SO: 10 vs. UNC-W (2/14/03)

Was 8-13 on the mound ... Had an ERA of 3.45 in 127.2 innings pitched ... Started 17 games on the mound and had 15 relief appearances ... Had eight complete games and one shutout ... Struck out 58 batters on the season ... Gave up 154 hits and 92 runs - 63 earned - while walking 46 ... Recorded 10 multi-hit games and three multi-RBI games ... Had two hits against Boston, Oakland (Mich.), James Madison, St. Bonaventure, Youngstown State, Marist, St. John's and Villanova ... Recorded two hits in both games of a doubleheader at Pittsburgh ... Had four RBI, all on a grand slam home run, and two runs scored against Marist ... Also had home runs against Pittsburgh, Villanova and Rutgers ... Had her lone triple of the season at Villanova ... Started the season with a bang, throwing a complete-game shutout against UNC Wilmington ... Struck out 10 in that game while allowing just three hits ... Struck out five against Syracuse ... Combined for a no-hitter with Katie Maynard at Liberty ... Struck out four against Coastal Carolina and Providence ... Hit .304 in BIG EAST games with 14 hits, two doubles, a triple and three home runs ... Also had six RBI and four runs scored in conference play ... On the mound, went 3-4 with and ERA of 2.78 ... Named to the BIG EAST Academic All-Star team.

**CSM:** Played two years in California for Coach Tom Martinez ... Named both a 2001 and 2002 NFCA/Louisville Slugger CalJC All-American ... A member of both the 2001 and 2002 CCCSCA North All-State teams ... Also named the North Pitcher of the Year in 2002 ... Named the 2001 Coast Conference North Division Pitcher of the Year ... Led her team to the 2001 and 2002 California Community College Softball Championships ... Team went 34-12 last season.

**High School:** Lettered three times for Coach Naomi Patridge at Half Moon Bay High ... Named all-county, MVP and Player of the Year ... Also won the Karen Villa Award.

**Personal:** Rachel Lynne Pacheco ... Born March 26, 1982 in San Mateo, CA ... Daughter of Tom Pacheco and Cathy Benner ... Has one sister, Amanda ... Majoring in physical education ... Chose the Hokies over Pacific and San Diego State.



1							Ra	nchel'	s Ca	ree	r S	tati	stics						
1000	<b>Year</b> 2003	<b>GP</b> 47	<b>GS</b> 40	<b>AB</b> 112	<b>R</b> 7	Н 35	21	<b>B 3B</b> 4 1	<b>HR</b> 4	<b>RB</b> 19		<b>Avg.</b> .312	<b>SB-A</b> 0-0	<b>BB</b> 5	<b>SO</b> 23	<b>PO</b> 5	<b>A</b> 49		<b>Pct.</b> .947
Cold Have		<b>ERA</b> 3.45	<b>W-L</b> 8-13	<b>APP</b> 32	<b>GS</b> 17	<b>CG</b> 8	<b>SV</b> 0	<b>IP</b> 127.2	<b>H</b> 154	<b>R</b> 92	<b>ER</b> 63	<b>BB</b> 46	<b>SO</b> 58	<b>2B</b> 38	<b>3B</b> 5	<b>HR</b> 12	<b>WP</b> 7	HBP 6	



Mindi Wylie

5-10 • Senior • R/R • First Base Surrey, British Columbia, Canada (Queen Elizabeth Secondary)

Is one of the best defensive firstbasemen around ... Has an incredible arm ... Is very athletic ... One of the best overall athletes on the team ... Fields the ball extremely well ... Bat came around last year, adding another dimension to her game ... A solid individual ... Has started 168 of 169 games in her career, all at first base ... A smart player ... Can hit for power and average ... Runs the bases very well ... Always responds well to coaching.

**2003:** Started all 50 games at first base ... Hit .282 on the season with four doubles and two home runs ... Drove in 15 runs and scored 19 runs ... Had 40 hits on the season ... Drew 21 walks ... Led the team with nine sacrifice bunts ... Also had one sacrifice fly ... Committed just six errors in 358 chances for a fielding percentage of .983 ... Had 10 multi-hit games ... Recorded three hits against James Madison, Marist and Connecticut ... Had two hits in seven different games ...Had a solo home run against Syracuse and Seton Hall ... Had two hits and two runs scored against both St. Bonaventure and



Youngstown State ... Finished fifth in the conference with 21 walks ... Hit .260 in BIG EAST games with 13 hits, two home runs and six RBI ... Named to the BIG EAST

Academic All-Star team.

2002: Started all 60 games at first base ... Raised her average significantly from her freshman year, finishing at .333 ... Had 13 doubles, three home runs and a team-leading 25 walks ... Also had 60 hits, 25 RBI and 36 runs scored ... Had two hits, two runs scored and an RBI against Elon ... Went 3-for-5 with an RBI in the second game against Charlotte ... Had two hits and three RBI against Purdue ... Had a home run in that game ... Had a home run and

#### **Career Highs**

AB: 5 (five times)
R: 4 vs. Marshall (2/23/01)
H: 3 (six times)
Hit Streak: 12 games (2/16/02-3/8/02)
RBI: 3 (five times)
2B: 3 (five times)
HR: 1 (six times)
BB: 3 vs. Ball State (2/23/03)
PO: 13 (twice)
A: 4 (twice)

three RBI in the second game of a doubleheader against Liberty ... Went 3-for-3 with three RBI against Gardner-Webb ... Had three hits and an RBI in the second game against James Madison ... Had a home run and three RBI in the first game of a doubleheader against Rutgers ... Had two hits and three RBI against Radford on April 24 ... Recorded four hits and scored four runs in a doubleheader sweep of East Tennessee State ... Came up with heroics in the first game against Seton Hall ... Drove in Carmen Farmer from first base with a double to left-center in the bottom of the ninth to give Tech a 3-2 win over the Pirates ... Committed just five errors in 442 chances ...

**2001:** Got better as the season went along ... Was one of the team's top fielders ... Committed just three errors all season in 396 chances for a fielding percentage of .987 ... Had eight doubles and a home run as a freshman ... Stole one base in as many attempts ... Drew a team-high 19 walks ... Picked up her first career hit vs. Marshall at the Sonic Invitational on Feb. 23 ... Had eight multiple-hit games and four multiple-RBI games ... Went 2-for-3 with two RBI against Winthrop ... Recorded her first home run against Pittsburgh ... Ended the season by going 2-for-2 with two RBI against Providence ...

**High School:** Graduated from Queen Elizabeth Secondary ... School did not have softball ... Played her club softball for Coach Jerry Dugger ... Team was the 2000 Canadian national champion and captured the bronze medal in the 1999 championships ... Was Athlete of the Year for her school from 1993-2000 ... Was MVP of her field hockey and rugby teams from 1995-2000.

**Personal:** Amanda Lee Wylie ... Born August 27, 1982 in Richmond, B.C. ... Daughter of Dianne and William Wylie ... Majoring in physical education.

						Min	ndi's	Car	eer S	itati	stics						
Year	GP	GS	AB	R	Н	2B	3B	HR	RBI	Avg.	SB-A	BB	SO	РО	Α	ΕJ	Pct.
2001	59	58	146	16	35	8	0	1	16	.240	1-1	19	31	353	38	5.9	987
2002	60	60	180	36	60	13	0	3	25	.333	1-2	25	39	405	32	5.9	989
2003	50	50	142	19	40	4	0	2	15	.282	0-0	21	29	339	13	6.	983
Totals	168	168	468	71	135	25	0	6	56	.288	2-3	65	99	1097	83	16 .9	987





All-America Candidate

## 5-5 • Junior • R/R • Catcher Mansfield, Pa. (Notre Dame [N.Y.] H.S.)

#### \* 2003 NFCA Northeast Region First Team Catcher \* \* 2003 VaSID All-State Team Catcher \*

Megan Evans

Is one of the top power hitters on the east coast ... Has the potential to hit for average and power ... Has improved her defense tremendously ... Has worked on her arm strength ... Coming off a record-setting sophomore campaign ... Calls a good game ... Is starting to mature into the type of player the coaches know she can be ... A clutch hitter ... A hard worker on and off the field ... Will only get better behind the plate ... A hard worker ... Enters her junior campaign needing just two home runs to break the school career record.

**2003:** Enjoyed an outstanding sophomore season, breaking two single season school records ... Hit 11 home runs and had a slugging percentage of .600, both new records ... Was named to the first-team All-Northeast Region squad as a catcher ... Also named to the Virginia Sports Information Director's (VaSID) All-State team ... Raised her average significantly, finishing the season with a .327 batting average ... Had eight doubles and 30 RBI ... Had 49 hits and drove in 19 while playing in 49 games ... Committed just three errors all season for a fielding percentage of .986 ... Had 13 multi-hit games and eight multi-RBI games ... Had three hits against both James Madison and Georgia State ... Had two home runs in the opening

	yam
Career Highs	the s
Career Highs	seas
AD. E (twice)	Hall
AB: 5 (twice)	seco
<b>R:</b> 3 vs. Radford (3/30/02)	
H: 3 (three times)	10 fc
Hit Streak: 5 games	reco
(3/8/03-3/12/03)	conf
<b>RBI:</b> 6 vs. Liberty (3/27/02)	Finis
2B: 2 (twice)	conf
HR: 2 (three times)	Was
<b>BB:</b> 4 vs. St. John's (4/27/02)	slug
★ School Record ★	BIG

**3** 

game against James Madison ... Set the school record for home runs in a season when she hit two at Seton Hall in the second game ... The second one in that game gave her 10 for the season, breaking the record ... Finished second in the conference with 11 home runs ... Finished in a tie for fifth in the conference with 90 total bases ... Was fourth in the BIG EAST in slugging percentage ... Hit .316 in BIG EAST games with 18 hits, three doubles and five home runs ...

Drove in 10, scored six runs and had a slugging percentage of .632 ... Named to the BIG EAST Academic All-Star team.

**2002:** An NFCA Northeast Region second-team selection as a designated player ... Led the team in home runs with nine ... Set a new Tech freshman record for home runs, doubles and slugging percentage ... Had 34 RBI, a team-high 17 doubles and 20 walks ... Finished the season batting .295 ... Has 49 hits and 32 runs scored ... Had two hits and three RBI against Miami of Ohio ... Had four RBI in the first game against Charlotte ... Had a career-high six RBI against Liberty ... All six RBI came in one inning, where she had a grand slam and a two-run home run ... Had three hits and three RBI in two games at Radford ... Had three hits and three RBI the next day



at ETSU ... Had two RBI against St. John's ... Had a big home run in the second game against Boston College to help secure a 4-3 win ... Saved her best for last as she had a walk-off home run in the bottom of the ninth inning to give Tech a 1-0 win over Seton Hall and clinch a berth in the BIG EAST Softball Championship ... Had a solo home run in the championship game of the conference tournament against Notre Dame.

**High School:** A four-year letterwinner at New York's Notre Dame High School for Coach Steve Weber ... Named to the first-team allstate squad three times ... Was a two-time New York state player of the year ... Named an NFCA first-team All-American ... Was a high school Navy Scholar-Athlete second-team All-American ... Played for Coach Chris Sinicki for two years ... Team won the New York state championship in 2001 ... Holds the New York state high school record for home runs in a career with 23.

**Personal:** Megan Elizabeth Evans ... Born October 20, 1982 in Sayre, PA ... Daughter of Wayne and Kathy Evans ... Has one brother, Doug ... Is double majoring in exercise and health promotions along with health and physical education.

5						Meg	jan's	s Cai	reer	Stati	istics	j					
Year	· GP	GS	AB	R	Н	<b>2B</b>	3B	HR	RBI	Avg.	SB-A	BB	SO	РО	Α	Е	Pct.
2002	2 58	57	166	34	49	17	0	9	34	.295	0-0	20	41	51	30	1	.988
2003	3 49	49	150	19	49	8	0	11	30	.327	0-0	17	28	192	20	3	.986
Tota	ls 107	106	316	51	98	25	0	20	64	.310	0-0	37	69	243	40	4	.987







5-3 • Junior • R/R • Outfield Centreville, Va. (Chantilly H.S.)

Will miss the 2004 season after undergoing a second surgery on her left shoulder ... Will spend the spring rehabilitating the shoulder and getting it stronger in hopes of returning for her senior season ... Loss opens up the starting left field spot ... Will be counted on to be a leader in the locker room and dugout.

2003: Saw action in 34 games, starting 29 ... Had 12 hits on the year ... Recorded three doubles, two triples and five RBI ... Hit .160 on the season ... Scored 11 runs ... Drew 13 walks ... Started the season in left field, but moved to the infield midway through the season ... Played both third and second base the remainder of the year ... Came off the bench to record two hits against No. 10 Arizona State ... The first hit came when she had to enter the game mid-count after an injury to Heather Todd ... Without warming up, she lined a single into left field ... Also had two hits against Sacramento State ... Had two RBI against Radford ... Had triples against Santa Clara and Radford ... Named to the BIG EAST Academic All-Star team.

2002: Named the Co-BIG EAST Player of the Week on Feb. 25 after her performance at Winthrop and Charlotte ... Finished the season batting

Career Highs	
<b>AB:</b> 5 vs. Charlotte (2/24/02) <b>R:</b> 3 (twice)	
H: 3 vs. Charlotte (2/24/02) Hit Streak: 7 games (2/16/02-3/1/02)	
<b>RBI:</b> 4 vs. Winthrop (2/23/02) <b>2B:</b> 2 vs. Charlotte (2/24/02)	
<b>3B:</b> 1 (twice) <b>HR:</b> 1 (twice) <b>BB:</b> 2 vs. Pittsburgh (4/21/02)	

.288 ... Had 32 hits and 15 RBI ... Also had nine doubles, two home runs and 11 walks ... Scored 16 runs ... Had two hits and four RBI against Winthrop ... Hit one of her two home runs for the season in that game ... Recorded five hits, three RBI and two runs scored in a doubleheader against Charlotte the next day ... Had two hits against Purdue ... Drove in a run against Georgia State ... Had a hit and three RBI against Gardner-Webb ... Hit her second home run of the season at the BIG EAST Softball Championship as the

Hokies upset top-seeded Notre Dame, 8-3, in the first round ... Played in 46 games as a true freshman, starting 43 ... Named to the BIG EAST Academic All-Star team.

High School: A four-year letterwinner at Chantilly High School for Coach Kathy Moore ... Named first-team All-Metropolitan in both 2000 and 2001 ... Named first-team all-region as a junior and senior ... Made the first-team All-Concorde squad three times ... Named second-team allregion in 1999 ... Made the All-Journal team in 2000 and 2001 ... Compiled a 0.71 ERA and 83 strikeouts in 99.0 innings as a senior ... Led her team to the Concorde District regular season title ... Club team was the Redbirds ... Was coached by Mike Zook for two years on that squad and Joe Ammons for one ... Also lettered four times in swimming at Chantilly.

Personal: Kathleen Nicole Jones ... Born June 14, 1983 in Oxnard, CA ... Daughter of James and Teri Jones ... Has three sisters and two brothers ... Majoring in human services.

	Ľ
CHOMES IN 14	

					K	ath	leen	's Ca	areer	• Sta	tistic	5					
Year	GP	GS	AB	R	Н	2B	3B	HR	RBI	Avg.	SB-A	BB	SO	РО	Α	Е	Pct.
2002	46	44	111	16	32	9	0	2	15	.288	0-0	11	25	47	10	6	.905
2003	34	29	75	11	12	3	2	0	5	.160	0-0	13	20	34	25	12	.831
Totals	80	73	186	27	44	12	2	2	20	.237	0-0	24	45	81	35	18	.866

33



Sarah Prosise

5-4 • Junior • R/R • Outfield Blackstone, Va. (Nottoway H.S.)

Coming off an outstanding fall season ... Is a solid No. 1 at the center field spot ... Has gotten rid of the uncertainty that plagued her last season and is back to the form of her freshman campaign ... Is more positive with her game ... Hits the ball well ... Has good speed, but can also hit for power ... Became a very reliable outfielder by year's end ... Puts pressure on the defense with her great speed ... Is one of the best bunters on the team ... Has very quick hands ... Has a good arm ... Will be counted on for leadership in the outfield.

**2003:** Played in 48 games, starting 44 ... Recorded 28 hits on the season ... Had five doubles, a triple and

Career Highs
AB: 5 (four times) R: 2 (six times) H: 3 (twice) Hit Streak: 6 games (3/8/03-3/14/03) RBI: 2 (three times) 2B: 1 (10 times)
<b>3B:</b> 1 (twice) <b>HR:</b> 1 (four times) <b>BB:</b> 1 (five times)

three home runs ... Drove in 12 runs ... Hit .212 on the season ... Scored 18 runs ... Drew three walks ... Had eight assists from the outfield ... Recorded 50 putouts ... Had seven multi-hit games ... Was named to the National Invitational Softball Tournament All-Tournament squad ... Recorded three hits against St. Bonaventure,

where she had a double, a home run, two RBI and two runs scored ... Had two hits against Georgia Tech, James Madison, Radford, Liberty, Connecticut and Villanova ... Also had home runs against Youngstown State and Syracuse ... Had a double and a triple against Radford ... Had seven hits, a single and a home run in BIG EAST games.

**2002:** Played in and started 56 games as a true freshman ... Had 35 hits and 11 RBI ... Scored 21 runs ... Batted .222 for the season ... Recorded five doubles, a triple and a home run ... Had two hits and an RBI in her first collegiate game, against Miami of Ohio ... Recorded four hits, two runs scored and an RBI in a doubleheader sweep of Charlotte ... Went 2-for-3 with a solo home run against Stony Brook ... Had her lone triple of the year on April 10 against James Madison ... Also had an RBI in that game ... Went 3-for-4 with two RBI and a run scored at Radford on April 24 ... Had a double in the BIG EAST Softball Championship title game against Notre Dame ... Committed just one error in 41 chances this season ... Had six assists from her right field position.

High School: A four-year letterwinner at Nottoway High School for Coach Rose Wootton ... Named first-

14

team all-district all four years ... Made the first-team all-state squad as a senior ... Club team was the Richmond Diamonds ... Played for Coach Walter Pettus ... Also lettered in both cross country and track and field ... Made the all-district squads in those sports as well.

**Personal:** Sarah Thomas Prosise ... Born June 3, 1983 in Richmond, Va. ... Daughter of John and Amelia Prosise ... Father is a Virginia Tech alumnus ... Has one brother, Ben ... Majoring in human services.



							Sar	ah's	6 Car	eer	Stati	stics						
T	lear	GP	GS	AB	R	Н	2B	3B	HR	RBI	Avg.	SB-A	BB	SO	РО	Α	Е	Pct.
2	.002	56	56	158	21	35	5	1	1	11	.222	1-5	2	36	34	6	1	.976
2	.003	48	44	132	18	28	5	1	3	12	.212	4-4	3	28	50	8	5	.921
1	otals	104	100	290	39	63	10	2	4	23	.217	5-9	5	64	84	14	6	.942





5-5 • Sophomore • R/R • Third Base Viewtown, Va. (Culpeper County H.S.)

A great role player for the Hokies ... is the primary pinch runner ... Has accepted that role and works hard at it ... A good athlete ... Is continuing to work on her game ... Has a great attitude ... A good person to have on the team.

**2003:** Played in 34 games ... Was tops among the reserves with 16 runs scored ... Was successful on her only two stolen base attempts ... Stole a base against both James Madison and Radford ... Named to the BIG EAST Academic All-Star team.

**High School:** Lettered four times for Coach Jack Price at Culpeper County High School ... Was named all-district at third base ... Garnered honorable mention all-area honors ... Was captain of her team ... Also lettered three times in basketball and three times in cross country ... Was captain of that team as well ... Named to the alldistrict team in cross country ... Also named to the all-regional team ... Helped lead her team to the state AAA meet ... Named the outstanding senior female student-athlete at her school.

#### **Career Highs**

**AB:** 1 vs. Lehigh (3/22/03) **R:** 1 (16 times) **SB:** 1 (twice)

**Personal:** Crystal Lynn Beach ... Born November 24, 1983 in Warrenton, VA ... Daughter of Tony and Melinda Beach ... Has a sister, Joy, and a brother, Anthony ... Majoring in biology ... Career goal is to be an orthopedic doctor, specializing in sports medicine.

						Crys	taľ	s Cai	reer	Stati	istics						
<b>Year</b> 2003	<b>GP</b>	GS	AB	<b>R</b> 16	H	<b>2B</b>	<b>3B</b>	HR	RBI	<b>Avg.</b> .000	<b>SB-A</b> 2-2	BB	SO	PO	A	E	<b>Pct.</b> .000
2003	54	0	1	10	0	0	0	0	0	.000	2-2	0	1	0	0	0	.000



## Kelly Brouw 5-5 • Sophomore • L/R • Outfield Dale City, Va. (Gar-Field H.S.)

#### \* 2003 All-BIG EAST Rookie Team \* \* 2003 VaSID All-State Team OF \*

One of the best leadoff hitters around ... Has a great sense for the game ... Has worked hard on improving her defense ... Can slap or hit away, putting a lot of pressure on the defense ... Has great

#### **Career Highs AB:** 5 (three times) **R:** 3 (twice) **H:** 4 vs. JMU (3/12/03) **Hit Streak:** 12 games (4/13/03-5/4/03) **BBI:** 3 vs. Villanova (4/26/03)

Hit Streak: 12 games (4/13/03-5/4/03) RBI: 3 vs. Villanova (4/26/03) 2B: 1 (11 times) 3B: 1 (four times) HR: 1 vs. Virginia (4/29/03) BB: 2 (twice) speed ... Will head into the spring as the starting rightfielder.

**2003:** Played in and started all 50 games ... Was named to the All-BIG EAST Rookie squad ... Also named to the Virginia Sports Information Director's (VaSID) All-State team ... Started all but six games in the leadoff spot ... Led the team in at-bats (175), runs scored (35) and hits (59) ... Batted .337 on the season ... Recorded 11 doubles, three triples and a home run ...

Drove in 18 runs, drew 16 walks and was 10-for-13 on stolen base attempts ... Had a 12-game hitting streak late in the season ... Was named to the Sonic Challenge All-Tournament team ... Finished fourth in the conference with 1.18 hits per game.

**High School:** Lettered four times for Coach Michael McDonald at Gar-Field High ... A first-team All-Group AAA all-state selection as both a junior and senior ... Also earned second-team all-state honors as a sophomore ... Was a two-time first-team selection to the All-Northwest Region team ... A four-time first-team All-Cardinal District selection ... Was named the MVP of the Cardinal District in both her junior and senior years ... Named to the all-Metro first-team, as selected by *The Washington Post*.

**Personal:** Kelly Alice Brown ... Born July 20, 1984 in Woodbridge, VA ... Daughter of Cindy and Vic Brown ... Brother, Jason, pitches for Christopher Newport University ... Chose the Hokies over Auburn and Marshall ... Majoring in sociology.

2004 Virginia Tech Softball

1 5

						Kel	ly's	Car	eer S	itati	stics						
<b>Year</b> 2003	<b>GP</b> 50	<b>GS</b> 50	<b>AB</b> 175	<b>R</b> 35	Н 59	<b>2B</b> 11	<b>3B</b> 3	<b>HR</b> 1	<b>RBI</b> 18	<b>Avg.</b> .337	<b>SB-A</b> 10-13	<b>BB</b> 16	<b>SO</b> 21	<b>PO</b> 48	<b>A</b> 4	Е 4	<b>Pct.</b> .929



Katie Maynard

5-7 • Sophomore • R/R • Pitcher Lancaster, Ohio (Lancaster H.S)

Enters the spring as Tech's top pitcher ... Has improved tremendously in the offseason... Needs to work on her consistency to be Tech's No. 1 pitcher ... Has shown flashes of dominance ... Moves the ball around with good velocity.

Career Highs
AB: 1 vs. Providence (5/4/03) IP: 7.0 (eight times) SO: 14 vs. St. Bonaventure
(3/14/03) WP: 2 vs. Liberty (34/2/03) PO: 1 (three times) A: 3 (five times) E: 1 (twice)

2003: Started 25 games as a true freshman on the mound ... Appeared in 33 contests, throwing 12 complete games ... Had three shutouts and one combined shutout ... Went 11-12 on the season with an ERA of 3.00 ... Recorded one save ... Pitched 156.1 innings, tops on the team ... Gave up 149 hits and 85 runs — 67 earned — while striking out 167 ... Walked 74 batters ... Gave up 18 home runs ... Was

named to the all-tournament teams at the Hokie Fastpitch Club Classic and the Hokie Round Robin ... Was named MVP of the StateLine Classic for that performance ... Was fourth in the BIG EAST in strikeouts per seven innings, averaging 7.48 Ks per game.

**High School:** Lettered four times for Coach Rick Bates ... A fourtime Ohio Capital Conference and all-district first-team selection

... Named all-state three times, with first-team honors coming her final two years ... Named second-team all-Metro (for all high school divisions) as a junior and moved up to the first team as a senior ... Was named Player of the Year in her league, district, conference, Metro and Fairfield County as a senior ... Also named the *Columbus Dispatch*-Agonis Club Player of the Year as a senior ... Her senior season and career (1,211) strikeout totals rank second in Ohio history ... Shares a state record for strikeouts in a game with 20 ... Is ranked in the top five in Ohio history for several other career categories, including shutouts, no-hitters and perfect games.

**Personal:** Margaret Katherine Maynard ... Born October 16, 1983 in Huntington, WV ... Daughter of Luke and Marna Maynard ... Has one brother, Chad ... Chose the Hokies over Ohio State and Arizona State ... Majoring in special education.

					Ka	ntie's	Car	eer	Sia	tisti	iCS					
Year ERA	W-L	APP	GS	CG	<b>SV</b>	IP	Н	R	ER	BB	SO	2B	3B	HR	WP	HBP
2003 3.00	11-12	33	25	12	1	156.1	149	85	67	74	167	22	0	18	12	10



5-4 • Sophomore • R/R • Infield Vienna, Va. (James Madison H.S.)

#### **Career Highs**

AB: 4 (twice) R: 1 vs. UT-C (2/23/03) H: 3 (twice) Hit Streak: 4 games (4/27/03-5/4/03) RBI: 2 (twice) 2B: 1 (four times) BB: 2 vs. Boston (2/14/03)

16

Has one of the best swings on the team ... Puts the bat on the ball ... Will play second base when Ciara Chaffee is pitching ... Coaches have complete confidence in her decisions and abilities, both in the field and at the plate.

**2003:** Started 31 games ... Recorded 24 hits ... Hit .300 for the season ... Drew five walks while striking out just nine times ... Had four sacrifice bunts  $\dots$  Hit .323 in BIG EAST games with 10 hits and two RBI  $\dots$  Named to the BIG EAST Academic All-Star team.

**High School:** Lettered four times at James Madison High ... Final two years were played under Coach Tammi Talley ... Named first-team All-Liberty District three times ... Was a two-time first-team all-region selection, as well as a second-team all-region selection in 2002 ... Named an honorable mention all-state selection for the Group AAA as a freshman.

**Personal:** Caitlin Jean Murphy ... Born September 30, 1984 in Arlington, VA ... Daughter of Sydneia and Patrick Murphy ... Majoring in consumer studies.

						Cait	:lin's	i Cai	eer	Stati	stics						
Year	GP	GS	AB	R	Н	2B	3B	HR	RBI	Avg.	SB-A	BB	SO	РО	Α	Е	Pct.
2003	37	31	80	1	24	4	0	0	8	.300	0-1	5	9	51	48	5	.952



Callie Rhodes

## 5-6 • Sophomore • L/R • Outfield Broadway, Va. (Broadway H.S.)

#### **Career Highs**

AB: 3 (four times) R: 1 (15 times) H: 3 vs. JMU (3/12/03) Hit Streak: 3 games (4/13/03-4/17/03) RBI: 1 vs. Villanova (4/26/03) BB: 1 (three times) SB: 1 (13 times) PO: 1 (six times) The fastest player on the team ... Will challenge for the starting left field spot ... Is working on her swing from the left side to complement her power slapping ability ... Is a threat on the base paths.

**2003:** Played in 41 games ... Ended up starting 14 games in left field ... Led the team in batting average at a .355 clip ... Had 11 hits in 31 at-bats ... Scored 15 runs ... Had one sacrifice bunt ... Led the

team with 13 stolen bases in 16 attempts ... The 13 stolen bases rank third at Tech for a season's total ... Finished the season recording hits

in seven of the final 11 games ... Finished seventh in the BIG EAST Conference with 13 stolen bases ... Named to the BIG EAST Academic All-Star team.

**High School:** Lettered four times at Broadway High School for Coach Dennis Marstiller ... Was the Valley District Player of the Year as a senior ... A four-time, first-team all-district selection ... Was named first-team all-region her final three seasons ... Also named first-team all-state her final season ... As a junior, was named honorable mention all-state ... Was named second-team all-state as a sophomore and second-team all-region as a freshman ... Was class president of her senior class.

**Personal:** Callie Rae Rhodes ... Born October 9, 1983 in Harrisonburg, VA ... Daughter of Jim Rhodes and the late Ellen Rhodes ... Has one sister, Jenna ... Enrolled in university studies.

	Callie's Career Statistics															
<b>Year</b> 2003	<b>GP</b> 41	<b>GS</b> 14	<b>AB</b> 31	<b>R</b> 15	<b>H</b> 11	<b>2B</b> 0	<b>3B</b> 0	<b>HR</b> 0	<b>RBI</b> 1	<b>Avg.</b> .355	<b>SB-A</b> 13-16	<b>BB</b> 3	<b>SO</b> 9	<b>PO</b> 6	<b>A</b> 0	<b>E Pct.</b> 0 1.000
-	And I	(6).6		7	Ne	99	IN		ite	M	Q					#20

6-2 • Sophomore • R/R • Pitcher McKees Rocks, Pa. (Sto-Rox H.S.)

A talented pitcher who is working hard on her game ... Has improved a lot since last year ... Will be counted on for solid innings in the circle.

**2003:** Saw action in 15 games, starting eight ... Pitched two complete games ... Went 2-4 on the season with an ERA of 3.53 ... Had one save ... Combined for one shutout, coming in front of her hometown fans at Pittsburgh ... Pitched 41.2 innings ... Allowed 53 hits and 32 runs — 21 earned ... Struck out 14 batters while walking 11 ... Gave up three home runs ... Had three at-bats on the season ... Didn't commit an error in 16 chances in the field ... Named to the BIG EAST Academic All-Star team.

**High School:** One of the best pitchers in recent western Pennsylvania history ... Lettered four times for Coach Bill Palermo ... Was valedictorian of her class with a perfect 4.0 GPA ... Was twice named the *Pittsburgh Tribune-Review's* South & West Softball Player of the Year ... Went 71-14 with a 0.58 ERA in 503 career innings ... Also had a school-record 780 strikeouts, 26 no-hitters and 51 shutouts ... A four-time member of the *Pittsburgh Post-Gazette* Section 3A All-Star Team and All-Western Area Team ... Named to the *Pittsburgh Post-Gazette* Fabulous Ten Team three times ... Named the *Post-Gazette's* Western Area Player of the Year as a senior.

#### **Career Highs**

AB: 1 (three times)
IP: 7.0 vs. San Jose State (3/21/03)
SO: 4 vs. Hartford (3/22/03)
WP: 2 (twice)
PO: 1 vs. St. Bonaventure (3/21/03)
A: 3 vs. Liberty (3/2/03)

E T

**Personal:** Megan Anne Stone ... Born February 12, 1984 in Pittsburgh, PA ... Daughter of Blaine and Dreda Stone ... Majoring in physical education.

					Me	gan's	i Cai	reei	s Sta	tist	ics					
Year ERA	W-L	APP	GS	CG	SV	IP	Н	R	ER	BB	SO	2B	3B	HR	WP	HBP
2003 3.53	2-4	15	8	2	1	41.2	53	32	21	11	14	12	2	3	6	0



Theresa Walsh

4-9 • Sophomore • L/R • Outfield Binghampton, N.Y. (Susquehanna Valley H.S.)

A role player a year ago who will be challenging for the starting left field spot this year ... Had an outstanding fall season ... A quick player ... Has good bat control ... Is very aggressive in the outfield.

**2003:** Spent most of her time as a pinch runner, but also contributed in the outfield ... Played in 26 games, starting three ... Had 10 at-bats, recording one hit ... Scored five runs ... Drew a walk ... Had four putouts from her left field position ... Scored runs against UNC Wilmington, St. Bonaventure, Radford, Pittsburgh and Rutgers

... Recorded her lone hit of the season against Santa Clara ... Had two at-bats against Santa Clara, Arizona State and North Carolina ... Started all three of those games ... Played in eight BIG EAST games, scoring two runs.

**High School:** Lettered four times at Susquehanna Valley High School for Coach Dale Cook ... A three-time all-state selection ... Made the fifth team once and the third team twice ... Was also a

#### **Career Highs**

**AB:** 2 (three times) **R:** 1 (five times) **H:** 1 vs. Santa Clara (3/7/03) **BB:** 1 vs. Arizona State (3/7/03) three-time all-conference selection ... Named all-division once ... Helped lead her team to two STAC and sectional championships ... Also helped her team win three division titles ... Team also took a runner-up finish in the state one year ... Was a two-time offensive player of the year selection ... Named captain her

senior year ... Also lettered in soccer four times ... Was named alldivision two consecutive years ... Led her team in assists and goals her senior year ... Also lettered in both volleyball and basketball.

**Personal:** Theresa Lynn Walsh ... Born August 7, 1984 in Binghamton, NY ... Daughter of Linda and Larry Walsh ... Has two sisters, Laura Lee and Marietta ... Majoring in mathematics.

Year         GP         GS         AB         R         H         2B         3B         HR         RBI         Avg.         SB-A         BB         SO         PO         A         E         Pct.           2003         26         3         10         5         1         0         0         0         100         0-1         1         4         4         0         0         1000							Ther	esa'	's Ca	reer	Stat	istic	5					
	<b>Year</b> 2003	<b>GP</b> 26	GS 3	<b>AB</b> 10	<b>R</b> 5	<b>H</b> 1	<b>2B</b>	<b>3B</b>	HR 0	<b>RBI</b>	<b>Avg.</b> .100	<b>SB-A</b> 0-1	<b>BB</b>	<b>SO</b> 4	<b>PO</b> 4	A 0	<b>E</b> 0	<b>Pct.</b> 1.000

## The Sophomores in Action



Crystal Beach



Kelly Brown



Katie Maynard



Caitlin Murphy



Callie Rhodes



Megan Stone



Theresa Walsh

18



h



5-1 • Freshman • R/R • Second Base Salem, Va. (Salem H.S.)

Has worked very hard to improve since making the team as a walk-on ... A great person ... A solid fundamental player ... Can be a solid role player for the Hokies ... Will work at second base, but will likely be used mostly as a pinch runner ... A local kid ... Can be counted on for great effort.

**High School:** Lettered four times at Salem High School for Coach James Wright ... Was captain of her team as a junior and senior ... Named all-district all four years ... Was named second-team all-region as a freshman and sophomore ... Was second-team All-Timesland by *The Roanoke Times* as a freshman ... Was twice named Athlete of the Week.

**Personal:** Allyson Elaine Campbell ... Born September 5, 1985 in Roanoke, VA ... Daughter of Ron and Yvonne Reynolds and Richard Campbell ... Has two sisters, Deidre and Sarah, and two brothers, Wes and Brad ... Mother attended Virginia Tech ... Majoring in biology.

Get to Know Allyson

- In my spare time I like to: get outdoors, go out with friends, or just relax.
- The biggest influence in my life has been: my step dad, who introduced softball to me.
- The perfect day off for me would include: no stress, no worries and no work.

My favorite movie is: Dirty Dancing.

My favorite vacation spot is: the beach.

My favorite athlete is: Derek Jeter.

The movie title that best describes me is: "Rudy."

I'd like to switch places for a day with: Jennifer Aniston

The best advice I've ever been given is: "pain is only temporary, pride is forever."



A junior college transfer who can help out the Hokies in many ways ... Will play third base, pitch and could even play shortstop, if needed ... Will also provide a good bat in the lineup ... Had to sit out the fall because of transfer rules, so she's still looking for game experience at this level ... Makes good adjustments on the fly ... Will be the starter at third base ... A fiery competitor ... Can hit for power ... Will be counted on for solid defense to help back up a young pitching staff ... Will also be counted on for solid innings in the pitcher's circle.

#### **Get to Know Ciara**

Favorite class: physics

The biggest influence in my life has been: my best friend, Joanna Judy.

My favorite movie is: each season of Friends on DVD and Maverick. Pre-game ritual: drink coffee (don't tell the coaches!)

My favorite athlete is: Dan Wilson. Go Mariners!

My favorite vacation spot is: any place with tons of sun and no wind. My favorite sports team is: the Seattle Mariners, of course. FCCJ: Attended Florida Community College at Jacksonville for two years, where she was coached by Jami Friedman ... Was named first-team All Mid-Florida Conference as an at-large pick ... Was named second-team all-state and was named to the all-tournament team at the state tournament ... Batted .396 her final season with 57 hits, 10 doubles, nine home runs and 46 RBI ... Had a slugging percentage of .653 in 144 at-bats ... On the mound, went 16-9 with an ERA of 0.42 ... Gave up 37 runs — nine earned — in 148.2 innings pitched ... Struck out 99 batters as her team went 37-18 on the season ... Was voted MVP of her team ... Was the co-winner of the academic award given to the softball team ... Won the Presidential Award, given to the student-athlete at FCCJ for athletic, academic and community service excellence ... Carried a 4.0 GPA at FCCJ in chemical engineering.

**High School:** Lettered four times at Snohomish High School ... Also played volleyball two years.

**Personal:** Ciara Michelle Chaffee ... Born November 8, 1982 in Everett, WA ... Daughter of Ron and Cheryl Chaffee ... Has four brothers, Corey, Jared, Joel and Jason ... Majoring in ocean/ aerospace engineering.



Stephanie Derry

5-8 • Freshman • R/R • Catcher Columbia, Md. (Wilde Lake H.S.)

A walk-on who will help out with the pitching staff ... Primary role will be as the bullpen catcher ... Gives the large pitching staff an opportunity to throw a lot ... Needs to gain experience on this level ... Will get better with more reps.

**High School:** Lettered four times at Wilde Lake High School for Coach R.J. Windows ... Was first-team all-Howard County as a sophomore and a senior ... Was Offensive Player of the Year as a senior ... Also lettered in field hockey twice ... Lettered once in basketball.

**Personal:** Stephanie Ann Derry ... Born June 25, 1985 in Columbia, MD ... Daughter of John and Ellen Derry ... Has one brother, Christopher ... Majoring in biology.

#### Get to Know Stephanie

Favorite class: Biology

The biggest influence in my life has been: my father My favorite movie is: too tough to choose, either A League of

Their Own, A Night at the Roxbury or Pretty Woman When I was little, I wanted to be: Dr. Barbie

My favorite vacation spot is: Myrtle Beach, S.C.

The best advice I've ever been given is: "as long as you sleep every night, you dream every night. Dreams change and with them, people change. And that's okay."



20

Jackie Fernandez



5-3 • Sophomore • R/R • Catcher Audubon, Pa. (Audubon H.S.)

Joins the varsity team after playing with the Tech club team as a freshman ... Has been great to work with ... Has accepted her role as a bullpen catcher ... Works well with the large pitching staff ... Has a great work ethic ... Will only get better with more experience at this level.

**High School:** Lettered once at Methacton High School for Coach Cathy Miller ... Was second-team all-district as a designated hitter.

**Personal:** Jacqueline Marie Fernandez ... Born May 27, 1984 in Atlanta, GA ... Daughter of Jan and Joe Fernandez ... Has one sister, Michelle, and one brother, Robbie ... Mother attended Virginia Tech ... Majoring in communications.

2004 Virginia Tech Softball

#### **Get to Know Jackie**

My favorite movie is: Ice Age.

If I were an animal, I'd be a: monkey.

I'd like to take a softball road trip to: Jamaica.

- The movie title that best describes me: Midnight in the Garden of Good and Evil
- The best advice I've ever been given is: "you live, you learn, you move on."

When my softball days are over: I plan on getting double knee replacement with my best friend.



Karie Morrison

5-6 • Freshman • R/R • Pitcher Great Falls, Va. (Parkview H.S.)

A talented pitcher with a lot of potential ... Needs to gain experience on the college level ... Is throwing the ball harder now than she did in high school, thanks to Tech's strength & conditioning program ... Needs to find consistency early to be successful.

**High School:** Lettered four times at Parkview High School for Coach Beth Walker ... Named the Coaches' AA State Player of the year as a senior ... Was all-district and all-region all four years ... Named first-team all-state as a junior and senior ... Was named to *The Washington Post* All-Met team three times ... Named the *Post's* All-Met Player of the Year as a senior ... Threw a Virginia-record 110 consecutive scoreless innings as a senior ... Holds school records in career victories and strikeouts ... Pitched Park View's only four perfect games in school history ... Had eight no-hitters ... Led her team to a state AA title as a junior and a runner-up finish as a senior ... Won over 60 games in high school.

**Personal:** Karie Nicole Morrison ... Born April 30, 1985 in Fairfax, VA ... Daughter of Karl and Janet Morrison ... Has one brother, Kevin ... Majoring in early childhood education.

#### Get to Know Karie

Favorite class: surprisingly biology
In my spare time I like to: take pictures and hang out with friends.
The biggest influence in my life has been: my family.
The perfect day off for me would include: getting to sleep in and laying on the beach all day!

My favorite movie is: "Meet the Parents."

My favorite athlete is: Cal Ripken, Jr.

When I was little, I wanted to be: a teacher.

If I were an animal, I'd be a: koala bear.

I'd like to switch places for a day with: Julia Roberts.

I'd like to take a softball road trip to: Hawaii.

The movie title that best describes me: "Legally Blonde," unfortunately.

The best advice I've ever been given is: "to live each day like it's your last, because one day it will."



tshley yeager

5-6 • Freshman • L/R • Shortstop Gilbert, Ariz. (Gilbert H.S.)

Will be Tech's starting shortstop as a true freshman ... Is working hard to improve her range ... Is very good when the ball is hit to her and to her glove side, but is working on when the ball is hit to her throwing side ... Has great potential ... Provides the Hokies with a

#### Get to Know Ashley

If I could have dinner with any three people in history, they'd be: Alex Rodriguez, Angelina Jolie and Jack Black.
The biggest influence in my life has been: my mother.
Pre-game ritual: Listen to "Another One Bites the Dust" and focus
If I could be a character in a book, I'd be: Charlotte, the spider, in Charlotte's Web.

I'd like to take a softball road trip to: Greece. If I could play another sport, it would be: ice hockey. The movie title that best describes me: Lil' Rascals. left-hander in the lineup who can swing away ... Can hit for power ... Can also swing for average ... Has a nice swing ... Will only get better as she gets more experience at the college level ... Will be a key player this year.

**High School:** Lettered three times at Gilbert High School for Coaches Beverly Plump (sophomore and junior years) and Aaron Van Brieson (senior year) ... Was MVP of her squad as a sophomore and junior ... Was second-team all-state as a senior ... Named to the allregion team all three seasons ... Lettered twice in track ... Was the regional champ in the 300 and 4X4 as a sophomore and junior ... Was a member of the National Honor Society ... Played her summer ball for the club team A2 L'il Saints ... Picked the Hokies over Arkansas and Oklahoma State.

**Personal:** Ashley Joanne Yeager ... Born September 1, 1985 in Gilbert, AZ ... Daughter of Scott and Cathy Yeager ... Has one brother, Dustin, and one sister, Brooke ... Majoring in human nutrition, foods and exercise.



## Boston College Eagles

Erin Mackey

Nickname: Colors: Home Field: Conference: Head Coach: 2003 Record: Softball SID: SID Phone:	Lisa Cascio 617-552-0524
SID Email:	



#### New Brunswick, N.J. Location:

LUCATION New Drunswick, N.J.	
Nickname: Scarlet Knights	
Color: Scarlet	
Home Field: Rutgers Softball Complex	
Conference: BIG EAST	
Head Coach: Pat Willis	
2003 Record: 26-23; 8-12	
Softball SID:Nick Tarnowski	
SID Phone: 732-445-4200	
SID Email: ntarnowski@scarletknights.com	



## **Connecticut Huskies**



## Notre Dame Fighting Irish

Location:	South Bend, Ind.
Nickname:	Fighting Irish
Colors:	Gold and Blue
Home Field:	Ivy Field
Conference:	BIG EAST
Head Coach:	Deanna Gumpf
2003 Record:	38-17; 14-3
Softball SID:	. Alan Wasielewski
SID Phone:	219-631-7516
SID Email: Wasi	elewski.3@nd.edu



## Pittsburgh Panthers

<sup>-</sup>rancesca DiMaria

	-
Location:	Pittsburgh, Pa.
Nickname:	Panthers
Colors:	Blue and Gold
Home Field:	Lind Field
Conference:	BIG EAST
Head Coach:	Michelle Phalen
2003 Record:	24-31; 7-13
Softball SID:	Brad Cuprik
SID Phone:	412-648-1018
SID Email: bcuprike	@athletics.pitt.edu



PETTSBU


### **Providence Friars**

Location:	Providence, R.I.
Nickname:	Friars
Colors:	Black and White
Home Field:	Raymond Field
Conference:	BIG EAST
Head Coach:	Dana Fulmer
2003 Record:	20-24; 4-16
Softball SID:	Jorge Rocha
SID Phone:	401-865-2201
SID Email: jrocha	a@providence.edu
and a second sec	



## Rutgers Scarlet Knights

5	St. John's <b>R</b> i	ed	Stor	n
Location: Nickname:	Jamaica, N.Y. Red Storm Red and White	gerald	0	
Colors:	Red and White	Fitz	00	1





## Seton Hall Pirates



### Syracuse Orangewomen

-	
Location:	Syracuse, N.Y.
Nickname:	Orangewomen
Color:	Orange
Home Field:	SB Stadium at Skytop
Conference:	BIG EAST
Head Coach:	Mary Jo Firnbach
2003 Record:	17-25; 7-13
Softball SID:	Brian Gunning
SID Phone:	315-443-2608
SID Email:	bcgunnin@syr.edu



## Villanova Wildcats

Nickname:	Villanova, Pa. Wildcats Blue and White
Home Field:	Villanova SB Field
Head Coach:	Maria DiBernardi 
Softball SID:	Chris Graziano 610-519-6460 raziano@villanova.edu









atie Flynn

#### ETSU Buccaneers

Fiffany McVa

Katie Jaworski

auren Hahn

Location: Johnson City, Tenn. Nickname: Buccaneers
Colors: Navy Blue and Old Gold
Home Field: Metro-Kiwanis Park
Conference: Southern
Head Coach: Amy Fuller
2003 Record:
Softball SID: Luke LeNoble
SID Phone: 423-439-5612



110055

### James Madison Dukes

Location:	Harrisonburg, Va.
Nickname:	Dukes
Colors:	Purple and Gold
Home Field:	. JMU Softball Field
Conference:	Colonial
Head Coach:	Katie Flynn
2003 Record:	
Softball SID:	David Biancamano
SID Phone:	540-568-6154

### Liberty Flames

	Lynchburg, Va. Flames
Colors:	Red, White and Blue
Home Field:	Liberty Softball Field
Conference:	Big South
Head Coach:	Paul Wetmore
2003 Record:	28-35
Softball SID:	Todd Wetmore
SID Phone:	804-582-2292



LIBERTY

### **Radford Highlanders**

Smith

Ashley

Location:	Radford, Va.
Nickname:	Highlanders
Colors:	Red and White
Home Field:	Dedmon Center Field
Conference:	Big South
Head Coach:	Amy Kvilhaug
2003 Record:	17-36
Softball SID:	Brian Stanley
SID Phone:	540-831-5211



### Virginia Cavaliers

Location:	. Charlottesville, Va.
Nickname:	Cavaliers
Colors:	Navy and Orange
Home Field:	The Park
Conference:	Atlantic Coast
Head Coach:	Cheryl Sprangel
2003 Record:	
Softball SID:	Bill Hurd
SID Phone:	804-982-5500

#### tesville, Va. . Cavaliers and Orange ... The Park antic Coast V Sprangel





## 2003 Review

## Despite Sub-Par Record, Several Hokies Honored For Accomplishments

After posting a 42-18 record in 2002, the Virginia Tech softball team couldn't find the magic again in 2003, struggling to a 21-29 overall mark and failing to make the BIG EAST Conference Tournament.


Although several individuals shined, the overall team mark was a disappointment to all involved with the program.

The season started in good fashion as the Hokies rolled to a 9-3 win over Boston and a 2-0 win over UNC Wilmington at the Triangle Classic in Raleigh. After the rest of the tournament was rained out, Tech headed to Chattanooga, Tenn., for the Sonic Challenge. Weather forced the shortening of that tournament as well, but Tech did pick up a 6-5 win over Ball State before dropping a 6-4 decision to the host Tennessee-Chattanooga squad.

Freshman Kelly Brown, senior Carmen Farmer and junior Shanel Garofalo were all named to the Sonic Challenge all-tournament team.

The loss to UT-C started a chain of bad luck and disappointing losses as the Hokies started their spring break trip in Plant City, Fla., for the Strawberry Festival. The Hokies played tough and hard in the Sunshine State, but lost all four games. Tech then headed out west to participate in the National Invitational Softball Tournament in Sunnyvale, Calif.

The Hokies had several chances to win games in California, playing Sacramento State and San Jose State tough, but the luck



Carmen Farmer wrapped up her outstanding Virginia Tech career by hitting .271 as a senior with 25 RBI and earning BIG EAST Academic All-Star honors.

24

was no better there as the Hokies went 0-5, ending the road trip 0-9.

Sarah Prosise was named to the N.I.S.T.'s all-tournament team for her play in the event. The sophomore was one of the leading hitters for the Hokies as they faced a tough five-game stretch. She hit .357, going 5-for-14 with a run scored and an RBI. She also had four putouts from right field, and even played center field in the Hokies' final game against Georgia Tech.

The trip back to the commonwealth did Tech good, as it ended a 10-game losing streak with a thorough 10-2 win over James Madison on the road. Both Megan Evans and Garofalo hit two home runs in the opener as Tech split a pair of games with the Dukes.

The Hokie Fastpitch Club Classic in Salem, Va., was the next stop for the Hokies, where St. Bonaventure, Coastal Carolina, Georgia State, North Carolina and Texas Tech all came into town. The Hokies opened the tournament with a 9-7 win over the Bonnies before dropping one-run decisions to Georgia State and UNC.

After a loss to open the Hokie Round Robin at home, Tech reeled off a season-high six-game winning streak. It opened with a 9-0, fiveinning win over Youngstown State in which Katie Maynard notched 11 strikeouts. Easy wins over Lehigh, Hartford and Marist wrapped up the Round Robin, sending Tech into the meat of its schedule on a roll.

Big hitting led the Hokies to a sweep of Radford, but the bats fell silent in the first game of a conference doubleheader against Syracuse. In the second game, the Hokies erupted for nine runs, ending the game in six innings.

To start the month of April, Maynard and Rachel Pacheco combined to no-hit Liberty on the road, but the Hokies still lost 1-0. In the second game, Megan Evans hit two home runs as the Hokies rolled to a 10-3 win.

At Seton Hall, The Hokies dropped the first game of a doubleheader, but Evans broke the single-season home run record with two bombs. Garofalo hit a game-sealing homer in the second game to lift the Hokies to a 6-3 win.

The Hokies couldn't get it going consistently, splitting three of the next five doubleheaders before heading to Bristol, Tenn., for their annual battle with the Tennessee Lady Vols at the State Line Classic. The Lady Vols came in with one of the top offenses around, but Maynard dominated from the first pitch, holding UT to just two hits in recording a 1-0 shutout. Maynard earned MVP honors for her effort.

The only run of the game came in the first inning when Mindi Wylie executed a perfect squeeze play, scoring Callie Rhodes from third on the bunt.

After being swept at Villanova and splitting with Rutgers, Tech returned home to face the University of Virginia in a single game at Salem, Va. Brown led off the game with a solo home run to right field and the Hokies pounded out 11 hits en route to a 7-4 win over the Cavaliers to win the season series, 2-1.

Tech then split with Providence on Senior Day to end the season at 21-29 overall.

Despite the record, several Hokies were honored off the field for exceptional season.

Pacheco was named second-team All-BIG EAST Conference as a designated player and Brown made the All-Rookie team. Pacheco, along with Garofalo and Evans all earned first-team NFCA All-Northeast Region honors.

Brown, Pacheco and Evans went on to be named to the Virginia Sports Information Director's All-State Team.

Eleven Hokies were honored for their academic work, being named to the BIG EAST Conference's Academic All-Star team. They were: Crystal Beach, Evans, Farmer, Shannon Holberton, Kathleen Jones, Caitlin Murphy, Pacheco, Rhodes, Megan Stone, Heather Todd and Wylie.

The end of the season meant the end of three great careers as Farmer, Todd and April Ellenberger all exhausted their eligibility. Farmer will go down as one of the great players in Tech softball history. The plays she could make in the field, combined with her outstanding batting, made her a terror for opponents.

Todd had her best year as a senior, hitting .263 with a career-high five home runs. Ellenberger provided a bat with power in the lineup who also played excellent defense.

Combined, the three had a four-year record of 140-92 and advanced to two conference tournament championship games.

## **2003 Statistics**

Ov	erall Record: 21-2	29	BIG EAST Record: 6-12				Home: 10-7				Away: 5-10					Neutral: 6-12						
Hiit	Hitting Statistics																					
	Player		GP-GS	AB	R	н	2B	3B	HR	RBI	ΤВ	BB	HBP	SO	GDP	SF	SH	SB-A	PO	Α	Е	FLD%
11	GAROFALO, Shanel	.340	48-48	162	23	55	11	0	8	32	90	3	2	17	3	1	0	1-1	58	89	11	.930
8	BROWN, Kelly	.337	50-50	175	35	59	11	3	1	18	79	16	0	21	0	0	1	10-13	48	4	4	.929
24	EVANS, Megan	.327	49-49	150	19	49	8	0	11	30	90	17	1	28	2	1	1	0-0	192	20	3	.986
3	PACHECO, Rachel	.312	47-40	112	7	35	4	1	4	19	53	5	1	23	1	2	1	0-0	5	49	3	.947
4	MURPHY, Caitlin	.300	37-31	80	1	24	4	0	0	8	28	5	2	9	0	0	4	0-1	51	48	5	.952
12	WYLIE, Mindi	.282	50-50	142	19	40	4	0	2	15	50	21	3	29	0	1	9	0-0	339	13	6	.983
6	FARMER, Carmen	.271	50-50	155	25	42	7	3	3	25	64	18	1	27	1	0	2	9-9	86	104	15	.927
16	TODD, Heather	.263	39-35	95	9	25	8	0	5	18	48	11	0	28	0	1	1	1-1	37	2	1	.975
18	PROSISE, Sarah	.212	48-44	132	18	28	5	1	3	12	44	3	1	28	0	0	2	4-4	50	8	5	.921
	JONES, Kathleen	.160	34-29	75	11	12	3	2	0	5	19	13	2	20	0	0	3	0-0	34	25	12	.831
	RHODES, Callie	.355	41-14	31	15	11	0	0	0	1	11	3	0	9	0	0	1	13-16	6	0	0	1.000
19	ELLENBERGER, April	.138	21-12	29	1	4	2	0	0	0	6	5	2	12	1	0	1	0-0	62	6	1	.986
22	WALSH, Theresa	.100	26-3	10	5	1	0	0	0	0	1	1	0	4	0	0	0	0-1	4	0	0	1.000
21	BASS, Katie	.000	1-1	3	0	0	0	0	0	0	0	0	0	0	0	0	0	0-0	0	0	0	.000
20	STONE, Megan	.000	15-8	3	0	0	0	0	0	0	0	0	0	1	0	0	0	0-0	1	15	0	1.000
15	HOLBERTON, Shannor	n .000	7-0	2	0	0	0	0	0	0	0	1	0	1	0	0	0	0-0	1	0	0	1.000
7	MAYNARD, Katie	.000	33-25	1	0	0	0	0	0	0	0	0	0	0	0	0	0	0-0	3	32	2	.946
17	BEACH, Crystal	.000	34-0	1	16	0	0	0	0	0	0	0	0	1	0	0	0	2-2	0	0	0	.000
	TEAM TOTALS	.284	50-50	1358	204	385	67	10	37	183	583	122	15	258	8	6	26	40-48	977	415	68	.953
	OPPONENTS	.272	50-50	1310	209	356	72	7	33	173	541	131	16	239	4	5	38	27-40	997	411	51	.965
Pit	tching Statis	tic	5																			
		ERA	W-L A	<b>APP</b>	GS	CG	зно	sv		IP	н	R	ER	BB	SO	2B	3B	HR B	AVG.	WP	HE	BP BK
7	-	3.00	11-12	33	25	12	3	1	1	56.1	149	85	67	74	167	22	0	18	.247	12	-	10 0
3	PACHECO, Rachel	3.45	8-13	32	17	8	1	0	1	27.2	154	92	63	46	58	38	5	12	.289	7		6 1
20	,	3.53	2-4	15	8	2	0	1		41.2	53	32		11	14	12	2	3	.305	6		0 0
	TEAM TOTALS	3.25	21-29	50	50	22	5	2	3	25.2	356	209	151	131	239	72	7	33	.272	25		16 1

 TEAM TOTALS
 3.25
 21-29
 50
 50
 22
 5
 2
 325.2
 356
 209
 151
 131
 239
 72
 7
 33
 .272
 25
 16
 1

 OPPONENTS
 3.52
 29-21
 50
 50
 24
 6
 5
 332.1
 385
 204
 167
 122
 258
 67
 10
 37
 .284
 25
 15
 0

PB - Team (9), EVANS 7, ELLENBERGER 2, Opp (3). SBA/ATT - EVANS (21-29), MAYNARD (15-19), PACHECO (10-16), ELLENBERGER (6-10), STONE (2-5).

Hitting minimums - 50% of Games, 1.0 AB/Game; Pitching minimums - 1 0% of Games, 1.0 IP/Game

2003 SOFTBALL RESULTS											
Date	•	Opponent	W/L	Score	Date	Opponent	W/L	Score	Date Opponent	W/L	Score
Feb.	14	vs. Boston 1	W	8-3	2	21 YOUNGSTOWN S	ST. 6 W	9-0 (5)	19 at Pittsburgh *	W	6-0
	14	vs. UNC Wilmington <sup>1</sup>	W	2-0	2	2 LEHIGH 6	W	7-1	19 at Pittsburgh *	L	2-4
	23	vs. Ball State 2	W	6-5	2	2 HARTFORD 6	W	11-1 (5)	23 vs. Tennessee 7	W	1-0
	23	vs. Chattanooga <sup>2</sup>	L	4-6	2	23 MARIST 6	W	8-5	26 at Villanova *	L	7-10
	28	Oakland (Mich.) 3	L	4-6	2	25 RADFORD	W	4-2	26 at Villanova *	L	1-6
Mar.	1	vs. Central Michigan <sup>3</sup>	L	1-3	2	25 RADFORD	W	6-5	27 at Rutgers *	W	5-4
	1	vs. Western Michigan 3	L	1-5	2	9 SYRACUSE *	L	1-4	27 at Rutgers *	L	7-10
	2	vs. #16 South Carolina	<sup>3</sup> L	4-8	2	9 SYRACUSE *	W	1-9 (6)	29 vs. Virginia 8	W	7-4
	7	vs. #10 Arizona State 3	L	3-8	Apr.	2 at Liberty	L	0-1	May 4 PROVIDENCE *	L	1-5
	7	vs. Santa Clara 4	L	2-9		2 at Liberty	W	10-3	4 PROVIDENCE *	W	4-1
	8	vs. Sacramento State 4	L	5-7		5 at Seton Hall *	L	0-1			
	8	vs. San Jose State 4	L	0-2		5 at Seton Hall *	W	6-3	<sup>1</sup> Triangle Classic at Raleigh, N	. <i>C</i> .	
	9	vs. Georgia Tech 4	L	0-6		6 at St. John's *	L	0-2	<sup>2</sup> Sonic Challenge at Chattanoo	oga, Ten	n.
	12	at James Madison	W	10-2		6 at St. John's *	L	1-3	<sup>3</sup> Strawberry Festival at Plant C	City, Fla.	
	12	at James Madison	L	4-7	1	2 CONNECTICUT *	W	4-0	<sup>4</sup> N.I.S.T. @ Sunnyvale, Calif.	-	
	14	vs. St. Bonaventure 5	W	9-7	-	2 CONNECTICUT *	L	2-5	<sup>5</sup> Hokie Fastpitch Club Classic	at Salerr	n, Va.
	14	vs. Coastal Carolina 5	L	1-5	1	3 BOSTON COLLEG	GE* L	2-4	<sup>6</sup> Hokie Round Robin at Blacks	burg, Va	
	15	vs. Georgia State ⁵	L	2-3	-	3 BOSTON COLLEG	GE* L	0-9 (5)	<sup>7</sup> State Line Classic at Bristol, 7	Tenn.	
	15	vs. North Carolina ⁵	L	3-4	-	7 VIRGINIA	W		<sup>8</sup> at Salem, Va.		
	21	ST. BONAVENTURE <sup>6</sup>	L	3-4		7 VIRGINIA*	L	5-10 (6)	* denotes BIG EAST game		

## The Record Book

## Team Records

#### Team Season Records

Most games played: 70 (1999) Most games won: 54 (1999) Most games lost: 32 (1996 & 1997) Most home wins: 20 (2000) Most road wins: 15 (1999) Most neutral site wins: 24 (1999)

#### **Team Hitting**

At-bats Game: 42, at Charlotte (2/24/02) Season: 1,792 (1999) Runs Game: 19, vs. St. Louis (2/28/98) Season: 302 (1998) Hits Game: 23, vs. Radford (3/30/02) Season: 495 (1998) Doubles Game: 7, vs. James Madison (4/10/02) Season: 96 (2002) Triples Game: 3, vs. Hampton (4/17/96) & at East Tennessee State (4/25/02) Season: 19 (1997) Home Runs Game: 4, three times Season: 44 (2002) Runs Batted In Game: 18, vs. St. Louis (2/28/98) Season: 258 (2002) **Total Bases** Game: 31, vs. Radford (3/30/02) Season: 737 (2002) **Batting Average** Season: .297 (2002) Slugging Average Season: .403 (1998) Sacrifice Flies Game: 2, on numerous occasions Season: 11 (1999 & 2001) Sacrifice Bunts Game: 5, vs. Liberty (2/23/01) Season: 67 (1998) Strikeouts Game: 17, vs. Massachusetts (5/2/99) & vs. Southern Miss (2/17/01) Season: 328 (1999) Walks Game: 11, vs. Fordham (4/5/98) Season: 154 (1998) Stolen Bases Game: 5, vs. Hampton (4/17/96) Season: 48 (1996)

#### **Team Fielding**

Putouts Game: 33, vs. Liberty (2/23/01) Season: 1,433 (1999) Assists Game: 20, vs. St. Bonaventure (3/31/96) & vs. Cornell (3/18/96) Season: 628 (1998) Chances Game: 52, vs. Liberty (2/23/01) Season: 2,039 (1999) Errors Game: 7, on four occasions Season: 139 (1997-most); 52 (2002-least) Fielding Percentage Season: .971 (2000 & 2002) Double Plays Game: 3, vs. La Salle (4/27/96) & vs. Liberty (2/23/01) Season: 23 (2001) Team Pitching Innings Pitched Game: 11.0, vs. Liberty (2/23/01) Season: 477.2 (1999) Complete Games Season: 58 (1999) Strikeouts Game: 18, vs. Youngstown St. (2/18/00) Season: 499 (1999) Walks Game: 9, on three occasions Season: 166 (1999) Fewest: 102 (1997) Hits Allowed Game: 18, vs. Tennessee (4/30/97) & vs. UMass-Lowell (3/16/96) Fewest: 0, on 14 occasions (see page 31) Season: 493 (1998) Fewest: 282 (1999) Runs Allowed Game: 18, vs. North Carolina (3/3/96) Season: 296 (1997) Fewest: 104 (1999) Home Runs Allowed Game: 4, at Notre Dame (4/20/02) Season: 22 (2002) Earned Run Average Season: 1.03 (1999) Saves Season: 2 (5 different seasons) Shutouts Season: 33 (1999) Hit By Pitch Game: 4, vs. Akron (2/20/98) Season: 23 (1996) Pick-offs

## Largest Scoring Margins

Largest Win: 16 runs, vs. St. Louis (19-3), 2/28/98 Largest Conference Win: 13 runs, vs. St. Bonaventure (13-0) 4/12/98 Largest Loss: 17 runs, vs. North Carolina (18-1), 3/3/96 & vs. Tennessee (17-0), 4/30/97 Largest Conference Loss: 16 runs, vs. Massachusetts (16-0), 4/6/96

## Individual Records

#### Individual Batting Games Played Season: 70, C. Crowell & L. Flowers (1999) Career: 252, Bronwyn Blair (1998-01) At Bats Game: 6, Bronwyn Blair vs. Brown (4/2/99) & vs. Oregon (3/10/01) Season: 223, Bronwyn Blair (1999) Career: 842, Bronwyn Blair (1998-01) Runs Scored Game: 4, Shanel Garofalo vs. Radford (3/30/02) Season: 49, Carmen Farmer (2002) Career: 151, Bronwyn Blair (1998-01) Hits Game: 5, Shanel Garofalo vs. Radford (3/30/02) Season: 72, Kara Krumhardt (1999) Career: 254, Michelle Meadows (1997-00) Doubles Game: 3, Shannon Crowder vs. Fordham (3/24/96) & Carmen Farmer vs. UNCG (2/19/00) Season: 18, Kara Krumhardt (1999) Career: 48, Michelle Meadows (1997-00) Triples Game: 2, Courtney Brinkman at East Tennessee State (4/25/02) Season: 8, Melissa Sanderson (1996) Career: 12, Bronwyn Blair (1998-01) Home Runs Game: 2, on many occasions Season: 11, Megan Evans (2003) Career: 21, Ali Verbage (1998-01) **Total Bases** Game: 9, C. Crowell vs. Charlotte (2/19/00) & A. Voorhees vs. UConn (3/3/01) Season: 119, Kara Krumhardt (1999) Career: 357, Michelle Meadows (1997-00) Runs Batted In Game: 7, Jennifer McKibben (4/5/98) Season: 48, Ali Verbage (1998) Career: 131, Michelle Meadows (1997-00) Batting Average (min. 50/150 at bats) Season: .376, Michelle Meadows (1997 Career: .347, Michelle Meadows (1997-00) Slugging Season: .600, Megan Evans (2003) Career: .579, Megan Evans (2002-) Hitting Streak 16 games, Kara Krumhardt (3/31/99-4/21/99) Walks Game: 4, Megan Evans vs. St. John's (4/27/02) Season: 29, Michelle Meadows (1998) Career: 91, Michelle Meadows (1997-00) Sacrifice Flies Game: 2, on many occasions

Season: 3, Ali Verbage (1999) Career: 5, Ali Verbage (1998-01) & Shanel Garofalo (2001-)

3.18

#### Streaks and Productivity

#### Longest Hitting Streaks:

1.	Kara Krumhardt, 1999	16
2.	Bronwyn Blair, 2000	15
3.	Michelle Meadows, 1997	12
	Michelle Meadows, 2000	12
	Mindi Wylie, 2002	12
	Kelly Brown, 2003	12
7.	Amy Voorhees, 2002	11
8.	Four players	10

#### Most Career Multi-Hit Games: 1. Michelle Meadows (1997-2000) ...... 69

Game: 2, three times

Season: 5 (2002)

- Bronwyn Blair (1998-2001) ..... 67 2 3. Kara Krumhardt (1997-2000) ...... 65 4. Carmen Farmer (2000-2003) ..... 51 5. Clarisa Crowell (1999-2002) ...... 49 Most Career Multi-RBI Games: 1. Ali Verbage (1998-2001) ...... 30 Kara Krumhardt (1997-2000) ...... 30 3.
  - Clarisa Crowell (1999-2002) ...... 27
  - 4. Michelle Meadows (1997-2000) ...... 26



Sacrifice Bunts Individual Pitching Game: 3, B. Drombetta vs. Wagner (3/22/96) & Appearances S. Wolf vs. Davis & Elkins (3/22/96) Season: 47, Michelle Johnson (1998) Season: 17, Beth Drombetta (1996) Career: 35, Kara Krumhardt (1997-00) Career: 152, Ashlee Dobbe (1999-02) Starts Hit by Pitch Season: 44, Ashlee Dobbe (1999) Game: 3, Carmen Farmer vs. Syracuse (4/2/01) Career: 132, Ashlee Dobbe (1999-02) Season: 7, Ali Verbage (1998) **Complete Games** Career: 15, Ali Verbage (1998-01) Season: 34, Ashlee Dobbe (1999) Strikeouts Career: 109, Ashlee Dobbe (1999-02) Game: 3, on many occasions Season: 58, Ali Verbage (2001) Innings Pitched Season: 283.0, Ashlee Dobbe (2002) Career: 190, Ali Verbage (1998-2001) Career: 863.2, Ashlee Dobbe (1999-02) **Stolen Bases** Game: 3, Bronwyn Blair vs. Earned Run Average (min. 25/150 IP) George Mason (3/22/00) Season: 0.92, Ashlee Dobbe (1999) Season: 18-23, Dawn Medina (1997) Career: 1.36, Ashlee Dobbe (1999-02) Career: 52-65, Bronwyn Blair (1998-01) Won-Lost Percentage (min. 8/16 decisions) Season: .784 (29-8), Ashlee Dobbe (1999) Individual Fielding Career: .722 (65-25), Clarisa Crowell (1999-02) Most Hits Allowed **Field Chances** Game: 15, Jennie Kallio vs. Tennessee (4/30/97) Game: 18, Jaime Love vs. Season: 256, Michelle Johnson (1998) Youngstown St. (2/18/00) Career: 531, Ashlee Dobbe (1999-02) Season: 485, Laura Flowers (1998) Most Runs Allowed Career: 1804, Laura Flowers (1997-00) Game: 16, Jennie Kallio vs. Tennessee (4/30/97) Putouts Season: 144, Jennie Kallio (1996) Game: 17, on three occasions Career: 245, Jennie Kallio (1996-97) Season: 461, Laura Flowers (1998) Most Home Runs Allowed Career: 1693, Laura Flowers (1997-00) Game: 2, on many occasions Assists Season: 19, Ashlee Dobbe (2002) Game: 9, Melissa Sanderson vs. UMass-Career: 32, Ashlee Dobbe (1999-02) Lowell (3/16/96) & Strikeouts vs. St. Bonaventure (3/31/96) Game: 18, Ashlee Dobbe vs. Y'town St. (2/18/00) Season: 198, Kara Krumhardt (1997) Season: 290, Ashlee Dobbe (2002) Career: 644, Kara Krumhardt (1997-00) Career: 926, Ashlee Dobbe (1999-02) Errors Walks Game: 4, on three occasions Game: 9, Christy Huber vs. Coastal Season: 34, Michelle Meadows (1997) Carolina (3/14/98) Career: 64, Carmen Farmer (2000-03) Season: 120, Ashlee Dobbe (1999) Career: 293, Ashlee Dobbe (1999-02) Bold indicates records set in 2003 TECH FRESHMAN RECORDS Games Played Walks Season: 70, Clarisa Crowell (1999) Game: 4, Megan Evans vs. St. John's (4/27/02) At Bats Season: 24, Carmen Farmer (2000) Game: 5, on many occasions Sacrifice Flies Season: 204, Clarisa Crowell (1999) Game: 1, on many occasions Season: 2, Shanel Garofalo (2001) & Runs Scored Michelle Meadows (1997) Game: 3, on many occasions Season: 42, Bronwyn Blair (1998) Sacrifice Bunts Hits Game: 3, Sarah Wolf vs. Davis & Elkins (3/22/96) Game: 4, Kelly Brown vs. JMU (3/12/03) Season: 14, Clarisa Crowell (1999) Season: 68, Ali Verbage (1998) Hit by Pitch Game: 1, on many occasions Doubles Game: 3, Carmen Farmer vs. UNCG (2/19/00) Season: 7, Ali Verbage (1998) Season: 17, Megan Evans (2002) Strikeouts Triples Game: 3, on many occasions Game: 1, on many occasions Season: 41, Megan Evans (2002) Season: 4, Michelle Meadows (1997) & Stolen Bases Christine Trunnell (1996) Game: 1, on many occasions Season: 17, Bronwyn Blair (1998) Home Runs Game: 2, Megan Evans vs. Liberty (3/27/02) & Ali Verbage vs. Akron (2/2/98) Individual Fielding Season: 9, Megan Evans (2002) Fielding Chances Total Bases Season: 418, Laura Flowers (1997) Game: 8, Megan Evans vs. Liberty (3/27/02) Putouts Season: 109, Ali Verbage (1998) Game: 17, Laura Flowers vs. **Runs Batted In** St. Bonaventure (4/6/97) Game: 6, Megan Evans vs. Liberty (3/27/02) Season: 380, Laura Flowers (1997) Season: 48, Ali Verbage (1998) Assists Batting Average (min. 50 at bats) Game: 8, Sara Rowley vs. Hampton (4/17/96) Season: .376, Michelle Meadows (1997) Season: 198, Kara Krumhardt (1997) Slugging Errors Season: .596, Ali Verbage (1998) Game: 2, on many occasions Hitting Streak Season: 34, Michelle Meadows (1997) 12 games, Michelle Meadows (1997) & Kelly Brown (2003)

1. Ashlee Dobbe vs. St. Bonaventure \* ... 5/7/00 2. Ashlee Dobbe vs. Hofstra ...... 3/10/02 No-Hitters 1. Ashlee Dobbe vs. Brown ...... 3/26/99 2. Clarisa Crowell vs. Boston College ...... 3/27/99 3. Clarisa Crowell vs. La Salle ...... 4/18/99 4. Clarisa Crowell vs. Greensboro ...... 4/21/99 5. Ashlee Dobbe vs. La Salle \* ..... 4/29/00 6. Ashlee Dobbe vs. Dayton ..... 5/11/00 7. Catherine Gilliam vs. Cornell ...... 3/2/01 8. A. Dobbe/N. Smith vs. Winthrop ...... 2/24/02 9 10. Ashlee Dobbe vs. Gardner-Webb \* ..... 3/29/02 11. Ashlee Dobbe vs. Tennessee ...... 4/17/02 12. Ashlee Dobbe vs. Pittsburgh ...... 4/21/02 13. K. Maynard/R. Pacheco vs. Liberty † ...... 4/2/03 denotes 5 inning game † denotes a loss Hit By Pitch Game: 3, by Allison Weist vs. USL (3/29/97) & Ashlee Dobbe vs. Rhode Island (4/9/00) Season: 14, Jennie Kallio (1996) Career: 20, Jennie Kallio (1996-97) Wins Season: 30, Ashlee Dobbe (2002) Career: 93, Ashlee Dobbe (1999-) Shutouts Season: 17, Ashlee Dobbe (1999) Career: 47, Ashlee Dobbe (1999-) Saves Season: 2, Heather McKenzie (1996) & Ashlee Dobbe (2001) Career: 3, Ashlee Dobbe (1999-2002) Individual Pitching **Appearances** Season: 46, Ashlee Dobbe (1999) Starts Season: 44, Ashlee Dobbe (1999) **Complete Games** Season: 34, Ashlee Dobbe (1999) **Innings Pitched** Season: 251.0, Ashlee Dobbe (1999) Earned Run Average (min. 25 IP) Season: 0.92, Ashlee Dobbe (1999) Won-Lost Percentage (min. 8 decisions) Season: .784 (29-8), Ashlee Dobbe (1999) Most Hits Allowed Season: 166, Allison Weist (1997) Most Runs Allowed Season: 104, Allison Weist (1997) Most Home Runs Allowed Season: 18, Katie Maynard (2003) Strikeouts Game: 17, Ashlee Dobbe vs. St. Bonaventure (4/24/99) Season: 289, Ashlee Dobbe (1999) Walks Season: 120, Ashlee Dobbe (1999) **Hit By Pitch** Game: 3, by Allison Weist vs. USL (3/29/97) Season: 10, Katie Maynard (2003) Wins Season: 19, Ashlee Dobbe (1999) Shutouts Season: 17, Ashlee Dobbe (1999) Saves Season: 1, 4 different players last: M. Stone & K. Maynard (2003)

**No-Hitters and Perfect Games** 

Perfect Games

## Individual Game Records

#### Most RBI in a game

7 Jennifer McKibben vs. Fordham	April 5, 1998
6 Megan Evans vs. Liberty	March 27, 2002
6 Ali Verbage vs. Fordham	April 30, 2000

#### Most home runs in a game

2.	Clarisa Crowell at Pittsburgh	April 21, 2002
2.	Clarisa Crowell vs. UNC Greensboro	February 19, 2000
2.	Megan Evans vs. Liberty	March 27, 2002
2.	Megan Evans at Liberty	April 2, 2003
2.	Megan Evans at Seton Hall	April 5, 2003
2.	Shanel Garofalo at James Madison	March 12, 2003
2.	Kara Krumhardt at La Salle	April 18, 1999
2.	Jennifer McKibben vs. Fordham Univers	sity March 24, 1997
2.	Ali Verbage vs. Fordham	April 30, 2000
2.	Ali Verbage vs. Akron	February 20, 1998
2.	Amy Voorhees vs. Akron	March 4, 2001
2.	Amy Voorhees vs. Connecticut	March 31, 2001

#### Most times hit by pitch in a game

3 Carmen Farmer vs. Syracuse	April 2, 2001
2 April Ellenberger at Liberty	April 2, 2003
2 Shanel Garofalo vs. Villanova	April 14, 2002
2 Melissa Sanderson vs. Wagner	March 22, 1996
1 several times	

#### Most innings pitched in a game

11.0 Catherine Gilliam vs. Liberty	February 23, 2001
10.0 Ashlee Dobbe vs. Connecticut	March 31, 2001
10.0 Jennie Kallio vs. St. Bonaventure	March 31, 1996
9.2 Ashlee Dobbe at Pittsburgh	April 21, 2002
9.0 4 times	-



Jennifer McKibben set a Tech softball record with seven RBI against Fordham on April 5, 1998.

#### Most hits allowed in a game

15 Jennie Kallio vs. Tennessee	April 30, 1997
14 Michelle Johnson vs. Rutgers	April 24, 1998
13 5 times	

#### Most runs allowed in a game

16 Jennie Kallio vs. Tennessee April 30, 1	997
13 Jennie Kallio vs. North Carolina March 3, 1	996
12 Michelle Johnson vs. Tennessee April 30, 1	997

#### Most earned runs allowed in a game

11	 Allison	Weist	vs. Southwe	estern Louisi	iana	March	29,	1997
9	 Jennie	Kallio	at Carson-N	lewman	Fo	ebruary	22,	1996
9	 Allison	Weist	at Marvland			March	15.	1997

#### Most walks allowed in a game

9 ...... Christy Huber at Coastal Carolina ...... March 14, 1998 8 ...... 4 times

#### Most strikeouts in a game

18 Ashlee Dobbe vs. Youngstown State	February 18, 2000
17 Ashlee Dobbe at St. Bonaventure	April 24, 1999
15 Ashlee Dobbe vs. Dayton	May 12, 2000
14 Clarisa Crowell vs. Liberty	March 24, 1999
14 Katie Maynard vs. St. Bonaventure	March 14, 2003
13 5 times	

#### Most doubles allowed in a game

5 Clarisa Crowell vs. North Carolina	March 25, 2000
5 Rachel Pacheco vs. South Carolina .	March 2, 2003
5 Allison Weist at Rhode Island	April 12, 1997
4 5 times	

#### Most triples allowed in a game

3 ...... Michelle Johnson vs. Massachusetts ...... April 18, 1998 2 ...... 13 times

#### Most home runs allowed in a game

4 Ashlee Dobbe at Notre Dame	April 20, 2002
3 Katie Maynard vs. Syracuse	March 29, 2003
2 10 times	

#### Most putouts in a game

17 Laura Flowers at St. Bonaventure	April 6, 1997
17 Jaime Love at St. Bonaventure	April 24, 1999
17 Jaime Love vs. Youngstown State	February 18, 2000
16 Cara Colbert vs. Villanova	March 8, 1997
16 Katie Mills vs. St. Bonaventure	March 31, 1996

#### Most assists in a game

9 Melissa Sanderson vs. UMass-Lowell March 16, 1996
9 Melissa Sanderson vs. St. Bonaventure March 31, 1996
8 Carmen Farmer at Liberty April 2, 2003
8 Kara Krumhardt vs. St. John's March 8, 1998
8 Sara Rowley vs. Hampton April 17, 1996

#### Most errors in a game

4 Carmen Farmer vs. Arizona State	March 7, 2003
4 Lauren Koelemay vs. Delaware	February 27, 1999
4 Lauren Koelemay at Campbell	March 5, 1998
3 9 times	

#### Most passed balls in a game

3 Bethany Bird at Georgia Tech	February 17, 1999
3 Jaime Love at Florida A&M	March 10, 1999

## **Team Game Records**

~ . ~ ~ ~ ~

1 47 4000

#### Most at bats in a game

#### Most runs scored in a game

19 vs. Saint Louis	February 28, 1998
17 vs. Brown	April 2, 1999
15 4 times	•

#### Most hits in a game

23 vs. Radford	March 30, 2002
22 vs. North Carolina A&T	April 25, 1998
19 vs. Saint Louis	February 28, 1998
18 vs. Brown	April 2, 1999
18 at James Madison	

#### Most RBI in a game

18 vs. Saint Louis	February 28, 1998
15 vs. Brown	April 2, 1999
15 vs. Radford	March 30, 2002
14 vs. North Carolina A&T	April 25, 1998

#### Most doubles in a game

7 vs. James Madison	April 10, 2002
6 at Charlotte	February 24, 2002

#### Most triples in a game

3 vs. Hampton	April 17,	1996
3 at East Tennessee St	April 25,	2002

#### Most home runs in a game

4 vs. Notre Dame	May 9,	2002
4 at Liberty	April 2,	2003
4 at Seton Hall		
3 13 times		

#### Most walks in a game

11 vs. Fordham	April 5, 1998
10 vs. Boston	Feb 14, 2003
9 vs. Virginia	April 29, 2003
8 4 times	

#### Most times hit by pitch in a game

4 vs. Villanova	April 14, 2002
4 vs. Radford	February 21, 2001
4 vs. Wagner	March 22, 1996
3 vs. Syracuse	April 2, 2001
3 at Campbell	March 5, 1998

#### Most times struck out in a game

17 vs. Southern Miss	February 17, 2001
17 at Massachusetts	May 2, 1999
16 at Massachusetts	May 2, 1999
16 vs. Massachusetts	May 3, 1998
15 twice	

#### Most stolen bases in a game

5 vs. Hampton	April 17, 1996
4 vs. North Carolina A&T	April 25, 1998
4 vs. Fordham	March 24, 1996
4 vs. Connecticut	April 12, 2003
4 at James Madison	March 12, 2003

#### Most steal attempts in a game

5 vs. Hampton	April 17, 1996
5 vs. Fordham	
4 4 times	

#### Most innings pitched in a game

11.0 vs. Liberty	February 23, 2001
10.0 vs. St. Bonaventure	March 31, 1996
10.0 vs. Connecticut	March 31, 2001
9.2 at Pittsburgh	April 21, 2002
9.0 9 times	

#### Most hits allowed in a game

18 vs. Tennessee	April 30, 1997
18 vs. UMass-Lowell	March 16, 1996
17 at Radford	April 2. 1998

#### Most runs allowed in a game

18 vs. North Carolina	March 3, 1996
17 vs. Tennessee	April 30, 1997
16 vs. Massachusetts	April 6, 1996

#### Most earned runs allowed in a game

13 vs. St. Joseph's	April 28, 1997
12 vs. North Carolina	. March 3, 1996
11 at Maryland	March 15, 1997
11 vs. Southwestern Louisiana	March 29, 1997

#### Most walks allowed in a game

9 vs. Massachusetts	April 6, 1996
9 at Coastal Carolina	March 14, 1998
9 vs. Fordham	March 24, 1996
8 5 times	

#### Most strikeouts by Tech pitchers in a game

18 vs. Youngstown State	February 18, 2000
17 at St. Bonaventure	April 24, 1999
15 vs. Dayton	May 12, 2000
14 vs. Liberty	March 24, 1999
14 vs. St. Bonaventure	March 14, 2003
13 5 times	

#### Most doubles allowed in a game

5 ..... 7 times

#### Most triples allowed

3 vs. Marshall	April 8, 19	997
3 vs. Massachusetts	April 18, 19	998
3 vs. North Carolina	March 3, 19	996

#### Most home runs allowed in a game

4 at Notre Dame	April 20, 2002
3 4 times	

#### Most putouts in a game

February 23, 2001
March 31, 1996
March 31, 2001
April 21, 2002

## Most errors in a game April 13, 1997 7 at Massachusetts April 13, 1997 7 at Campbell March 5, 1998 7 vs. Arizona State March 7, 2003 7 at Dayton March 30, 1996

## **Single-Season Leaders**

#### HITTING

#### Games Played

70 Clarisa Crowell	1999
70 Laura Flowers	1999
69 Michelle Meadows	1999
68 Kara Krumhardt	1999
67 Bronwyn Blair	1999

#### Batting Average (min. 100 at bats)

.376	Michelle Meadows	1997
.372	Ali Verbage	1998
.367	Clarisa Crowell	2002
.360	Melissa Sanderson	1996
.358	Jennifer McKibben	1997

#### At-Bats

223 Bronwyn Blair	1999
210 Kara Krumhardt	1999
210 Bronwyn Blair	2000
206 Bronwyn Blair	2001
204 Clarisa Crowell	1999

#### **Runs Scored**

49 Carmen Farmer	2002
44 Bronwyn Blair	2000
42 Bronwyn Blair	1998
39 Ali Verbage	1998
37 Kara Krumhardt	1999

#### Hits

72 Kara Krumhardt	1999
68 Ali Verbage	1998
67 Michelle Meadows	1999
67 Bronwyn Blair	1998
65 Bronwyn Blair	2000
65 Carmen Farmer	2002

#### Doubles

18 Kara Krumhardt	. 1999
17 Megan Evans	. 2002
14 Michelle Meadows	. 1999
14 Bronwyn Blair	. 1998
14 Carmen Farmer	. 2002

#### Triples

8 Melissa Sanderson	1996
6 Bronwyn Blair	2001
5 Terri Garland	1997
4 Kara Krumhardt	1999
4 Michelle Meadows	1997

#### Home Runs

11	Megan Evans	2003
9	Clarisa Crowell	2000
9	Megan Evans	2002
8	Shanel Garofalo	2003
	Ali Verbage	
8		1998

#### **Runs Batted In**

48 Ali Verbage 1	1998
40 Kara Krumhardt 1	1999
40 Jennifer McKibben 1	1997
35 Michelle Meadows 2	2000
34 5 players	

#### **Total Bases**

119 Kara Krumhardt 1	999
109 Ali Verbage 1	998
97 Bronwyn Blair 1	998
96 Carmen Farmer 2	2002
94 Michelle Meadows 1	997



Megan Evans (#24) broke the school record for home runs in a season last year with 11. She also broke a five-year-old record for slugging percentage in a season, setting the new mark with a .600 clip.

#### Walks

-			
	29	Michelle Meadows	1998
	25	Mindi Wylie	2002
	24	Carmen Farmer	2000
	23	Laura Flowers	1998
	23	Clarisa Crowell	2002

#### Strikeouts

58 Ali Verbage	2001
56 Ali Verbage	1999
48 Ali Verbage	
46 Amy Voorhees	2001
44 Laura Flowers	1999

#### **Stolen Bases**

18 Dawn Medina	1997
17 Bronwyn Blair	1998
13 Callie Rhodes	2003
13 Terri Garland	1996
13 Bronwyn Blair	2000

#### **Times Caught Stealing**

4 Sarah Prosise	2002
4 Bronwyn Blair	1999
5 Dawn Medina	1996
5 Dawn Medina	1997
5 Bronwyn Blair	2000

#### Slugging Pct. (min. 100 AB)

.600 Megan Evans	2003
.596 Ali Verbage	1998
.571 Clarisa Crowell	2002
.570 Michelle Meadows	1997
.567 Kara Krumhardt	1999

#### On Base Pct. (min. 100 AB)

.457 Clarisa Crowell	. 2002
.444 Ali Verbage	. 1998
.443 Michelle Meadows	. 1998
.439 Michelle Meadows	. 1997
.422 Mindi Wylie	. 2002

#### **Times Hit by Pitch**

7 Ali Verbage	1998
6 Ali Verbage	2001
5 Laura Flowers	1998
5 Clarisa Crowell	2000
5 Jennifer McKibben	1997
5 Carmen Farmer	2001

#### Sacrifice Flies

3 Ali Verbage	1999
2 Numerous plavers	

#### Sacrifice Hits

17 Beth Drombetta	1996
14 Clarisa Crowell	1999
12 Laura Flowers	1999
12 Carmen Farmer	2001
10 Numerous players	

Bold indicates player active in 2004

**30** 2004 Virginia Tech Softball

## **Single-Season Leaders**

### PITCHING

#### Earned Run Average (min. 25 IP)

0.92 Ashlee Dobbe 1	999
1.05 Clarisa Crowell 1	999
1.20 Ashlee Dobbe	001
1.22 Catherine Gilliam 2	001
1.26 Clarisa Crowell 2	001

#### Strikeouts

290 Ashlee Dobbe	2002
289 Ashlee Dobbe	1999
209 Clarisa Crowell	1999
203 Ashlee Dobbe	2000
167 Katie Maynard	2003

#### Walks

120 /	Ashlee Dobbe	1999
74	Katie Maynard	2003
71 (	Christy Huber	1998
69 /	Ashlee Dobbe	2002
63 <sup>-</sup>	Tina Diamond	1996

#### Winning Percentage (min. 8 dec.)

.784 Ashlee	Dobbe	1999
.156 Clarisa	Crowell	1999
.714 Clarisa	Crowell	2000
.698 Ashlee	Dobbe	2002
.692 Clarisa	Crowell	2002

#### Lowest Opp. Batting Avg. (min. 25 IP)

.144 Ashlee Dobbe	. 1999
.153 Ashlee Dobbe	. 2000
.188 Clarisa Crowell	. 1999
.196 Ashlee Dobbe	. 2002
.197 Ashlee Dobbe	. 2001



Michelle Johnson holds the school record for most appearances and relief appearances in a single season.

#### Most Strikeouts/7 inn game (min. 25 IP)

8.53 Ashlee Dobbe	2000
8.06 Ashlee Dobbe	1999
7.48 Katie Maynard	2003
7.17 Ashlee Dobbe	2002
6.48 Clarisa Crowell	1999

#### Wins

30 Ashlee Dobbe	2002
29 Ashlee Dobbe	1999
25 Clarisa Crowell	1999
21 Michelle Johnson	1998
20 Clarisa Crowell	2000

#### Losses

17 Michelle Johnson	1998
16 Jennie Kallio	1996
13 Ashlee Dobbe	2002
13 Rachel Pacheco	2003
12 2 players	

#### **Most Games Started**

44 Ashlee Dobbe 1999	
41 Ashlee Dobbe 2002	
31 Michelle Johnson 1998	
31 Clarisa Crowell 2000	
26 Clarisa Crowell 1999	

#### **Innings Pitched**

283.0 Ashlee Dobbe	. 2002
251.0 Ashlee Dobbe	. 1999
229.1 Michelle Johnson	. 1998
225.2 Clarisa Crowell	. 1999
217.0 Clarisa Crowell	. 2000

#### Appearances

47 Michelle Johnson 1	998
46 Ashlee Dobbe 1	999
46 Ashlee Dobbe 2	2002
38 Clarisa Crowell 2	2000
35 Clarisa Crowell 1	999

#### **Relief Appearances**

16 Michelle Johnson	1998
15 Heather McKenzie	1996
15 Rachel Pacheco	2003

10 .... Michelle Johnson ...... 1997

#### Saves

2 Heather McKenzie	1996
2 Ashlee Dobbe	2001
1 5 players	

#### **Complete Games**

34 Ashlee Dobbe	1999
33 Ashlee Dobbe	2002
25 Michelle Johnson	1998
24 Clarisa Crowell	2000
24 Clarisa Crowell	1999

#### Shutouts

17 Ashlee Dobbe	1999
13 Ashlee Dobbe	2002
12 Clarisa Crowell	1999
11 Ashlee Dobbe	2000
9 Clarisa Crowell	2000

#### **Hits Allowed**

256 Michelle Johnson	1998
202 Ashlee Dobbe	2002
186 Jennie Kallio	1996
181 Clarisa Crowell	2000
166 Allison Weist	1997

#### **Runs Allowed**

144 Jennie Kallio	1996
111 Michelle Johnson	1998
104 Allison Weist	1997
101 Jennie Kallio	1997
92 Rachel Pacheco	2003

#### Earned Runs Allowed

73	Ashlee Dobbe	2002
70	Michelle Johnson	1998
	Katie Maynard	

#### **Doubles Allowed**

41 Ashlee Dobbe	2002
40 Clarisa Crowell	2000
38 Rachel Pacheco	2003
36 Michelle Johnson	1998
29 Michelle Johnson	1997

#### **Triples Allowed**

11 Allison Weist	1997
11 Michelle Johnson	1998
9 Jennie Kallio	1996
9 Michelle Johnson	1997
7 Heather McKenzie	1996

#### Home Runs Allowed

19 Ashlee Dobbe	2002
18 Katie Maynard	2003
12 Rachel Pacheco	2003

#### Wild Pitches

31 Jennie Kallio	1996
21 Ashlee Dobbe	1999
15 Tina Diamond	1996
15 Clarisa Crowell	2000
14 Christy Huber	1998

#### **Hit Batters**

14 Jennie Kallio	1996
13 Clarisa Crowell	2000
10 Katie Maynard	2003
9 Allison Weist	1997
8 2 players	1-60

31

Bold indicates player active in 2004

## **Career Leaders**

#### HITTING

#### Games Played

252 Bronwyn Blair	1998-01
250 Michelle Meadows	1997-00
247 Kara Krumhardt	1997-00
243 Clarisa Crowell	1999-02
239 Laura Flowers	1997-00
233 Ali Verbage	1998-01
211 Tiffany Hurt	1999-02

#### Batting Avg. (min. 150 at-bats)

.347	Michelle Meadows	1997-00
.337	Kelly Brown	2003-
.332	Jennifer McKibben	1997-98
.311	Shanel Garofalo	2001-
.310	Megan Evans	
		2002-

#### At-Bats

842	Bronwyn Blair	1998-01
763	Kara Krumhardt	1997-00
732	Michelle Meadows	1997-00
691	Clarisa Crowell	1999-02
675	Carmen Farmer	2000-03
654	Laura Flowers	1997-00
622	Ali Verbage	1998-01

#### Hits

054	N 42 1 11 N 4 1	1007.00
254	Michelle Meadows	1997-00
250	Bronwyn Blair	1998-01
235	Kara Krumhardt	1997-00
200	Clarisa Crowell	1999-02
196	Carmen Farmer	2000-03
168	Shanel Garofalo	2001-
167	Laura Flowers	1997-00



Ali Verbage is Tech's all-time home run leader with 21. She had three as a senior, seven as a junior, three as a sophomore and eight as a freshman.

#### Doubles

48 Michelle Meadows	1997-00
44 Kara Krumhardt	1997-00
42 Carmen Farmer	2000-03
41 Bronwyn Blair	1998-01
35 Clarisa Crowell	1999-02
33 Shanel Garofalo	2001-
31 Laura Flowers	1997-00

#### Triples

12 Bronwyn Blair 19	998-01
8 Melissa Sanderson	. 1996
8 Carmen Farmer 20	000-03
8 Michelle Meadows 19	97-00
6 Terri Garland 19	996-97
6 Kara Krumhardt 19	997-00
5 Ali Verbage 19	998-01
5 Clarisa Crowell 19	999-02

#### Home Runs

21 Ali Verbage	1998-01
20 Megan Evans	2002-
16 Tiffany Hurt	1999-02
16 Clarisa Crowell	1999-02
15 Kara Krumhardt	1997-00
15 Amy Voorhees	2001-02
14 Shanel Garofalo	2001-

#### **Runs Batted In**

131 Michelle Meadows	1997-00
116 Ali Verbage	1998-01
115 Kara Krumhardt	1997-00
103 Clarisa Crowell	1999-02
93 Shanel Garofalo	2001-
93 Shanel Garofalo 80 Laura Flowers	
	1997-00

#### Slugging Pct. (min. 150 AB)

.579	Megan Evans	2002-
.488	Michelle Meadows	1997-00
.481	Amy Voorhees	2001-02
.461	Shanel Garofalo	2001-
	Shanel Garofalo	

#### **Total Bases**

357 Michelle Meadows	1997-00
351 Bronwyn Blair	1998-01
336 Kara Krumhardt	1997-00
293 Clarisa Crowell	1999-02
287 Carmen Farmer	2000-03
262 Ali Verbage	1998-01
249 Shanel Garofalo	2001-

#### Walks

91 Michelle Meadows	1997-00
77 Carmen Farmer	2000-03
71 Clarisa Crowell	1999-02
68 Laura Flowers	1997-00
65 Mindi Wylie	2001-
63 Ali Verbage	1998-01
50 Kara Krumhardt	



Michelle Meadows holds the school records for highest career batting average, most career hits, doubles, runs batted in, walks and total bases.

#### Strikeouts

190 Ali Verbage	1998-01
133 Laura Flowers	1997-00
127 Tiffany Hurt	1999-02
108 Carmen Farmer	2000-03
101 Bronwyn Blair	1998-01
99 Mindi Wylie	2001-
92 Kara Krumhardt	1997-00

#### **Stolen Bases**

52	Bronwyn Blair	1998-01
36	Dawn Medina	1996-98
26	Mary Lowzinski	1998-01
19	Terri Garland	1996-97
15	Carmen Farmer	2000-03
13	Callie Rhodes	2003-
12	Christine Trunnell	1996-98

#### **Runs Scored**

151 Bronwyn Blair	1998-01
135 Carmen Farmer	2000-03
129 Kara Krumhardt	1997-00
122 Michelle Meadows	1997-00
104 Clarisa Crowell	1999-02
78 Dawn Medina	1996-98
78 Ali Verbage	1998-01
78 Shanel Garofalo	2001-

#### **Times Hit By Pitch**

15 Ali Verbage	1998-01
12 Bronwyn Blair	1998-01
12 Clarisa Crowell	1999-02
10 Carmen Farmer	2000-03
9 Laura Flowers	1997-00
9 Shanel Garofalo	2001-

Bold indicates player active in 2004

## **Career Leaders**

#### PITCHING

#### Lowest Earned Run Avg. (min. 150 IP)

1.36	Ashlee Dobbe	1999-02
1.39	Clarisa Crowell	1999-02
2.65	Michelle Johnson	1997-98
3.00	Katie Maynard	2003-
	Katie Maynard	

#### Strikeouts

	-	
920	Ashlee Dobbe	1999-02
475	Clarisa Crowell	1999-02
167	Katie Maynard	2003-
120	Michelle Johnson	1997-98
100	Jennie Kallio	1996-97
92	Tina Diamond	1996
63	Allison Weist	1997-98

#### Strikeouts/7 Innings (min. 150 IP)

7.51 Ashlee Dobbe	1999-02
7.48 Katie Maynard	2003-
5.42 Clarisa Crowell	1999-02
2.99 Jennie Kallio	1996-97
2.85 Allison Weist	1996-97
2.45 Michelle Johnson	1997-98

#### Walks

293	Ashlee Dobbe	1999-02
134	Clarisa Crowell	1999-02
79	Jennie Kallio	1996-97
77	Michelle Johnson	1997-98
74	Katie Maynard	2003-
71	Christy Huber	1998
63	Tina Diamond	1996



Ashlee Dobbe holds nearly every major pitching record in Tech softball history, including wins, saves, strikeouts, shutouts, appearances and complete games.

#### Highest Winning Pct. (min. 16 dec.)

.722	Clarisa Crowell	1999-02
.694	Ashlee Dobbe	1999-02
.517	Michelle Johnson	1997-98
.478	Katie Maynard	2003-
.450	Allison Weist	1997-98
.381	Rachel Pacheco	2003-
.333	TIna Diamond	1996

#### Wins

93 Ashlee Dobbe	
65 Clarisa Crowell	1999-02
30 Michelle Johnson	1997-98
11 Katia Maynard	2002
11 Katie Maynard	2003-
11 Jennie Kallio	
•	1996-97

#### Losses

41 Ashlee Dobbe	1999-02
32 Jennie Kallio	1996-97
28 Michelle Johnson	1997-98
25 Clarisa Crowell	1999-02
13 Rachel Pacheco	2003-
12 Tina Diamond	1996
10 Katia Maunard	2002
12 Katie Maynard	2003-

#### Starts

132 Ashlee Dobbe	1999-02
87 Clarisa Crowell	1999-02
49 Michelle Johnson	1997-98
37 Jennie Kallio	1996-97
25 Katie Maynard	2003-
23 Allison Weist	1997-98
22 Christy Huber	1998

#### **Innings Pitched**

863.2 Ashlee Dobbe	1999-02
614.0 Clarisa Crowell	1999-02
343.0 Michelle Johnson	1997-98
234.0 Jennie Kallio	1996-97
156.1 Katie Maynard	2003-
154.2 Allison Weist	1997-98
127.2 Rachel Pacheco	2003-


#### Appearances

152	Ashlee Dobbe	
106	Clarisa Crowell	
75	Michelle Johnson	
54	Jennie Kallio	
33	Katie Maynard	
32	Allison Weist	
32	Rachel Pacheco	2003-

#### 

#### **Relief Appearances**

23	Michelle Johnson	1997-98
23	Ashlee Dobbe	1999-02
19	Clarisa Crowell	1999-02
15	Jennie Kallio	1996-97
15	Heather McKenzie	1996
15	Rachel Pacheco	2003-
11	Natalie Smith	2002
9	2 players	



Clarisa Crowell holds the school record for the highest career winning percentage. She went 65-25 in four years for a .722 winning percentage.

#### Saves

3 Ashlee Dobbe	1998-02
2 Heather McKenzie	1996
2 Michelle Johnson	1997-98
1 6 plavers	

#### **Complete Games**

109	Ashlee Dobbe	. 1999-02
62	Clarisa Crowell	. 1999-02
37	Michelle Johnson	. 1997-98
20	Jennie Kallio	. 1996-97
14	Catherine Gilliam	2001
14	Allison Weist	. 1997-98
12	Katie Maynard	2003-
9	Tina Diamond	1996

#### Shutouts

47 Ashlee Dobbe	1999-02
26 Clarisa Crowell	1999-02
4 Catherine Gilliam	2001
4 Michelle Johnson	1997-98
3 Katie Maynard	2003-
2 Allison Weist	1997-98
1 Natalie Smith	2002
1 Tina Diamond	1996
1 Rachel Pacheco	2003-

#### **Batters Faced**

3,472	Ashlee Dobbe	1999-02
2,487	Clarisa Crowell	1999-02
1,583	Michelle Johnson	1997-98
1,207	Jennie Kallio	1996-97
714	Allison Weist	1997-98
708	Katie Maynard	2003-
599	Rachel Pacheco	2003-
And the second s		Contract Contract

Bold indicates player active in 2004

## **The Series Results**

#### Akron (3-1)

Akron (3-1)
3-21-97 L, 2-5 Rock Hill, SC
2-20-98 W, 10-5 Durham, NC
3-3-01 W, 7-1 Virginia Beach, VA
3-15-02 W, 2-0 Blacksburg
Alabama (0-1)
2-20-00 L, 0-1 (8) Raleigh, NC
Arizona State (0-1)
3-7-03 L, 3-8 Sunnyvale, CA
Arkansas (0-2)
2-18-01 L, 0-1 Monroe, LA
3-1-02 L, 0-5 Chattanooga, TN
Ball State (1-1)
2-18-00 L, 3-4 Raleigh, NC
2-23-03 W, 6-5 Chattanooga, TN
Bathuna Caaliman (1.0)
Bethune-Cookman (1-0) 3-17-00 W, 4-1 Tallahassee, FL
3-17-00 W, 4-1 Tallanassee, FL
Bloomsburg (0-1)
3-10-98 L, 2-6 Orlando, FL
5-10-30° E, 2-0 Onando, 1 E
Boston University (2-0)
3-10-00 W, 4-3 (8) Tampa, FL
2-14-00 W, 8-3 Raleigh, NC
,
Boston College (6-2)
3-26-99 W, 1-0 Richmond, VA
3-27-99 W, 2-0 Richmond, VA
3-25-01 W, 2-1 Blacksburg
3-25-01 W, 8-0 (5) Blacksburg
4-29-02 W, 1-0 Allentown, PA
1-29-02 W 1-3 Allentown PA

4-29-02 W, 4-3 ..... Allentown, PA

4-13-03 L, 2-4 ..... Blacksburg

4-13-03 L, 0-9 (5) ..... Blacksburg

Bowling	Green (1-0) W, 5-1 Rock Hill, SC		W, 6-5 (6 L, 1-5
3-17-01	W, 5-1 RUCK HIII, SC	3-14-03	L, 1-0
Brown (2	2-0)	College	of Charles
	W, 1-0 Richmond, VA		W, 5-1
4-2-99	W, 17-5 Blacksburg		, i
		Connec	ticut (5-2)
Bucknell		3-24-00	L, 0-1
3-22-96	L, 1-9 (6) Salem, VA	3-31-01	W, 3-2 (1
		3-31-01	W, 3-2
Campbe		4-6-02	W, 7-5
	W, 4-3 Blacksburg	4-6-02	W, 3-0
4-17-97		4-12-03	
3-5-98	L, 3-5 Buies Creek, NC	4-12-03	L, 2-5
3-5-98	L, 3-12 (5) Buies Creek, NC	Cornell (	0 1)
Canisius	(1-0)		L, 1-3
	W, 4-0 Blacksburg		W, 4-0
0 10 02	v, + 0 Diacksburg	3-2-01	W, 2-0
Carson-I	Newman (0-2)		,
	L, 0-10 (5) . Jefferson City, TN	Dayton (	11-3)
2-22-96	L, 0-3 Jefferson City, TN	3-30-96	W, 9-6
		3-30-96	W, 6-5
	Michigan (0-2)	4-4-97	W, 9-1 (5
3-12-99	L, 0-4 Tallahassee, FL	4-4-97	W, 15-7 (
3-1-03	L, 1-3 Plant City, FL	4-10-98	L, 0-1
		4-10-98	L, 5-9
Charlotte		5-2-98	W, 3-2 (8
	W, 12-3 (6) Charlotte, NC	4-25-99	W, 4-2
	L, 0-9 (5) Charlotte, NC	4-25-99	W, 10-0
	W, 8-6 (8) Blacksburg	5-8-99	W, 5-0
3-25-98	L, 2-5 Blacksburg	4-16-00	L, 1-2
2-19-00	W, 4-0 Raleigh, NC	4-16-00	W, 5-3
2-24-02 2-24-02	W, 8-5 (9) Charlotte, NC	5-11-00 5-12-00	W, 4-0 W, 1-0
2-24-02	W, 8-1 Charlotte, NC	5-12-00	vv, 1-0
Coastal	Carolina (3-3)	Davis &	Elkins (1-0
3-3-96	L, 0-8 (6) Conway, SC		W, 13-4 (
	L, 2-5 Rock Hill, SC		,
3-13-98	W, 1-0 Conway, SC	Delawar	e (3-0)
3-14-98	W, 5-1 Conway, SC		W, 7-3

	W, 6-5 (6) Rock Hill, SC L, 1-5 Salem, VA	2-28-99 3-3-01	W, 11-3 (5) Greenville, NC W, 11-0 (5) Virginia Beach, VA
0	of Oberlanters (1.0)	<b>F</b>	
	of Charleston (1-0) W, 5-1 Rock Hill, SC	4-25-98	rolina (5-3) W, 4-3 Blacksburg
5-20-33	W, 3-1 Hock Hill, 30	4-26-98	W, 4-3 Blacksburg
Connec	ticut (5-2)	2-28-99	L, 2-4 (6) Greenville, NC
3-24-00	L, 0-1 Atlanta, GA	3-31-00	W, 4-1 Blacksburg
3-31-01	W, 3-2 (10) Blacksburg	4-2-00	W, 3-0 Blacksburg
3-31-01	W, 3-2 Blacksburg	4-13-01	L, 0-2 Blacksburg
4-6-02	W, 7-5 Storrs, CT	4-14-01	W, 7-6 (8) Blacksburg
4-6-02	W, 3-0 Storrs, CT	2-16-02	L, 2-3 Raleigh, NC
4-12-03	W, 4-0 Blacksburg		
4-12-03	L, 2-5 Blacksburg		nnessee State (4-0)
0		4-4-01	W, 8-0 (6) Blacksburg
Cornell (		4-4-01	W, 2-0 Blacksburg
	L, 1-3 Blacksburg W, 4-0 Blacksburg	4-25-02 4-25-02	W, 10-1 (6) . Johnson City, TN W, 6-0 Johnson City, TN
3-18-96		4-25-02	vv, 6-0 Johnson City, TN
5-2-01	W, 2-0 Virginia Deach, VA	Elon (2-	0)
Dayton (	11-3)		W, 4-0 Rock Hill, SC
3-30-96	W, 9-6 Dayton, OH		W, 15-4 Raleigh, NC
3-30-96	W, 6-5 Dayton, OH		· · , · •
4-4-97	W, 9-1 (5) Blacksburg	Evansvil	le (1-3)
4-4-97	W, 15-7 (6) Blacksburg	3-13-98	L, 1-2 Conway, SC
4-10-98	L, 0-1 Dayton, OH	3-14-98	W, 5-1 Conway, SC
4-10-98	L, 5-9 Dayton, OH	3-6-99	L, 1-6 Atlanta, GA
5-2-98	W, 3-2 (8) Kingston, RI	3-25-00	L, 1-9 (5) Atlanta, GA
4-25-99	W, 4-2 Blacksburg		
4-25-99	W, 10-0 (5) Blacksburg	Florida (	
5-8-99	W, 5-0 Salem, VA		L, 1-2 (8) Gainesville, FL
4-16-00	L, 1-2 Dayton, OH		L, 0-3 Gainesville, FL
4-16-00	W, 5-3 Dayton, OH	3-9-00	L, 2-3 Tampa, FL
5-11-00	W, 4-0 Amherst, MA	3-12-00	L, 0-7 Tampa, FL
5-12-00	W, 1-0 Amherst, MA	Elorido A	A&M (3-0)
Davie &	Elkins (1-0)	2_10_00	W, 4-0 Tallahassee, FL
	W, 13-4 (5) Salem, VA	3-10-39	W, 4-0 Tallahassee, FL
0-22-30	, 10 - (0) Oaleill, VA		W, 3-1 Tallahassee, FL
Delawar	e (3-0)	5 12 00	
0.07.00			

...... Greenville, NC

#### East Carolina (5-3)

4-25-98	W, 4-3	Blacksburg
4-26-98	W, 4-3	Blacksburg
2-28-99	L, 2-4 (6).	Greenville, NC
3-31-00	W, 4-1	Blacksburg
4-2-00	W, 3-0	Blacksburg
4-13-01	L, 0-2	Blacksburg
4-14-01	W, 7-6 (8)	Blacksburg
2-16-02	L, 2-3	Raleigh, NČ

#### East Tennessee State (4-0)

	W, 8-0 (6)Blacksburg W, 2-0Blacksburg W, 10-1 (6) . Johnson City, TN W, 6-0Johnson City, TN
	<b>0)</b> W, 4-0 Rock Hill, SC W, 15-4 Raleigh, NC
Evansvil 3-13-98 3-14-98 3-6-99 3-25-00	L, 1-2 Conway, SC W, 5-1 Conway, SC L, 1-6 Atlanta, GA
	0-4) L, 1-2 (8) Gainesville, FL

2-19-99	L, 1-2 (8) Gainesville, FL
2-19-99	L, 0-3 Gainesville, FL
3-9-00	L, 2-3 Tampa, FL
3-12-00	L, 0-7 Tampa, FL
Florida A	&Μ (3-0)
3-10-99	W, 4-0 Tallahassee, FL
3-10-99	W 8-1 Tallahassee FL

#### **RECORD vs. OPPONENTS**

Team	<u>First</u>	Last	<u>VT</u>	<u>Team</u>	<u>First</u>	<u>Last</u>	<u>VT</u>	<u>Team</u>	<u>First</u>	Last VT	Team	<u>First</u>	Last	VT
Akron	1997	2001	3-1	Furman	2000	2000	1-0	Maryland	1997	2000 0-4	St. Louis	1998	1998	1-0
Alabama	2000	2000	0-1	Gannon	1997	1997	0-1	MdEastern Shore	1996	1996 1-0	St. Peter's	1999	1999	2-0
Arizona State	2003	2003	0-1	Gardner-Webb	2002	2002	2-0	Massachusetts	1996	2000 1-14	Sacramento State	2003	2003	0-1
Arkansas	2001	2002	0-2	George Mason	1997	2000	6-3	MassLowell	1996	1996 1-1	Samford	1998	1998	1-0
Ball State	2000	2003	1-1	Georgia	1998	1998	0-1	Miami University	2002	2002 1-1	San Jose State	2001	2003	0-2
Bethune-Cookman	2000	2000	1-0	Georgia Southern	1997	1997	0-1	Michigan	1999	1999 1-1	Santa Clara	2003	2003	0-1
Bloomsburg	1998	1998	0-1	Georgia State	1998	2003	4-3	Michigan State	2000	2000 0-1	Seton Hall	2001	2003	3-3
Boston University	2000	2003	2-0	Georgia Tech	1998	2003	2-3	Middle Tennessee	2002	2002 1-0	Siena	1999	1999	2-0
Boston College	1999	2003	6-2	Grand Valley	1997	1997	1-0	Milligan	1996	1996 0-2	South Carolina	2000	2003	1-4
Bowling Green	2001	2001	1-0	Hampton	1996	1996	1-1	Monmouth	1997	1997 1-1	South Florida	2002	2002	1-0
Brown	1999	1999	2-0	Hartford	2001	2003	3-0	Northern Illinois	2002	2002 1-0	SE Louisiana	2001	2001	0-1
Bucknell	1996	1996	0-1	Harvard	2000	2000	1-0	Northern Iowa	2000	2001 1-1	Southern Miss	1999	2001	0-2
Campbell	1997	1998	2-2	Hofstra	2002	2002	1-0	Northwood	1997	1997 1-0	SW Missouri	1997	1997	0-1
Canisius	2002	2002	1-0	Holy Cross	1997	1997	1-1	North Carolina	1996	2003 1-3	Southwest State	1998	1998	1-0
Carson-Newman	1996	1996	0-2	Holy Family	1997	1997	1-0	North Carolina A&T	1996	1998 5-0	Stony Brook	2002	2002	1-0
Central Michigan	1999	2003	0-2	Illinois	2001	2001	0-1	UNC Greensboro	1997	2000 3-3	Syracuse	2001	2003	2-4
Charlotte	1997	2002	5-2	Illinois-Chicago	1998	1998	0-1	UNC Wilmington	2003	2003 1-0	Temple	1996	2000	3-7
Coastal Carolina	1996	2003	3-3	lowa	2001	2001	0-2	Northwestern State	1998	1998 0-1	Tennessee	1997	2003	5-4
Coll. of Charleston	1999	1999	1-0	James Madison	2002	2003	3-1	Notre Dame	2000	2002 1-8	TennChattanooga	2000	2003	1-3
Connecticut	2000	2003	5-2	Kansas	1999	1999	1-0	Oakland (Mich.)	2003	2003 0-1	Tennessee State	2001	2001	1-0
Cornell	1996	2001	2-1	Kentucky	2000	2001	2-0	Ohio	1999	1999 1-0	Tennessee Tech	1998	1999	1-1
Dayton	1996	2000	11-3	La Salle	1996	2000	7-3	Oklahoma State	2000	2002 1-1	Troy State	2000	2000	1-0
Davis & Elkins	1996	1996	1-0	Lehigh	2003	2003	1-0	Oregon	2001	2001 1-1	USL	1997	1997	0-1
Delaware	1999	2001	3-0	Liberty	1996	2003	13-9	Pittsburgh	1999	2003 5-2	Villanova	1997	2003	2-7
East Carolina	1998	1998	5-3	Long Beach State	2001	2001	1-0	Providence	1998	2003 5-2	Virginia	1998	2003	7-6
East Tennessee St.	2001	2002	4-0	Long Island	2002	2002	0-1	Purdue	2002	2002 0-1	Wagner	1996	1996	1-0
Elon	1999	2002	2-0	Loyola-Chicago	1999	1999	1-0	Radford	1996	2003 16-6	Washington	1999	1999	0-1
Evansville	1998	2000	1-3	Lynchburg College	1996	1996	2-0	Rhode Island	1996	2000 7-4	Western Michigan	2003	2003	0-1
Florida	1999	2000	0-4	Louisiana-Monroe	1998	1998	1-1	Rutgers	1998	2003 4-4	Winthrop	1996	2002	4-3
Florida A&M	1999	1999	3-0	Maine	1997	1998	0-3	St. Bonaventure	1996	2003 10-2	Yale	1998	1998	1-0
Florida Atlantic	1999	2000	1-1	Marist	2001	2003	2-0	St. John's	1998	2003 5-2	Youngstown State	2000	2003	2-0
Fordham	1996	2000	10-0	Marshall	1996	2001	4-4	St. Joseph's	1996	2000 8-6	2004	oppone	nts in I	bold

Florida Atlantic (1-1) 3-14-99 L, 1-4 ..... Tallahassee, FL 3-10-00 W, 1-0 ..... Tampa, FL Fordham (10-0) 3-24-96 W, 6-5 ..... Blacksburg 3-24-96 W, 7-4 ..... Blacksburg 3-24-97 W, 7-3 ..... Salem, VA 3-24-97 W, 7-3 ..... Salem, VA 4-5-98 W, 13-5 (5) ..... Blacksburg 4-5-98 W, 11-1 (5) ..... Blacksburg 4-17-99 W, 11-1 (6) ..... Bronx, NY 4-17-99 W, 4-0 ..... Bronx, NY 4-30-00 W, 10-1 (5) ..... Blacksburg 4-30-00 W, 11-2 (6) ..... Blacksburg Furman (1-0) 3-18-00 W, 5-0 ..... Tallahassee, FL Gannon (0-1) 3-7-97 L, 1-3 ..... Ft. Myers, FL Gardner-Webb (2-0) 3-29-02 W, 8-0 (5) ..... Blacksburg 3-30-02 W, 8-0 (6) ..... Blacksburg George Mason (6-3) 3-13-97 L, 6-7 ..... Blacksburg 3-13-97 L, 3-4 ..... Blacksburg 2-21-98 W, 11-1 (5) ...... Durham, NC 2-26-99 W, 1-0 (8) ..... Greenville, NC 3-26-99 W, 3-0 ..... Richmond, VA 3-31-99 W, 2-1 ..... Fairfax, VA 3-31-99 L, 0-1 ..... Fairfax, VA 3-22-00 W, 8-0 (5) ..... Blacksburg 3-22-00 W, 6-2 ..... Blacksburg Georgia (0-1) 2-21-98 L, 3-4 (9) ..... Durham, NC Georgia Southern (0-1) 3-29-97 L, 3-4 ..... Atlanta, GA Georgia State (4-3) 3-1-98 W, 7-1 ..... Atlanta, GA 3-7-99 W, 3-0 (6) ..... Atlanta, GA 3-13-99 W, 4-0 ..... Tallahassee, FL 3-19-00 L, 1-4 ..... Tallahassee, FL 3-24-00 L, 1-4 ..... Atlanta, GA 3-10-02 W, 4-0 ..... Plant City, FL 3-15-03 L, 2-3 ..... Salem, VA Georgia Tech (2-3) 3-1-98 L, 1-2 ..... Atlanta, GA 2-17-99 L, 4-5 ..... Atlanta, GA 2-17-99 W, 3-2 ..... Atlanta, GA 3-6-99 W, 10-6 ..... Atlanta, GA 3-9-03 L, 0-6 ..... Sunnyvale, CA Grand Valley (1-0) 3-6-97 W, 9-5 ..... Ft. Myers, FL Hampton (1-1) 4-17-96 L, 4-7 ..... Blacksburg 4-17-96 W, 4-1 ..... Blacksburg Hartford (3-0) 3-22-01 W, 7-0 ..... Blacksburg 3-22-01 W, 5-0 ..... Blacksburg 3-22-03 W, 11-1 (5) ..... Blacksburg Harvard (1-0) 4-1-00 W, 11-1 (5) ..... Blacksburg Hofstra (1-0) 3-10-02 W, 6-0 ..... Plant City, FL Holy Cross (1-1) 3-3-97 L, 2-5 ..... Ft. Myers, FL 3-6-97 W, 4-2 ..... Ft. Myers, FL Holy Family (1-0) 3-3-97 W, 10-4 (6) ..... Ft. Myers, FL

Illinois (0-1) Mar 3-18-01 L, 0-3 ..... Rock Hill, SC 3-3-3-23 Illinois-Chicago (0-1) 2-21-98 L, 1-9 (6) ..... Durham, NC Mar 4-10 lowa (0-2) 4-10 3-10-01 L, 1-4 ..... Sunnyvale, CA 4-8-3-11-01 L, 1-6 ..... Sunnyvale, CA 2-26 3-29 James Madison (3-1) 3-29 4-10-02 W, 9-3 ..... Blacksburg 2-23 4-10-02 W, 10-2 (6) ..... Blacksburg 2-25 3-12-03 W, 10-2 ...... Harrisonburg, VA 3-12-03 L, 4-7 ..... Harrisonburg, VA Mar 3-15 Kansas (1-0) 3-15 3-13-99 W, 3-2 (8) ..... Tallahassee, FL 3-28 3-13 Kentucky (2-0) 3-4-00 W, 6-3 (9) ..... Bristol, TN 2-24-01 W, 3-0 ..... Chattanooga, TN Mar 3-15 La Salle (7-3) Mas 4-27-96 L, 3-6 ..... Blacksburg 4-6-4-27-96 L, 1-9 ..... Blacksburg 4-6-3-16-97 L, 0-7 ..... Philadelphia, PA 4-13 3-16-97 W, 2-1 (8) .... Philadelphia, PA 4-13 4-6-98 W, 5-1 ..... Blacksburg 4-18 4-6-98 W, 9-7 ..... Blacksburg 4-18 4-18-99 W, 6-0 ..... Philadelphia, PA 5-1-4-18-99 W, 4-1 ..... Philadelphia, PA 5-3-4-29-00 W, 12-2 (5) ..... Blacksburg 5-2-4-29-00 W, 8-0 (5) ..... Blacksburg 5-2-5-9-Lehiah (1-0) 4-8-3-22-03 W, 7-1 ..... Blacksburg 4-8-5-12 Liberty (13-9) 5-13 3-1-96 L, 1-6 (6) ..... Blacksburg 3-1-96 L, 0-3 ..... Blacksburg Mas 3-23-96 L, 1-6 ..... Salem, VA 3-15 4-4-96 L, 1-8 ..... Lynchburg, VA 3-16 4-4-96 L, 0-3 ..... Lynchburg, VA 4-12-97 W, 2-1 ..... Lynchburg, VA Mia 4-12-97 W, 4-0 ..... Lynchburg, VA 2-15 4-1-97 W, 5-1 ..... Blacksburg 2-16 4-1-97 L, 2-6 ..... Blacksburg 4-21-98 L, 1-2 ..... Lynchburg, VA Mic 4-21-98 L, 2-5 ..... Lynchburg, VA 2-20 3-24-99 W, 4-3 ..... Blacksburg 2-20 3-24-99 W, 1-0 ..... Blacksburg W, 5-0 ..... Blacksburg 4-1-00 Mic W, 4-3 (8) ..... Blacksburg 4-2-00 3-1 4-19-00 W, 2-0 ..... Lynchburg, VA 4-19-00 W, 12-0 (5) ..... Lynchburg, VA Mide 2-23-01 W, 2-1 (11) Chattanooga, TN 3-1-3-27-02 W, 12-1 (5) ..... Blacksburg 3-27-02 W, 10-0 (5) ..... Blacksburg Milli 4-2-03 L, 0-1 ..... Lynchburg, VA 4-15 4-2-03 W, 10-3 ..... Lynchburg, VA 4-15 Long Beach State (1-0) Mor 3-9-01 W, 2-1 ..... Sunnyvale, CA 3-4-3-8-Long Island (0-1) 2-17-02 L, 3-5 ..... Raleigh, NC Nor 3-7-Loyola-Chicago (1-0) 3-7-99 W. 4-0 ..... Atlanta. GA Nor 3-1 Lynchburg College (2-0) 3-18 4-24-96 W, 10-5 ..... Blacksburg 4-24-96 W, 9-1 (5) ..... Blacksburg Nor 3-7-Louisiana-Monroe (1-1) 3-21-98 W, 8-6 (4) ..... Rock Hill, SC Nor 3-3-Maine (0-3) 2-20 3-21-97 L, 3-6 ..... Rock Hill, SC 3-2! 3-22-97 L, 3-11 (6) ..... Rock Hill, SC 3-15 3-11-98 L, 0-1 ..... Orlando, FL

ist (2-0)	4-2-96 W, 6-5 Blacksburg
01 W, 8-2 Virginia Beach, VA 3-03 W, 8-5 Blacksburg	4-22-97 W, 8-0 (6) Greensboro, NC 4-22-97 W, 4-0 Greensboro, NC
	4-25-98 W, 15-2 (5) Blacksburg
shall (4-4)	
0-96 L, 2-3 Huntington, WV 0-96 L, 0-3 Huntington, WV	North Carolina Greensboro (3-3) 4-26-97 L, 4-5 Blacksburg
97 W, 8-7 Blacksburg	4-28-98 L, 2-3 Greensboro, NC
6-99 W, 3-0 Greenville, NC	4-28-98 L, 0-2 Greensboro, NC
9-00 W, 1-0 Huntington, WV	4-21-99 W, 1-0 Blacksburg
9-00 L, 0-2 Huntington, WV	4-21-99 W, 3-0 Blacksburg
3-01 W, 9-4 Chattanooga, TN	2-19-00 W, 4-0 Raleigh, NC
5-01 L, 2-3 (8) Chattanooga, TN	North Carolina Wilmington (1-0)
yland (0-4)	2-14-03 W, 2-0 Raleigh, NC
5-97 L, 2-7 College Park, MD	
5-97 L, 4-12 (5) . College Park, MD	Northwestern State (0-1)
3-97 L, 8-9 Atlanta, GA	3-1-98 L, 2-4 Atlanta, GA
7-00 L, 2-10 (6) Tallahassee, FL	Notre Dame (1-8)
yland-Eastern Shore (1-0)	3-4-00 L, 0-1 (8) Bristol, TN
5-96 W, 9-1 (5) Hampton, VA	3-5-00 L, 0-3 Bristol, TN
	4-21-01 L, 0-5 Blacksburg
sachusetts (1-14)	4-21-01 L, 0-4 Blacksburg
96 L, 1-10 (5) Blacksburg 96 L, 0-16 (5) Blacksburg	4-20-02 L, 0-8 (5) South Bend, IN
96 L, 0-16 (5) Blacksburg 3-97 L, 0-8 (5) Amherst, MA	4-20-02 L, 0-10 (5) South Bend, IN 5-9-02 W, 8-3 Salem, VA
3-97 L, 2-6 Amherst, MA	5-11-02 L, 1-2 Salem, VA
3-98 L, 0-5 Blacksburg	5-11-02 L, 1-3 Salem, VA
3-98 L, 1-14 (5) Blacksburg	
98 L, 0-7 Kingston, RI	Oakland (Mich.) (0-1)
98 L, 1-3 Kingston, RI	2-28-03 L, 4-6 Plant City, FL
<ul> <li>99 L, 0-3 Amherst, MA</li> <li>99 L, 1-4 Amherst, MA</li> </ul>	Ohio (1-0)
99 L, 1-4 Amherst, MA 99 L, 0-2 Salem, VA	2-28-99 W, 5-0 Greenville, NC
00 L, 5-7 Blacksburg	
00 W, 3-1 Blacksburg	Oklahoma State (1-1)
2-00 L, 2-6 Amherst, MA	3-11-00 W, 2-1 Tampa, FL
3-00 L, 0-6 Amherst, MA	3-8-02 L, 2-8 Plant City, FL
sachusetts-Lowell (1-1)	Oregon (1-1)
5-96 W, 5-4 Hampton, VA	3-9-01 L, 2-3 Sunnyvale, CA
6-96 L, 12-14 Hampton, VA	3-10-01 W, 8-7 (9) Sunnyvale, CA
mi University (1-1)	Pittsburgh (5-2)
5-02 L, 6-7 Raleigh, NC	3-7-99 W, 3-0 Atlanta, GA
6-02 W, 10-2 (5) Raleigh, NC	4-22-01 W, 5-0 Blacksburg
	4-22-01 W, 2-1 Blacksburg
higan (1-1)	4-21-02 W, 4-0 Pittsburgh, PA
0-99 W, 6-2 Gainesville, FL 0-99 L, 0-5 Gainesville, FL	4-21-02 L, 1-2 (10) Pittsburgh, PA 4-19-03 W, 6-0 Pittsburgh, PA
-99 L, 0-5 Gaillesville, FL	4-19-03 L, 2-4 Pittsburgh, PA
nigan State (0-1)	,
-00 L, 2-3 Tampa, FL	Providence (5-2)
	3-21-98 L, 1-3 Rock Hill, SC
dle Tennessee (1-0) 02 W, 2-1 Chattanooga, TN	5-6-01 W, 2-0 Blacksburg 5-6-01 W, 3-0 Blacksburg
	3-24-02 W, 3-0 Providence, RI
gan (0-2)	3-24-02 W, 4-3 Providence, RI
5-96 L, 4-10 Blacksburg	5-3-03 L, 1-5 Blacksburg
5-96 L, 2-10 Blacksburg	5-3-03 W, 4-1 Blacksburg
nmouth (1-1)	Purdue (0-1)
97 W, 5-4 (8) Ft. Myers, FL	3-7-02 L, 6-7 Plant City, FL
97 L, 0-3 Ft. Myers, FL	· · · · · · · · · · · · · · · · · · ·
	Radford (16-6)
thern Illinois (1-0)	3-22-96 L, 1-4 Salem, VA
02 W, 5-4 (9) Plant City, FL	4-11-96 L, 6-7 (8) Blacksburg 4-11-96 L, 2-11 (5) Blacksburg
thern Iowa (1-1)	3-15-97 L, 9-13 Blacksburg
7-00 W, 4-1 Tallahassee, FL	3-15-97 L, 0-3 Blacksburg
3-01 L, 0-2 Monroe, LA	4-2-98 L, 2-3 (8) Radford, VA
	4-2-98 W, 10-8 Radford, VA
thwood (1-0)	4-6-99 W, 6-1 Blacksburg
97 W, 3-2 Ft. Myers, FL	4-6-99 W, 8-0 (5) Blacksburg
	2-26-00 W 10-2 (6) Blacksburg
th Carolina (1-3)	2-26-00 W, 10-2 (6) Blacksburg 2-26-00 W, 7-0 Blacksburg
th Carolina (1-3) 96 L, 1-18 (5) Conway, NC	2-26-00 W, 10-2 (6)Blacksburg 2-26-00 W, 7-0Blacksburg 2-21-01 W, 2-0Blacksburg
96 L, 1-18 (5) Conway, NC )-98 W, 3-2 Durham, NC	2-26-00 W, 7-0Blacksburg 2-21-01 W, 2-0Blacksburg 2-21-01 W, 14-4 (5)Blacksburg
96 L, 1-18 (5) Conway, NC 0-98 W, 3-2 Durham, NC 5-00 L, 0-5 Atlanta, GA	2-26-00 W, 7-0Blacksburg 2-21-01 W, 2-0Blacksburg 2-21-01 W, 14-4 (5)Blacksburg 3-3-01 W, 4-0Virginia Beach, VA
96 L, 1-18 (5) Conway, NC )-98 W, 3-2 Durham, NC	2-26-00 W, 7-0Blacksburg 2-21-01 W, 2-0Blacksburg 2-21-01 W, 14-4 (5)Blacksburg

North Carolina A&T (5-0) 4-2-96 W, 9-1 (5) ..... Blacksburg

2004 Virginia Tech Softball

continued on next page

#### continued from previous page

3-29-02	W, 8-0 (6)Blacksburg
3-30-02	W, 15-0 (5)Blacksburg
4-24-02	W, 11-2 (5)Radford, VA
4-24-02	W, 7-1Radford, VA
3-25-03	W, 4-2Blacksburg
3-25-03	W, 6-5Blacksburg
Rhode Is	land (7-4)
4-7-96	L, 2-7Blacksburg
4-12-97	L, 4-7Blacksburg
4-12-97	W, 4-2Slacksburg
3-8-98	W, 4-2 (6)Orlando, FL
4-20-98	L, 2-5Blacksburg
4-20-98	W, 7-6Blacksburg
5-1-99	W, 5-0Kingston, Rl
5-1-99	W, 3-0Blacksburg
5-1-99	W, 5-1Blacksburg
4-9-00	W, 3-0Blacksburg
4-9-00	W, 3-0Blacksburg
Rutgers	(4-4)
4-24-98	L, 8-9 Blacksburg
4-26-98	W, 13-10 Blacksburg
4-7-01	W, 1-0 Piscataway, NJ
4-7-01	L, 1-3 Piscataway, NJ
4-13-02	W, 3-1 Blacksburg
4-13-02	L, 1-5 Blacksburg
4-27-03	W, 5-4 Piscataway, NJ
4-27-03	L, 7-10 Piscataway, NJ

#### St. Bonaventure (10-2) 3-31-96 W, 2-1 (10) ..... Blacksburg 3-31-96 W, 6-1 ..... Blacksburg W, 4-2 ..... Olean, NY 4-6-97 L, 1-2 ..... Olean, NY 4-6-97 4-12-98 W, 13-0 (5) ..... Blacksburg 4-12-98 W, 6-1 ..... Blacksburg 4-24-99 W, 5-0 ..... Olean, NY 4-24-99 W, 7-5 (8) ..... Olean, NY 5-7-00 W, 4-3 ..... Blacksburg 5-7-00 W, 10-0 (5) ..... Blacksburg 3-14-03 W, 9-7 ..... Salem, VA 3-21-03 L, 3-4 ..... Blacksburg St. John's (5-2) 3-8-98 W, 9-1 (6) ..... Orlando, FL 4-29-01 W, 2-1 ..... Uniondale, NY 4-29-01 W, 2-1 ..... Uniondale, NY 4-27-02 W, 5-0 ..... Blacksburg 4-27-02 W, 7-1 ..... Blacksburg 4-6-03 L, 0-2 ..... Jamaica, NY 4-6-03 L, 1-3 ..... Jamaica, NY St. Joseph's (8-6) 4-20-96 L, 1-6 ..... Philadelphia, PA 4-20-96 L, 1-9 (5) ..... Philadelphia, PA 4-28-97 L, 0-9 (5) ..... Blacksburg 4-28-97 L, 4-14 (6) ..... Blacksburg 3-28-98 W, 2-1 ..... Philadelphia, PA 3-28-98 L, 2-5 ..... Philadelphia, PA 5-2-98 W, 8-0 (6) ..... Kingston, RI 3-27-99 W, 2-0 ..... Richmond, VA 4-12-99 W, 8-0 (5) ..... Blacksburg

4-12-99 W, 1-0 ..... Blacksburg

#### **Miscellaneous Records and Streaks**

Home       111-48 (.698)         Away	Tech's All-Time Varsity Record	
Neutral         96-88 (.522)           Versus Virginia Opponents         48-26 (.649)           Home vs. Virginia Opponents         29-13 (.690)           In Virginia         141-70 (.668)           In February         33-25 (.569)           In March         108-83 (.586)           In April         108-82 (.568)           In May         17-13 (.567)           Undefeated Months (min. 5 games)         April, 1999 (24-0)           In Season Openers         3-5 (.375)           In Home Openers         5-3 (.625)           In BIG EAST Play (3 years)         30-28 (.517)           In Atlantic 10 Play (5 years)         48-32 (.600)           In Conference Tournament Games         8-8 (.500)           Record When Scoring 0-3 Runs         69-177 (.280)           Record When Scoring 0-3 Runs         220-74 (.748)           Record When Allowing 0-3 Runs         220-74 (.748)           Record When Allowing 4-7 Runs         106-21 (.835)           Record When Scoring 8+ Runs         24-5 (.043)           Record When Scoring Margin is 1 Run         68-45 (.602)           Record When Scoring Margin is 5-7 Runs         51-36 (.586)           Record When Scoring Margin is 5-7 Runs         51-36 (.586)           Record When Scoring Margin is 5-7 Runs<	Home	111-48 (.698)
Versus Virginia Opponents       48-26 (.649)         Home vs. Virginia Opponents       29-13 (.690)         In Virginia       141-70 (.668)         In February       33-25 (.569)         In March       108-83 (.586)         In April       108-82 (.568)         In May       17-13 (.567)         Undefeated Months (min. 5 games)       April, 1999 (24-0)         In Season Openers       3-5 (.375)         In Home Openers       5-3 (.625)         In BIG EAST Play (3 years)       30-28 (.517)         In Atlantic 10 Play (5 years)       48-32 (.600)         In Conference Tournament Games       8-8 (.500)         Record When Scoring 0-3 Runs       69-177 (.280)         Record When Scoring 0-3 Runs       220-74 (.748)         Record When Scoring 4-7 Runs       106-21 (.835)         Record When Scoring 8+ Runs       245 (.043)         Record When Scoring Margin is 1 Run       68-45 (.602)         Record When Scoring Margin is 5-7 Runs       51-36 (.586)         Record When Scoring Margin is 5-7 Runs       51-36 (.586)         Record When Scoring Margin is 8+ Runs       26         April 2, 1999 through May 1, 1999       26         Longest Home Winning Streak       26         April 2, 1998 through April	Away	
Home vs. Virginia Opponents       29-13 (.690)         In Virginia       141-70 (.668)         In February       33-25 (.569)         In March       108-83 (.586)         In April       108-82 (.568)         In May       17-13 (.567)         Undefeated Months (min. 5 games)       April, 1999 (24-0)         In Season Openers       3-5 (.375)         In Home Openers       5-3 (.625)         In BIG EAST Play (3 years)       30-28 (.517)         In Atlantic 10 Play (5 years)       48-32 (.600)         In Conference Tournament Games       8-8 (.500)         Record When Scoring 0-3 Runs       69-177 (.280)         Record When Allowing 0-3 Runs       220-74 (.748)         Record When Scoring 4-7 Runs       106-21 (.835)         Record When Allowing 4-7 Runs       43-85 (.336)         Record When Scoring 8+ Runs       2-45 (.043)         Record When Scoring Margin is 1 Run       68-45 (.602)         Record When Scoring Margin is 5-7 Runs       51-36 (.586)         Record When Scoring Margin is 5-7 Runs       51-36 (.586)         Record When Scoring Margin is 8+ Runs       57-30 (.655)         Longest Winning Streak       26         April 2, 1999 through April 17, 1996       26         Longest Home W	Neutral	
In Virginia       141-70 (.668)         In February       33-25 (.569)         In March       108-83 (.586)         In April       108-82 (.568)         In May       17-13 (.567)         Undefeated Months (min. 5 games)       April, 1999 (24-0)         In Season Openers       3-5 (.375)         In Home Openers       5-3 (.625)         In BIG EAST Play (3 years)       30-28 (.517)         In Atlantic 10 Play (5 years)       48-32 (.600)         In Conference Tournament Games       8-8 (.500)         Record When Scoring 0-3 Runs       69-177 (.280)         Record When Scoring 0-3 Runs       220-74 (.748)         Record When Scoring 4-7 Runs       106-21 (.835)         Record When Scoring 8+ Runs       84-4 (.955)         Record When Scoring 8+ Runs       2-45 (.043)         Record When Scoring Margin is 1 Run       68-45 (.602)         Record When Scoring Margin is 5-7 Runs       51-36 (.586)         Record When Scoring Margin is 5-7 Runs       51-36 (.555)         Longest Winning Streak       26         April 2, 1999 through May 1, 1999       26         Longest Losing Streak       26         April 2, 1996 through April 17, 1996       26         Longest Home Winning Streak vs. Virginia Teams </td <td>Versus Virginia Opponents</td> <td></td>	Versus Virginia Opponents	
In February       33-25 (.569)         In March       108-83 (.586)         In April       108-82 (.568)         In April       108-82 (.568)         In May       17-13 (.567)         Undefeated Months (min. 5 games)       April, 1999 (24-0)         In Season Openers       3-5 (.375)         In Home Openers       5-3 (.625)         In BIG EAST Play (3 years)       30-28 (.517)         In Atlantic 10 Play (5 years)       48-32 (.600)         In Conference Tournament Games       8-8 (.500)         Record When Scoring 0-3 Runs       69-177 (.280)         Record When Scoring 0-3 Runs       220-74 (.748)         Record When Scoring 4-7 Runs       106-21 (.835)         Record When Scoring 8+ Runs       43-85 (.336)         Record When Scoring 8+ Runs       245 (.043)         Record When Scoring Margin is 1 Run       68-45 (.602)         Record When Scoring Margin is 2-4 Runs       99-87 (.532)         Record When Scoring Margin is 5-7 Runs       51-36 (.586)         Record When Scoring Margin is 8+ Runs       57-30 (.655)         Longest Winning Streak       26         April 2, 1999 through May 1, 1999       26         Longest Home Winning Streak       26         April 25, 1998 through April 17, 1	Home vs. Virginia Opponents	
In March       108-83 (.586)         In April       108-82 (.568)         In May       17-13 (.567)         Undefeated Months (min. 5 games)       April, 1999 (24-0)         In Season Openers       .3-5 (.375)         In Home Openers       .5-3 (.625)         In BIG EAST Play (3 years)       .0-28 (.517)         In Atlantic 10 Play (5 years)       .48-32 (.600)         In Conference Tournament Games       .8-8 (.500)         Record When Scoring 0-3 Runs       .69-177 (.280)         Record When Scoring 0-3 Runs       .220-74 (.748)         Record When Scoring 4-7 Runs       .106-21 (.835)         Record When Scoring 8+ Runs       .43-85 (.336)         Record When Scoring 8+ Runs       .245 (.043)         Record When Scoring Margin is 1 Run       .68-45 (.602)         Record When Scoring Margin is 2-4 Runs       .99-87 (.532)         Record When Scoring Margin is 5-7 Runs       .51-36 (.586)         Record When Scoring Margin is 8+ Runs       .26         April 2, 1999 through May 1, 1999	In Virginia	141-70 (.668)
In April       108-82 (.568)         In May       17-13 (.567)         Undefeated Months (min. 5 games)       April, 1999 (24-0)         In Season Openers       3-5 (.375)         In Home Openers       5-3 (.625)         In BIG EAST Play (3 years)       30-28 (.517)         In Atlantic 10 Play (5 years)       48-32 (.600)         In Conference Tournament Games       8-8 (.500)         Record When Scoring 0-3 Runs       69-177 (.280)         Record When Scoring 0-3 Runs       220-74 (.748)         Record When Scoring 4-7 Runs       106-21 (.835)         Record When Scoring 8+ Runs       43-85 (.336)         Record When Scoring 8+ Runs       84-4 (.955)         Record When Scoring Margin is 1 Run       68-45 (.602)         Record When Scoring Margin is 2-4 Runs       99-87 (.532)         Record When Scoring Margin is 5-7 Runs       51-36 (.586)         Record When Scoring Margin is 8+ Runs       26         April 2, 1999 through May 1, 1999       26         Longest Winning Streak       26         April 4, 1996 through April 17, 1996       26         Longest Home Winning Streak vs. Virginia Teams       26         April 25, 1998 through April 8, 2000       26         Longest Home Winning Streak vs. Virginia Teams       25	In February	
In May       17-13 (.567)         Undefeated Months (min. 5 games)       April, 1999 (24-0)         In Season Openers       3-5 (.375)         In Home Openers       5-3 (.625)         In BIG EAST Play (3 years)       30-28 (.517)         In Atlantic 10 Play (5 years)       48-32 (.600)         In Conference Tournament Games       8-8 (.500)         Record When Scoring 0-3 Runs       69-177 (.280)         Record When Scoring 4-7 Runs       106-21 (.835)         Record When Scoring 4-7 Runs       106-21 (.835)         Record When Scoring 8+ Runs       245 (.043)         Record When Scoring Margin is 1 Run       68-45 (.602)         Record When Scoring Margin is 5-7 Runs       51-36 (.586)         Record When Scoring Margin is 5-7 Runs       51-36 (.586)         Record When Scoring Margin is 8+ Runs       57-30 (.655)         Longest Winning Streak       26         April 2, 1999 through May 1, 1999       13         Longest Losing Streak       26         April 4, 1996 through April 17, 1996       26         Longest Home Winning Streak vs. Virginia Teams       26         April 25, 1998 through April 8, 2000       26         Longest Home Winning Streak vs. Virginia Teams       25	In March	108-83 (.586)
Undefeated Months (min. 5 games)       April, 1999 (24-0)         In Season Openers       3-5 (.375)         In Home Openers       5-3 (.625)         In BIG EAST Play (3 years)       30-28 (.517)         In Atlantic 10 Play (5 years)       48-32 (.600)         In Conference Tournament Games       8-8 (.500)         Record When Scoring 0-3 Runs       69-177 (.280)         Record When Scoring 4-7 Runs       106-21 (.835)         Record When Scoring 4-7 Runs       106-21 (.835)         Record When Scoring 8+ Runs       43-85 (.336)         Record When Scoring 8+ Runs       2-45 (.043)         Record When Scoring Margin is 1 Run       68-45 (.602)         Record When Scoring Margin is 5-7 Runs       51-36 (.586)         Record When Scoring Margin is 5-7 Runs       51-36 (.586)         Record When Scoring Margin is 8+ Runs       26         April 2, 1999 through May 1, 1999       26         Longest Winning Streak       26         April 4, 1996 through April 17, 1996       26         Longest Home Winning Streak vs. Virginia Teams       26         April 25, 1998 through April 8, 2000       26         Longest Home Winning Streak vs. Virginia Teams       26	In April	108-82 (.568)
In Season Openers	In May	17-13 (.567)
In Home Openers       5-3 (.625)         In BIG EAST Play (3 years)       30-28 (.517)         In Atlantic 10 Play (5 years)       48-32 (.600)         In Conference Tournament Games       8-8 (.500)         Record When Scoring 0-3 Runs       69-177 (.280)         Record When Scoring 4-7 Runs       106-21 (.835)         Record When Scoring 4-7 Runs       106-21 (.835)         Record When Scoring 8+ Runs       43-85 (.336)         Record When Scoring 8+ Runs       2-45 (.043)         Record When Scoring Margin is 1 Run       68-45 (.602)         Record When Scoring Margin is 5-7 Runs       51-36 (.586)         Record When Scoring Margin is 5-7 Runs       51-36 (.586)         Record When Scoring Margin is 8+ Runs       26         April 2, 1999 through May 1, 1999       13         Longest Losing Streak       26         April 4, 1996 through April 17, 1996       26         Longest Home Winning Streak       26         April 25, 1998 through April 8, 2000       26         Longest Home Winning Streak vs. Virginia Teams       25	Undefeated Months (min. 5 games)	April, 1999 (24-0)
In BIG EAST Play (3 years)       30-28 (.517)         In Atlantic 10 Play (5 years)       48-32 (.600)         In Conference Tournament Games       8-8 (.500)         Record When Scoring 0-3 Runs       69-177 (.280)         Record When Scoring 4-7 Runs       106-21 (.835)         Record When Scoring 8+ Runs       43-85 (.336)         Record When Scoring 8+ Runs       84-4 (.955)         Record When Scoring Margin is 1 Run       84-4 (.955)         Record When Scoring Margin is 2-4 Runs       99-87 (.532)         Record When Scoring Margin is 5-7 Runs       51-36 (.586)         Record When Scoring Margin is 8+ Runs       57-30 (.655)         Longest Winning Streak       26         April 2, 1999 through May 1, 1999       13         Longest Losing Streak       26         April 25, 1998 through April 17, 1996       26         Longest Home Winning Streak vs. Virginia Teams       26         April 25, 1998 through April 8, 2000       26         Longest Home Winning Streak vs. Virginia Teams       26         April 25, 1998 through April 8, 2000       26         Longest Home Winning Streak vs. Virginia Teams       26	In Season Openers	
In Atlantic 10 Play (5 years)       48-32 (.600)         In Conference Tournament Games       8-8 (.500)         Record When Scoring 0-3 Runs       69-177 (.280)         Record When Scoring 4-7 Runs       220-74 (.748)         Record When Scoring 4-7 Runs       106-21 (.835)         Record When Scoring 8+ Runs       43-85 (.336)         Record When Scoring 8+ Runs       84-4 (.955)         Record When Scoring Margin is 1 Run       68-45 (.602)         Record When Scoring Margin is 2-4 Runs       99-87 (.532)         Record When Scoring Margin is 5-7 Runs       51-36 (.586)         Record When Scoring Margin is 8+ Runs       57-30 (.655)         Longest Winning Streak       26         April 2, 1999 through May 1, 1999       13         Longest Losing Streak       26         April 25, 1998 through April 17, 1996       26         Longest Home Winning Streak vs. Virginia Teams       26         April 25, 1998 through April 8, 2000       26         Longest Home Winning Streak vs. Virginia Teams       26	In Home Openers	5-3 (.625)
In Conference Tournament Games       8-8 (.500)         Record When Scoring 0-3 Runs       69-177 (.280)         Record When Allowing 0-3 Runs       220-74 (.748)         Record When Scoring 4-7 Runs       106-21 (.835)         Record When Scoring 8+ Runs       43-85 (.336)         Record When Scoring 8+ Runs       84-4 (.955)         Record When Scoring Margin is 1 Run       84-4 (.955)         Record When Scoring Margin is 1 Run       68-45 (.602)         Record When Scoring Margin is 2-4 Runs       99-87 (.532)         Record When Scoring Margin is 5-7 Runs       51-36 (.586)         Record When Scoring Margin is 8+ Runs       57-30 (.655)         Longest Winning Streak       26         April 2, 1999 through May 1, 1999       13         Longest Home Winning Streak       26         April 4, 1996 through April 17, 1996       26         Longest Home Winning Streak       26         April 25, 1998 through April 8, 2000       26         Longest Home Winning Streak vs. Virginia Teams       25	In BIG EAST Play (3 years)	
Record When Scoring 0-3 Runs       69-177 (.280)         Record When Allowing 0-3 Runs       220-74 (.748)         Record When Scoring 4-7 Runs       106-21 (.835)         Record When Scoring 8+ Runs       43-85 (.336)         Record When Scoring 8+ Runs       84-4 (.955)         Record When Scoring Margin is 1 Run       84-4 (.955)         Record When Scoring Margin is 1 Run       68-45 (.602)         Record When Scoring Margin is 2-4 Runs       99-87 (.532)         Record When Scoring Margin is 5-7 Runs       51-36 (.586)         Record When Scoring Margin is 8+ Runs       57-30 (.655)         Longest Winning Streak       26         April 2, 1999 through May 1, 1999       13         Longest Home Winning Streak       26         April 4, 1996 through April 17, 1996       26         Longest Home Winning Streak       26         April 25, 1998 through April 8, 2000       26         Longest Home Winning Streak vs. Virginia Teams       25	In Atlantic 10 Play (5 years)	
Record When Allowing 0-3 Runs       220-74 (.748)         Record When Scoring 4-7 Runs       106-21 (.835)         Record When Allowing 4-7 Runs       43-85 (.336)         Record When Scoring 8+ Runs       84-4 (.955)         Record When Scoring Margin is 1 Run       84-4 (.955)         Record When Scoring Margin is 1 Run       68-45 (.602)         Record When Scoring Margin is 2-4 Runs       99-87 (.532)         Record When Scoring Margin is 5-7 Runs       51-36 (.586)         Record When Scoring Margin is 8+ Runs       57-30 (.655)         Longest Winning Streak       26         April 2, 1999 through May 1, 1999       13         Longest Losing Streak       13         April 4, 1996 through April 17, 1996       26         Longest Home Winning Streak       26         April 25, 1998 through April 8, 2000       26         Longest Home Winning Streak vs. Virginia Teams       25	In Conference Tournament Games	
Record When Scoring 4-7 Runs       106-21 (.835)         Record When Allowing 4-7 Runs       43-85 (.336)         Record When Scoring 8+ Runs       84-4 (.955)         Record When Scoring Margin is 1 Run       84-4 (.955)         Record When Scoring Margin is 1 Run       68-45 (.602)         Record When Scoring Margin is 2-4 Runs       99-87 (.532)         Record When Scoring Margin is 5-7 Runs       51-36 (.586)         Record When Scoring Margin is 8+ Runs       57-30 (.655)         Longest Winning Streak       26         April 2, 1999 through May 1, 1999       13         Longest Losing Streak       26         April 4, 1996 through April 17, 1996       26         Longest Home Winning Streak       26         April 25, 1998 through April 8, 2000       26         Longest Home Winning Streak vs. Virginia Teams       25	Record When Scoring 0-3 Runs	69-177 (.280)
Record When Allowing 4-7 Runs43-85 (.336)Record When Scoring 8+ Runs84-4 (.955)Record When Allowing 8+ Runs2-45 (.043)Record When Scoring Margin is 1 Run68-45 (.602)Record When Scoring Margin is 2-4 Runs99-87 (.532)Record When Scoring Margin is 5-7 Runs51-36 (.586)Record When Scoring Margin is 8+ Runs57-30 (.655)Longest Winning Streak26April 2, 1999 through May 1, 199913Longest Losing Streak13April 4, 1996 through April 17, 199626Longest Home Winning Streak26April 25, 1998 through April 8, 200025Longest Home Winning Streak vs. Virginia Teams25	Record When Allowing 0-3 Runs	
Record When Scoring 8+ Runs84-4 (.955)Record When Allowing 8+ Runs2-45 (.043)Record When Scoring Margin is 1 Run68-45 (.602)Record When Scoring Margin is 2-4 Runs99-87 (.532)Record When Scoring Margin is 5-7 Runs51-36 (.586)Record When Scoring Margin is 8+ Runs57-30 (.655)Longest Winning Streak26April 2, 1999 through May 1, 199913Longest Losing Streak13April 4, 1996 through April 17, 199626Longest Home Winning Streak26April 25, 1998 through April 8, 200025Longest Home Winning Streak vs. Virginia Teams25	Record When Scoring 4-7 Runs	106-21 (.835)
Record When Allowing 8+ Runs2-45 (.043)Record When Scoring Margin is 1 Run68-45 (.602)Record When Scoring Margin is 2-4 Runs99-87 (.532)Record When Scoring Margin is 5-7 Runs51-36 (.586)Record When Scoring Margin is 8+ Runs57-30 (.655)Longest Winning Streak26April 2, 1999 through May 1, 199913Longest Losing Streak13April 4, 1996 through April 17, 199626Longest Home Winning Streak26April 25, 1998 through April 8, 200025Longest Home Winning Streak vs. Virginia Teams25	Record When Allowing 4-7 Runs	43-85 (.336)
Record When Scoring Margin is 1 Run       68-45 (.602)         Record When Scoring Margin is 2-4 Runs       99-87 (.532)         Record When Scoring Margin is 5-7 Runs       51-36 (.586)         Record When Scoring Margin is 8+ Runs       57-30 (.655)         Longest Winning Streak       26         April 2, 1999 through May 1, 1999       13         Longest Losing Streak       13         April 4, 1996 through April 17, 1996       26         Longest Home Winning Streak       26         April 25, 1998 through April 8, 2000       26         Longest Home Winning Streak vs. Virginia Teams       25	Record When Scoring 8+ Runs	
Record When Scoring Margin is 2-4 Runs99-87 (.532)Record When Scoring Margin is 5-7 Runs51-36 (.586)Record When Scoring Margin is 8+ Runs57-30 (.655)Longest Winning Streak26April 2, 1999 through May 1, 1999Longest Losing Streak13April 4, 1996 through April 17, 1996Longest Home Winning Streak26April 25, 1998 through April 8, 2000Longest Home Winning Streak vs. Virginia Teams25	Record When Allowing 8+ Runs	2-45 (.043)
Record When Scoring Margin is 5-7 Runs       51-36 (.586)         Record When Scoring Margin is 8+ Runs       57-30 (.655)         Longest Winning Streak       26         April 2, 1999 through May 1, 1999       26         Longest Losing Streak       13         April 4, 1996 through April 17, 1996       26         Longest Home Winning Streak       26         April 25, 1998 through April 8, 2000       26         Longest Home Winning Streak vs. Virginia Teams       25	Record When Scoring Margin is 1 Run	
Record When Scoring Margin is 8+ Runs       57-30 (.655)         Longest Winning Streak       26         April 2, 1999 through May 1, 1999       26         Longest Losing Streak       13         April 4, 1996 through April 17, 1996       26         Longest Home Winning Streak       26         April 25, 1998 through April 8, 2000       26         Longest Home Winning Streak vs. Virginia Teams       25	Record When Scoring Margin is 2-4 Runs	
Longest Winning Streak26April 2, 1999 through May 1, 199913Longest Losing Streak13April 4, 1996 through April 17, 199626Longest Home Winning Streak26April 25, 1998 through April 8, 200025Longest Home Winning Streak vs. Virginia Teams25	Record When Scoring Margin is 5-7 Runs	51-36 (.586)
April 2, 1999 through May 1, 1999 Longest Losing Streak	Record When Scoring Margin is 8+ Runs	57-30 (.655)
Longest Losing Streak13April 4, 1996 through April 17, 199626Longest Home Winning Streak26April 25, 1998 through April 8, 200025Longest Home Winning Streak vs. Virginia Teams25	Longest Winning Streak	
April 4, 1996 through April 17, 1996 Longest Home Winning Streak	April 2, 1999 through May 1, 1999	
Longest Home Winning Streak	Longest Losing Streak	13
April 25, 1998 through April 8, 2000 Longest Home Winning Streak vs. Virginia Teams		
Longest Home Winning Streak vs. Virginia Teams 25	Longest Home Winning Streak	
	April 25, 1998 through April 8, 2000	
March 24, 1999 through April 17, 2003	Longest Home Winning Streak vs. Virginia Team	s 25
	March 24, 1999 through April 17, 2003	

5-7-99 5-8-99 4-24-00 4-24-00	L, 0-1Salem, VA W, 4-2Salem, VA W, 7-0Philadelphia, PA W, 5-3Philadelphia, PA	<b>Te</b> 4 4
St. Loui: 2-28-98	s (1-0) W, 19-3 (5) Atlanta, GA	4- 4- 3-
St. Pete 4-2-99 4-3-99	r's (2-0) W, 7-1 Blacksburg W, 1-0 (9) Blacksburg	4- 4- 4-
	ento State (0-1) L, 5-7Sunnyvale, CA	Te 3-9 2-2
Samford 3-21-98	d (1-0) W, 12-4 (5) Rock Hill, SC	3-9
San Jos 3-9-01 3-8-03	e State (0-2) L, 0-2 Sunnyvale, CA L, 0-2 Sunnyvale, CA	Te 3- Te
	ilara (0-1) L, 2-9Sunnyvale, CA	2-2 3-1
Seton H	lall (3-3)	Tro 3-
4-28-01 4-28-01 5-5-02 5-5-02 4-5-03 4-5-03	L, 0-5 S. Orange, NJ L, 2-3 S. Orange, NJ W, 3-2 (9)	U: 3-/ Vi 3-/
Siena (2 4-3-99 4-3-99	-	3- 4- 4- 4-
South C 5-6-00 5-6-00 2-28-01 2-28-01 3-2-03	arolina (1-4) L, 0-3Blacksburg L, 1-3Blacksburg W, 4-1 (9)Columbia, SC L, 1-2Columbia, SC L, 4-8Plant City, FL	4 5 4-2 4-2 Vi 3
	lorida (1-0) W, 5-2 Plant City, FL	3- 4- 4-
	astern Louisiana (0-1) L, 2-3 Monroe, LA	4- 4- 4-
3-20-99	n Mississippi (0-2) L, 0-6 Rock Hill, SC L, 0-2 Monroe, LA	4 4 4
Southwe 3-28-97	est Missouri (0-1) L, 1-3 Atlanta, GA	4- 4-
Southwe 3-10-98	est State (1-0) W, 7-3 (5)Orlando, FL	3-2
	rook (1-0) W, 4-0Blacksburg	Wa 2-2
Syracus	e (2-4)	W 3-
4-2-01 4-2-01 4-7-02 4-7-02 3-29-03 3-29-03	, 0	W 3- 3- 3- 3- 3-
Temple 4-21-96	L, 0-1 Philadelphia, PA	3- 2-2 2-2
4-21-96 4-24-97 4-24-97 3-29-98	W, 4-1 Blacksburg L, 1-2 (9) Philadelphia, PA	Ya 3-'
3-29-98 4-10-99		Yo
4-10-99	W, 8-1 Blacksburg	2-

4-23-00 L, 0-2 ..... Philadelphia, PA

4-23-00 L, 0-1 (9) ..... Philadelphia, PA

#### ennessee (5-4) 30-97 L, 0-17 (5) ..... Bristol, TN 30-97 L, 2-12 (5) ..... Bristol, TN 15-98 L, 0-8 (6) ..... Bristol, TN 15-98 L, 0-11 ..... Bristol, TN 14-99 W, 3-1 ..... Bristol, TN 5-00 W, 1-0 ..... Bristol, TN 18-01 W, 4-2 ..... Bristol, TN 17-02 W, 6-0 ..... Bristol, TN 23-03 W, 1-0 ..... Bristol, TN ennessee-Chattanooga (1-3) 9-00 W, 5-0 ..... Tampa, FL 24-01 L, 0-2 ..... Chattanooga, TN 9-02 L, 0-5 ..... Plant City, FL 23-03 L, 4-6 ..... Chattanooga, TN ennessee State (1-0) 16-01 W, 10-1 (5) ...... Rock Hill, SC ennessee Tech (1-1) 28-98 W, 4-2 ..... Atlanta, GA 19-99 L, 3-4 ..... Rock Hill, SC oy State (1-0) 18-00 W, 2-1 ..... Tallahassee, FL SL (0-1) 29-97 L, 2-11 (5) ..... Atlanta, GA llanova (2-7) 4-97 W, 3-2 ..... Ft. Myers, FL 8-97 L, 2-3 (8) ..... Ft. Myers, FL 8-01 L, 1-4 ..... Villanova, PA 8-01 L, 2-3 ..... Villanova, PA 14-02 L, 2-4 ..... Blacksburg 14-02 L, 2-4 ..... Blacksburg 10-02 W, 3-0 ..... Salem, VA 26-03 L, 7-10 ..... Villanova, PA 26-03 L, 1-6 ..... Villanova, PA rginia (7-6) 31-98 L, 1-5 ..... Blacksburg 31-98 L, 2-6 ..... Blacksburg 27-99 W, 1-0 ..... Charlottesville, VA 27-99 W, 1-0 ..... Charlottesville, VA 11-00 W, 5-3 ..... Blacksburg 11-00 W, 5-3 ..... Blacksburg 24-01 L, 2-4 (8) ..... Salem, VA 24-01 L, 1-3 ..... Salem, VA -3-02 L, 2-3 ..... Salem, VA -3-02 W, 2-1 (8) ..... Salem, VA 17-03 W, 6-5 ..... Blacksburg 17-03 L, 5-10 (6) ..... Blacksburg 19-03 W, 7-4 ..... Salem, VA agner (1-0) 22-96 W, 7-6 ..... Salem, VA ashington (0-1) 21-99 L, 0-5 ..... Gainesville, FL estern Michigan (0-1) 1-03 L, 1-5 ..... Plant City, FL inthrop (4-3) 12-96 L, 3-5 ..... Rock Hill, SC 12-96 L, 3-6 ..... Rock Hill, SC 16-97 L, 3-8 ..... Blacksburg 16-97 W, 10-6 ..... Blacksburg 17-01 W, 11-0 (5) ..... Rock Hill, SC 23-02 W, 10-0 (5) ..... Rock Hill, SC 23-02 W, 6-0 ..... Rock Hill, SC ale (1-0) 11-98 W, 8-0 (5) ..... Orlando, FL oungstown State (2-0) 18-00 W, 3-0 ..... Raleigh, NC 3-21-03 W, 9-0 (5) ..... Blacksburg

2004 opponents in bold

## **All-Time Letterwinners**

/ •		
Armes, Crystal 1998, 1999, 2000 Avent, Kim		Garland, Ter <b>Garofalo, S</b> i Gilliam, Catl Green, Mau
Beach, Crystal	9, 2000 1998 1996 9, 2001 2002	Hayden, We Holberton, S Huber, Chris Hudson, Sat Hurt, Tiffany
Colbert, Cara Crowder, Shannon Crowell, Clarisa	. 1996	Jenkins, Ang Johnson, Mi <b>Jones, Kath</b>
Diamond, Tina Dobbe, Ashlee	, 2002	Kallio, Jenni Koelemay, L Krumhardt, I
E Ellenberger, April 2000, 2001, 2002 Evans, Megan	2, 2003	Lawrence, E Love, Jaime Lowzinski, N

Farmer, Carmen ......... 2000, 2001, 2002, 2003

Flowers, Laura ...... 1997, 1998, 1999, 2000

A

G	
Garland, Terri	1996, 1997
Garofalo, Shanel	. 2001, 2002, 2003
Gilliam, Catherine	2001
Green, Maura	2001

#### Н

Hayden, Wendy	1996, 1997, 1998
Holberton, Shannon	
Huber, Christy	
Hudson, Sarah	1996, 1997, 1998, 1999
Hurt, Tiffany	1999, 2000, 2001, 2002

J	
Jenkins, Angie	1996
Johnson, Michelle	1997, 1998
Jones, Kathleen	2002, 2003

#### Κ

Kallio, Jennie 1996, 1997
Koelemay, Lauren 1998, 1999
Krumhardt, Kara 1997, 1998, 1999, 2000

#### L

Lawrence, Erin	2002
Love, Jaime	1999, 2000
Lowzinski, Mary 1998,	1999, 2000, 2001

#### Μ

Maynard, Katie	2003
McKenzie, Heather	1996
McKibben, Jennifer 1997,	1998
Meadows, Michelle 1997, 1998, 1999,	2000
Medina, Dawn 1996, 1997,	1998
Mills, Katie 1996,	1997
Murphy, Caitlin	2003

n	
Rhodes, Callie	2003
Rowley, Sara	1996, 1997
5	
Sanderson, Melissa	
Smith, Natalie	
Strang, Kristi	1996, 1997
Stone, Megan	2003
Т	
Terry Heather	2000

R

Terry, Heather	
Todd, Heather	. 2000, 2001, 2002, 2003
Trunnell, Christine	1996, 1997, 1998

#### V

Verbage, Ali	1998,	1999,	2000,	2001
Voorhees, Amy			2001,	2002

W	
Walsh, Theresa	2003
Weaver, Erin	. 1998
Weist, Allison 1997	, 1998
Whitaker, Michelle 1998, 1999, 2000	, 2001
Wolf, Sarah 1996	, 1997
Wylie, Mindi 2001, 2002	, 2003

2003 letterwinners returning for 2004 in bold

### **Across The Nation**

#### Hokies vs. the States

Tech's record vs. the teams from the 34 different states it has played

State Alabama Arizona Arkansas California Connecticut Delaware Florida Georgia Kentucky Illinois Indiana Iowa	Record 2-1 0-1 0-2 1-4 8-2 3-0 6-5 6-8 2-0 2-2 3-13 1-3	Pct. .667 .000 .200 .800 1.000 .545 .429 1.000 .500 .188 250	State Minnesota Mississippi Missouri New Jersey New York North Carolina Ohio Oklahoma Oregon Pennsylvania Rhode Island South Carolina	Record 1-0 0-2 1-1 9-7 35-10 28-15 19-5 1-1 1-1 31-29 14-6 8-10	Pct. 1.000 .500 .563 .778 .651 .731 .500 .500 .517 .700 .444
Georgia	6-8	.429	Oklahoma	1-1	.500
•					
Illinois	2-2	.500	Pennsylvania	31-29	.517
Indiana	3-13	.188	Rhode Island	14-6	.700
Iowa	1-3	.250	South Carolina	8-10	.444
Kansas	1-0	1.000	Tennessee	13-10	.565
Louisiana	1-3	.333	Virginia	48-26	.649
Maine	0-3	.000	Washington	0-1	.000
Maryland Massachusetts	1-4 12-18	.200 .400	West Virginia	5-4	.555
Michigan	3-6	.333		266-203	.567



Tech is 5-2 against Providence (above) and 14-6 against teams from the state of Rhode Island.

#### Hokies in the States Tech's record in the 18

states it has played in

State	Record	Pct.	Last			
Virginia	142-70	.670	2003			
Florida	28-24	.538	2003			
North Carolina	22-15	.595	2003			
Pennsylvania	14-16	.467	2003			
South Carolina	12-14	.462	2001			
Tennessee	13-10	.565	2003			
Georgia	8-12	.400	2000			
New York	7-5	.583	2003			
California	2-9	.182	2003			
Rhode Island	7-3	.700	2002			
Massachusetts	2-6	.333	2000			
New Jersey	3-5	.375	2003			
Ohio	3-3	.500	2000			
Louisiana	0-4	.000	2001			
West Virginia	1-3	.250	2000			
Connecticut	2-0	1.000	2002			
Indiana	0-2	.000	2002			
Maryland	0-2	.000	1997			
266-203 .567						

## **All-Time Award Winners**

-	ST All-Conference		2002	Clarisa Crowell, Ashlee	,	2003	Kelly Brown	OF
2001	Amy Voorhees	C (1st)		Carmen Farmer, Kathle	en Jones,		Megan Evans	С
2002	Clarisa Crowell	IF (2nd)		Amy Voorhees			Rachel Pacheco	DP
	Amy Voorhees	C (2nd)	2003	Crystal Beach, Megan I				
2003	Rachel Pacheco	DP (2nd)		Carmen Farmer, Shann			: 10 All-Conference	
				Kathleen Jones, Caitlin		1996	Melissa Sanderson	SS
-	ST All-Rookie			Rachel Pacheco, Callie		1997	Michelle Meadows	SS
2001	Shanel Garofalo	2B		Megan Stone, Heather	1000,	1000	Jennifer McKibben	C C
0000	Catherine Gilliam	P OF		Mindi Wylie		1998	Jennifer McKibben	OF
2003	Kelly Brown	OF	Vinninia	Tech All Academic Tech	-	1999	Ali Verbage	OF
	II-Northeast Region		1996	a Tech All-Academic Tean Aaron Blacka	1	1999	Bronwyn Blair Clarisa Crowell	U
2000	Bronwyn Blair	OF (1st)	1990	Kristi Strang			Ashlee Dobbe	P (R.O.Y.)
2000	Michelle Meadows	2B (1st)	1998	Michelle Meadows			Kara Krumhardt	3B
	Ashlee Dobbe	P (2nd)	1999	Crystal Armes		2000	Bronwyn Blair	OF
2001	Shanel Garofalo	2B (2nd)	2000	Kara Krumhardt		2000	Clarisa Crowell	OF
2001	Amy Voorhees	C (2nd)	2001	Crystal Armes			Ashlee Dobbe	P
2002	Clarisa Crowell	3B (1st)	2002	Ashlee Dobbe			Michelle Meadows	2B (P.O.Y.)
2002	Ashlee Dobbe	P (2nd)	2003	Kathleen Jones				28 (1.0.1.)
	Megan Evans	DP (2nd)				Atlantic	: 10 All-Tournament	
	Amy Voorhees	C (1st)	Virginia	a S.I.D. All-State		1998	Bronwyn Blair	OF
2003	Megan Evans	C (1st)	1996	Christine Trunnell	2B		Kara Krumhardt	3B
	Shanel Garofalo	3B (1st)	1997	Laura Flowers	1B		Michelle Meadows	2B
	Rachel Pacheco	DP (1st)		Kara Krumhardt	3B		Ali Verbage	OF
			1998	Bronwyn Blair	OF	1999	Bronwyn Blair	OF
Verizon	Academic All-American			Kara Krumhardt	3B		Clarisa Crowell	Р
1998	Michelle Johnson	P (3rd)		Michelle Meadows	2B		Tiffany Hurt	OF
	Michelle Meadows	2B (2nd)		Ali Verbage	OF	2000	Kara Krumhardt	3B
1999	Michelle Meadows	2B (1st)	1999	Clarisa Crowell	Р		Michelle Meadows	2B
2000	Michelle Meadows	2B (1st)		Ashlee Dobbe	Р			
2002	Ashlee Dobbe	P (1st)		Kara Krumhardt	3B (P.O.Y.)		ademic All-Conference	_
				Michelle Meadows	2B	1997	Michelle Johnson	P
	Academic District III		0000	Scot Thomas	Coach	1000	Christine Trunnell	2B
1998	Michelle Johnson	P	2000	Bronwyn Blair	OF	1998	Michelle Johnson	P
1999	Michelle Meadows	2B 3B		Clarisa Crowell	P and OF P		Kara Krumhardt Michelle Meadows	3B 2B
1999	Kara Krumhardt Michelle Meadows	3B 2B		Ashlee Dobbe Michelle Meadows	Р 2В (Р.О.Ү.)	1999	Kara Krumhardt	2B 3B
2000	Ashlee Dobbe	26 P		Scot Thomas	ZB (P.O.T.) Coach	1999	Michelle Meadows	3B 2B
2000	Michelle Meadows	2B	2001	Bronwyn Blair	OF	2000	Ashlee Dobbe	28 P
2002	Ashlee Dobbe	20 P	2001	Ashlee Dobbe	P	2000	Kara Krumhardt	3B
2002	Carmen Farmer	ss		Shanel Garofalo	2B		Michelle Meadows	2B (P.O.Y.)
	Amy Voorhees	C		Amy Voorhees	Č			28 (1.0.1.)
		Ū.	2002	Clarisa Crowell	3B	ECAC A	All-Star Team	
BIG EA	ST Academic All-Stars			Ashlee Dobbe	P	1997	Michelle Meadows	SS (1st)
2001	Crystal Armes, Bethany Bir	d.		Shanel Garofalo	2B	2001	Amy Voorhees	C (HM)
	Bronwyn Blair, Clarisa Crov			Scot Thomas	Coach		,	- ()
	Ashlee Dobbe, Carmen Fa			Amy Voorhees	C	NFCA A	All-Southeast Region	
	Catherine Gilliam, Mary Lo					1998	Ali Verbage	OF (1st)
	Amy Voorhees, Michelle W	'hitaker				1999	Ashlee Dobbe	P (2nd)
			•			•		

#### 2004 OVERNIGHT TRAVEL PLANS

#### Georgia Softball Invitational Athens, Ga.

Depart Feb. 12 for Athens, Ga. Best Western Colonial Inn • 706-546-7311 Return Feb. 15

#### Elon Invitational

Burlington, N.C. Depart Feb. 19 for Burlington, N.C. Best Western • 336-584-0151 Return Feb. 22

#### NFCA Leadoff Classic Columbus, Ga.

Depart Feb. 26 for Columbus, Ga. Wyndham Columbus • 706-324-1800 Return Feb. 29

#### Spring Break Trip **Rebel Spring Games and** Blue & Gold Classic

Kissimmee, Fla. and Miami, Fla. Depart March 5 for Kissimmee, Fla. Quality Suites - Maingate East • 407-396-8040 Depart March 10 for Miami, Fla. Wyndham Miami Airport • 305-870-8141 Return March 14

#### Boston College and Connecticut Depart March 26 for Waltham, Mass. Summerfield Suites - Wyndham • 781-290-0026 Depart March 27 for Vernon, Conn. Howard Johnson • 860-875-0781 Return March 28

#### Providence

Depart April 23 for Pawtucket, R.I. Comfort Inn • 401-723-6700 Return April 24

Notre Dame and Syracuse Depart April 29 for South Bend, Ind. Quality Suites • 574-288-3800 Depart May 1 for East Syracuse, N.Y. Wyndham Syracuse • 315-432-0200 Return May 2

#### **BIG EAST Tournament** Syracuse, N.Y.

Travel dates, as well as hotel accommodations are to be announced.

#### 2004 Virginia Tech Softball

## **Hokie Scoreboards**

L

L

20 at St. Joseph's \* 21 at Temple \*

1996

Record 16-32 / Atlantic 10 6-10 Coach Scot Thomas

	Record 16-32 / Atlantic 10	6-10		21 at lemple * L	
	Coach Scot Thomas			21 at Temple * L	
				24 LYNCHBURG W	
Feb.		L	0-10	24 LYNCHBURG W	
	22 at Carson-Newman	L	0-3	27 LA SALLE * L	
Mar.	1 LIBERTY	L	1-6	27 LA SALLE * L	
	1 LIBERTY	L	0-3		
	3 vs. North Carolina <sup>1</sup>	L	1-18	Home games in ALL CAPS	
	3 at Coastal Carolina 1	L	0-8	* - indicates an Atlantic 10 game	
	12 at Winthrop	L	3-5	<sup>1</sup> - at Coastal Carolina Tournament	
	12 at Winthrop	L	3-6	<sup>2</sup> - at Tidewater Classic at Hampton, Va.	
	15 vs. MdEastern Shore <sup>2</sup>	W	9-1	<sup>3</sup> - Radford Invitational at Salem, Va.	
	15 vs. UMass-Lowell <sup>2</sup>	W	5-4		
	16 vs. UMass-Lowell <sup>2</sup>	L	12-14	1997	
	18 CORNELL	L	1-3	Record 24-32 / Atlantic 10 8-8	3
	18 CORNELL	W	4-0	Coach Scot Thomas	
	22 vs. Wagner <sup>3</sup>	W	7-6		
	22 at Radford <sup>3</sup>	L	1-4	Feb. 26 at UNC Charlotte W	
	22 vs. Bucknell <sup>3</sup>	L	1-9	26 at UNC Charlotte L	
	22 vs. Davis & Elkins 3	W	13-4	Mar. 3 vs. Holy Family <sup>1</sup> W	1
	23 vs. Liberty <sup>3</sup>	L	1-6	3 vs. Holy Cross <sup>1</sup> L	
	24 FORDHAM *	w	6-5	4 vs. Monmouth <sup>1</sup> W	(
	24 FORDHAM *	Ŵ	7-4	4 vs. Villanova 1 W	ł
	30 at Dayton *	Ŵ	9-6	6 vs. Grand Valley <sup>1</sup> W	
	30 at Dayton *	Ŵ	6-5	6 vs. Holy Cross <sup>1</sup> W	
	31 ST. BONAVENTURE *	Ŵ	2-1	7 vs. Northwood <sup>1</sup> W	
	31 ST. BONAVENTURE *	Ŵ	6-1	7 vs. Gannon <sup>1</sup> L	
Apr.	2 N. CAROLINA A&T	Ŵ	9-1	8 vs. Monmouth <sup>1</sup> L	
	2 N. CAROLINA A&T	Ŵ	6-5	8 vs. Villanova 1 L	
	4 at Liberty	Ľ	1-8	12 at Liberty W	r -
	4 at Liberty	Ē	0-3	12 at Liberty W	
	6 MASSACHUSETTS *	Ē	1-10	13 GEORGE MASON L	
	6 MASSACHUSETTS *	Ē	0-16	13 GEORGE MASON L	
	7 RHODE ISLAND *	Ē	2-7	15 at Maryland L	
	7 RHODE ISLAND *	Ē	4-7	15 at Maryland L	
	10 at Marshall	Ē	2-3	16 at La Salle *	
	10 at Marshall	Ľ	0-3	16 at La Salle * W	,
	11 RADFORD	Ľ	6-7	21 vs. Akron <sup>2</sup> L	
	11 RADFORD	Ľ	2-11	21 vs. Maine <sup>2</sup>	
	15 MILLIGAN	Ĺ	4-10	22 vs. Coastal Carolina <sup>2</sup> L	
	15 MILLIGAN	Ľ	2-10	22 vs. Maine <sup>2</sup> L	
	17 HAMPTON	Ľ	4-7	22 vs. Maine 2 24 vs. Fordham * <sup>3</sup> W	,
	17 HAMPTON	Ŵ	4-7	24 vs. Fordham * <sup>3</sup> W	
	20 at St. Joseph's *	L	4-1 1-6	24 vs. Fordham 4 Vv 28 vs. SW Missouri 4 L	
	20 al SI. JUSEPITS	L	1-0		



The 1999 team won a school-record 54 games, including 26 in a row. The team also went a perfect 17-0 at home and finished second in the Atlantic 10.

1-9 0-1 0-1 10-5 9-1 3-6 1-9	28 vs. Maryland <sup>4</sup> 29 at Georgia Southern <sup>4</sup> 29 vs. SW Louisiana <sup>4</sup> Apr. 1 LIBERTY 1 LIBERTY 4 DAYTON * 6 at St. Bonaventure * 6 at St. Bonaventure *	L L L W L W W L	8-9 3-4 2-11 5-1 2-6 9-1 15-7 4-2 1-2
12-3 0-9 10-4 2-5 5-4 3-2 9-5 4-2 3-2 1-3 0-3	8 MARSHALL 12 at Rhode Island * 12 at Rhode Island * 13 at Massachusetts * 13 at Massachusetts * 13 at Massachusetts * 15 RADFORD 15 RADFORD 16 WINTHROP 16 WINTHROP 17 CAMPBELL 17 CAMPBELL 17 CAMPBELL 22 at North Carolina A&T 24 UNC GREENSBORO 26 TEMPLE * 26 TEMPLE * 28 ST. JOSEPH'S 28 ST. JOSEPH'S 30 vs. Tennessee <sup>5</sup> 30 vs. Tennessee <sup>5</sup>	- W W L L L L L L W W W W L L W L L L L	8-7 4-2 1-5 0-8 2-6 9-13 0-3 3-8 10-6 4-3 8-0 4-0 4-5 4-9 4-1 0-9 4-1 0-9 4-14 0-17 2-12
2-3 2-1 4-0 6-7 3-4 2-7 4-12 0-7 2-1 2-5	Home games in ALL CAPS * - indicates an Atlantic 10 game 1 - at Ft. Myers Tournament 2 - at Winthrop Tournament 3 - at Salem, Va. 4 - at Georgia Tech Buzz Classic 5 - State Line Classic at Bristol, Te. <b>1998</b>		
3-6 2-5 3-11	Record 32-31 / Atlantic 10 8 Coach Scot Thoma	S	
7-3 7-3 1-3	Feb. 20 vs. Akron <sup>1</sup> 20 vs. North Carolina <sup>1</sup> 21 vs. George Mason <sup>1</sup>	W W W	10-5 3-2 11-1

	20	vs. North Carolina '	w	3-2
	21	vs. George Mason 1	W	11-1
		vs. Georgia 1	L	3-4
	21	vs. Illinois-Chicago 1	L	1-9
	28	vs. Tennessee Tech <sup>2</sup>	W	4-2
	28	vs. Saint Louis <sup>2</sup>	W	19-3
Mar.	1	vs. Northwestern State <sup>2</sup>	L	2-4
	1	at Georgia State <sup>2</sup>	W	7-1
	1	vs. Georgia Tech <sup>2</sup>	L	1-2
	5	at Campbell	L	3-5
	5	at Campbell	L	3-12
	8	vs. Rhode Island <sup>3</sup>	W	4-2
	8	vs. St. John's <sup>3</sup>	W	9-1
	10	vs. Bloomsburg <sup>3</sup>	L	2-6
	10	vs. Southwest State 3	W	7-3
	11	vs. Yale 3	W	8-0
	11	vs. Maine <sup>3</sup>	L	0-1
	13	vs. Evansville <sup>4</sup>	L	1-2
	13	at Coastal Carolina 4	W	1-0
	14	vs. Evansville <sup>4</sup>	W	5-1
	14	at Coastal Carolina 4	W	5-1
	21	vs. NE Louisiana <sup>5</sup>	W	8-6
	21	vs. Samford <sup>5</sup>	W	12-4
	21	vs. Providence <sup>5</sup>	L	1-3
	22	vs. Coastal Carolina 5	W	6-5
	25	UNC CHARLOTTE	W	8-6
	25	UNC CHARLOTTE	L	2-5
1 miles	28	at St. Joseph's *	W	2-1
			and the second s	

#### Continued from previous page

	28 at St. Joseph's *	L	2-5
	29 at Temple *	Ĺ	1-2
	29 at Temple *	L	3-4
	31 VIRGINIA 31 VIRGINIA	L L	1-5 2-6
Apr.	2 at Radford	L	2-3
	2 at Radford	W	10-8
	5 FORDHAM *	W	13-5
	5 FORDHAM * 6 LA SALLE *	W W	11-1 5-1
	6 LA SALLE *	Ŵ	9-7
	10 at Dayton *	L	0-1
	10 at Dayton *	L	5-9
	12 ST. BONAVENTURE * 12 ST. BONAVENTURE *	W W	13-0 6-1
	15 vs. Tennessee 6	L	0-8
	15 vs. Tennessee 6	L	0-11
	18 MASSACHUSETTS * 18 MASSACHUSETTS *	L L	0-5 1-14
	20 RHODE ISLAND *	L	2-5
	20 RHODE ISLAND *	W	7-6
	21 at Liberty 21 at Liberty	L L	1-2 2-5
	21 at Liberty 24 RUTGERS 7	L	2-5 8-9
	25 EAST CAROLINA 7	W	4-3
	25 N. CAROLINA A&T 7	W	15-2
	26 RUTGERS <sup>7</sup> 26 EAST CAROLINA <sup>7</sup>	W W	13-10 4-3
	28 at UNC Greensboro	L	2-3
	28 at UNC Greensboro	L	0-2
Мау	1 vs. Massachusetts <sup>8</sup> 2 vs. Dayton <sup>8</sup>	L W	0-7 3-2
	2 vs. St. Joseph's <sup>8</sup>	Ŵ	8-0
	3 vs. Massachusetts 8	L	1-3
Hom	e games in ALL CAPS		
	dicates an Atlantic 10 game		
1 - Tri	angle Classic at Durham, N.C	С.	
	Georgia State Tournament abel Spring Games at Orland	e Ele	
	Coastal Carolina Tournamen		
⁵ - at	Winthrop Tournament		
	ate-Line Classic at Bristol, Te	nn.	
	ıdson Hokie Softball Classic lantic 10 Championship at Ki	naston.	R.I.
		.geteri,	
	<b>1999</b> Record 54-16 / Atlantic 10 1	1-2 (2n	d)
	Coach Scot Thoma		u)
Feb.	17 at Georgia Tech	L	4-5
Teb.	17 at Georgia Tech	Ŵ	3-2
	19 at #20 Florida 1	L	1-2
	19 vs. #20 Florida <sup>1</sup>	L W	0-3
	20 vs. #4 Michigan <sup>1</sup> 20 vs. #4 Michigan <sup>1</sup>	L	6-2 0-5
	21 vs. #3 Washington 1	L	0-5
	26 vs. George Mason <sup>2</sup>	W	1-0
	26 vs. Marshall <sup>2</sup> 27 vs. Delaware <sup>2</sup>	W W	3-0 7-3
	28 vs. Ohio University <sup>2</sup>	Ŵ	5-0
	28 vs. Delaware <sup>2</sup>	w	11-3
Mar.	<ul> <li>28 vs. East Carolina <sup>2</sup></li> <li>6 vs. Georgia Tech <sup>3</sup></li> </ul>	L W	2-4 10-6
mai.	6 vs. Evansville 3	L	1-6
	7 vs. Pittsburgh <sup>3</sup>	W	3-0
	<ul> <li>7 vs. Loyola-Chicago <sup>3</sup></li> <li>7 at Georgia State <sup>3</sup></li> </ul>	W W	4-0 3-0
	10 at Florida A&M	W	4-0
	10 at Florida A&M	W	8-1
	12 vs. Central Michigan <sup>4</sup> 12 vs. Florida A&M <sup>4</sup>	L W	0-4
	13 vs. Kansas <sup>4</sup>	W	3-1 3-2
	13 vs. Georgia State 4	W	4-0
	14 vs. Florida Atlantic <sup>4</sup> 19 vs. Elon <sup>5</sup>	L W	1-4
	13 VS. EI011 ~	VV	4-0



The 2002 team went 42-18 overall and made it to the championship game of the BIG EAST Softball Championship upsetting top-seeded Notre Dame and No. 2 seed Villanova en route to the runner-up trophy.

		-	<u> </u>
	19 vs. Tennessee Tech <sup>5</sup>	L	3-4
	20 vs. #19 Southern Miss <sup>5</sup>	L	0-6
	20 vs. Coll. of Charleston <sup>5</sup>	W	5-1
	24 LIBERTY	W	4-3
	24 LIBERTY	W	1-0
	26 vs. Boston College <sup>6</sup>	W	1-0
	26 vs. George Mason 6	W	3-0
	26 vs. Brown <sup>6</sup>	W	1-0
	27 vs. Boston College 6	W	2-0
	27 vs. St. Joseph's 6	W	2-0
	31 at George Mason	W	2-1
	31 at George Mason	L	0-1
Apr.	2 BROWN <sup>7</sup>	W	17-5
	2 SAINT PETER'S 7	W	7-1
	3 SIENA	W	4-0
	3 SIENA	W	5-0
	3 SAINT PETER'S	W	1-0
	6 RADFORD	W	6-1
	6 RADFORD	W	8-0
	10 TEMPLE *	W	4-0
	10 TEMPLE *	W	8-1
	12 ST. JOSEPH'S *	W	8-0
	12 ST. JOSEPH'S *	W	1-0
	14 vs. Tennessee <sup>8</sup>	W	3-1
	17 at Fordham *	W	11-1
	17 at Fordham *	W	4-0
	18 at La Salle *	W	6-0
	18 at La Salle *	W	4-1
	21 UNC GREENSBORO	W	1-0
	21 UNC GREENSBORO	W	3-0
	24 at St. Bonaventure *	Ŵ	5-0
	24 at St. Bonaventure *	Ŵ	7-5
	25 DAYTON *	Ŵ	4-2
	25 DAYTON *	Ŵ	10-0
		••	

3-4 0-6 5-1 4-3 1-0 1-0 3-0 1-0 2-0	May	27 at 1 1 at 1 2 at 1 2 at 1 7 vs. 8 vs.	Virginia Virginia Rhode Island * Massachusetts * Massachusetts * . St. Joseph's <sup>9</sup> . Dayton <sup>9</sup> . St. Joseph's <sup>9</sup>	W W W L L L W W	1-0 1-0 5-0 3-0 0-3 1-4 0-1 5-0 4-2
2-0			. Massachusetts <sup>9</sup>	L	0-2
2-1		0.0.		-	• -
0-1 7-5 7-1 4-0 5-0 1-0 6-1 8-0 4-0 8-1 8-0 1-0 3-1 11-1 4-0	* - inc <sup>1</sup> - at l <sup>2</sup> - at <sup>3</sup> - at <sup>4</sup> - at <sup>5</sup> - at <sup>6</sup> - Sp <sup>7</sup> - Hu <sup>8</sup> - Sta	dicates a J. of Flo East Ca Georgia Florida Winthro ports Plu Idson H ate-Line antic 10	s in ALL CAPS an Atlantic 10 gam orida Classic arolina-Pirate Class a State Tournamen State Invitational op Tournament us Classic at Richn lokie Softball Class o Classic at Bristol, o Championship at <b>2000</b> d 41-22 / Atlantic 10 <b>Coach</b> Scot Thor	sic t nond, Va. ic Tenn. Salem, Va. 0 12-4 (2nd)	
6-0 4-1 3-0 5-0 7-5 4-2	Feb.	18 vs. 19 vs. 19 vs. 20 vs. 26 RA	Ball State <sup>1</sup> Youngstown State UNC Greensboro UNC Charlotte <sup>1</sup> Alabama <sup>1</sup> ADFORD ADFORD		3-4 3-0 4-0 0-1 10-2 7-0

#### Winning and Losing Streaks

8.28

onges	st Winning Streaks:	
1.	Feb. 26-April 26, 1999	26
2.	March 10-March 20, 2002	13
3.	April 24-May 10, 2002	12
4.	March 20-March 31, 1999	. 9
5.	March 24-April 2, 1996	. 8
6.	March 22-April 2, 2001	. 7
7.	April 24-April 30, 2000	. 6
	March 3-March 9, 2001	. 6
	March 21-March 25, 2003	. 6

#### Longest Losing Streaks:

<b>U</b>		
1.	April 4-April 17, 1996	. 13
2.	Feb. 23-March 9, 2003	. 10
3.	Feb. 22-March 12, 1996	8
4.	April 12-April 16, 1997	6
	March 28-April 2, 1998	6
6.	March 13-March 16, 1997	5
	April 15-April 20, 1998	5
8.	seven times	4
	(last: April 24-April 28, 2001)	

40 2004 Virginia Tech Softball

L

Mar	4 vs. Kentucky <sup>2</sup>	W	6-3		23	vs. Marshall 2	W	9-4	1	24	at Charlotte	w	8-1
	4 vs. Notre Dame <sup>2</sup>	L	0-1			vs. Liberty <sup>2</sup>	Ŵ	2-1	Mar.		vs. Middle Tenn. St. 2	Ŵ	2-1
	5 vs. Tennessee <sup>2</sup>	W	1-0			vs. UT-Chattanooga <sup>2</sup>	L	0-2			vs. Arkansas <sup>2</sup>	L	0-5
	5 vs. Notre Dame <sup>2</sup>	L	0-3		24	vs. Kentucky <sup>2</sup>	W	3-0		7	vs. Purdue <sup>3</sup>	L	6-7
	9 vs. UT-Chattanooga 3	W	5-0			vs. Marshall <sup>2</sup>	L	2-3		7	vs. Northern Illinois 3	W	5-4 (9)
	9 vs. Florida 3	L	2-3		28	at #16 South Carolina	W	4-1		8	vs. Oklahoma State 3	L	2-8
	10 vs. Florida Atlantic <sup>3</sup>	W	1-0			at #16 South Carolina	L	1-2		8	vs. South Florida 3	W	5-2
	10 vs. Boston <sup>3</sup>	w	4-3	Mar.		vs. Delaware 3	W	11-0		9	vs. Chattanooga 3	L	0-5
	11 vs. Michigan State <sup>3</sup>		2-3			vs. Cornell <sup>3</sup>	W	2-0		10	vs. Hofstra 3	W	6-0
	<ul> <li>11 vs. #17 Oklahoma State <sup>3</sup></li> <li>12 vs. Florida <sup>3</sup></li> </ul>	<sup>3</sup> W	2-1 0-7			vs. Marist <sup>3</sup>	W	8-2		10	vs. Georgia State 3	W	4-0
	17 vs. Northern Iowa 4	Ŵ	4-1			vs. Radford <sup>3</sup> vs. Akron <sup>3</sup>	W	4-0 7-1		15	STONY BROOK 4	W	4-0
	17 vs. Bethune-Cookman <sup>4</sup>	Ŵ	4-1		-	vs. Long Beach State <sup>4</sup>	Ŵ	2-1		-	AKRON ⁴	W	2-0
	17 vs. Maryland <sup>4</sup>		2-10			vs. #24 Oregon <sup>4</sup>	L	2-3		16	CANISIUS ⁴	W	4-0
	18 vs. Troy State <sup>4</sup>	Ŵ.	2-1			vs. San Jose State 4	Ľ	0-2		24	at Providence *	W	3-0
	18 vs. Furman <sup>4</sup>	Ŵ	5-0			vs. #12 lowa 4	Ē	1-4		24	at Providence *	W	4-3
	19 vs. Georgia State 4	L	1-4			vs. #24 Oregon 4	W	8-7			LIBERTY		12-1 (5)
	22 GEORGĚ MASON	W	8-0		11	vs. #12 Iowa 4	L	1-6			LIBERTY		10-0 (5)
	22 GEORGE MASON	W	6-2		16	vs. Tennessee State 5	W	10-1			GARDNER-WEBB	W	8-0 (5)
	24 vs. Connecticut <sup>5</sup>	L	0-1		17	at Winthrop ⁵	W	11-0			RADFORD	W	8-0 (6)
	24 vs. Georgia State <sup>5</sup>	L	1-4			vs. Bowling Green ⁵	W	5-1			GARDNER-WEBB	W	8-0 (6)
	25 vs. Evansville <sup>5</sup>	L	1-9			vs. Illinois 5	L	0-3			RADFORD		15-0 (5)
	25 vs. North Carolina <sup>5</sup>	L	0-5			HARTFORD	W	7-0	Apr.		vs. Virginia 5	L	2-3
	29 at Marshall	w	1-0			HARTFORD	W	5-0			vs. Virginia 5	W	2-1 (8)
	29 at Marshall	L	0-2			BOSTON COLLEGE *	W	2-1			at Connecticut *	W	7-5
Apr	31 #24 EAST CAROLINA 6 1 HARVARD 6	W W	4-1 11-1			BOSTON COLLEGE * CONNECTICUT *	Ŵ	8-0 3-2		-	at Connecticut *	W	3-0
Apr.	1 LIBERTY <sup>6</sup>	Ŵ	5-0			CONNECTICUT *	Ŵ	3-2			at Syracuse *	L	0-5
	2 LIBERTY <sup>6</sup>	Ŵ	4-3	Apr.		SYRACUSE *	Ŵ	5-4			at Syracuse *	L W	0-3 9-3
	2 #24 EAST CAROLINA 6	Ŵ	3-0	<i>i</i> .pr.		SYRACUSE *	Ľ	0-2			JAMES MADISON		
	8 MASSACHUSETTS *	L	5-7			EAST TENNESSEE ST.	Ŵ	8-0			JAMES MADISON RUTGERS *	Ŵ	10-2 (6)
	8 MASSACHUSETTS *	W	3-1			EAST TENNESSEE ST.	W	2-0		-			3-1 1-5
	9 RHODE ISLAND *	W	5-1		7	at Rutgers *	W	1-0			RUTGERS * VILLANOVA *	L	2-3
	9 RHODE ISLAND *	W	3-0		7	at Rutgers *	L	1-3			VILLANOVA *	L	2-3
	11 VIRGINIA	W	5-3		8	at Villanova *	L	1-4			vs. Tennessee <sup>6</sup>	Ŵ	6-0
	11 VIRGINIA	W	5-3			at Villanova *	L	2-3			at Notre Dame *	L	0-8 (5)
	16 at Dayton *	L	1-2			RADFORD 6	W	9-0			at Notre Dame *	i	0-10 (5)
	16 at Dayton *	W	5-3			EAST CAROLINA 6	L	0-2		21		Ŵ	4-0
	19 at Liberty	W	2-0			EAST CAROLINA 6	W	7-6		21			1-2 (10)
	19 at Liberty		12-0 0-2				W	8-0 4-2			at Radford		11-2 (5)
	23 at Temple * 23 at Temple *	L	0-2		21	vs. Tennessee <sup>7</sup> #11 NOTRE DAME *	L	4-2 0-5			at Radford	Ŵ	7-1
	24 at St. Joseph's *	Ŵ	7-0			#11 NOTRE DAME	Ĺ	0-3			at East Tennessee St.	W	10-1 (6)
	24 at St. Joseph's *	Ŵ	5-3			PITTSBURGH *	Ŵ	0-4 5-0			at East Tennessee St.	Ŵ	6-0
	29 LA SALLE *		12-2			PITTSBURGH *	Ŵ	2-1			ST. JOHN'S *	W	5-0
	29 LA SALLE *	W	8-0			vs. Virginia <sup>8</sup>	Ľ	2-4		27	ST. JOHN'S *	W	7-1
	30 FORDHAM *		10-1		24	vs. Virginia 8	L	1-3			vs. Boston College * 7	W	1-0
	30 FORDHAM *	W	11-2			at Seton Hall *	L	0-5		28	vs. Boston College * 7	W	4-3
May		L	0-3		28	at Seton Hall *	L	2-3	May	5	SETON HALL *	W	3-2 (9)
	6 #25 SOUTH CAROLINA	L	1-3			at St. John's *	W	2-1		5	SETON HALL *	W	1-0 (9)
	7 ST. BONAVENTURE *	W	4-3			at St. John's *	W	2-1			vs. Notre Dame <sup>8</sup>	W	8-3
	7 ST. BONAVENTURE *		10-0	Мау		PROVIDENCE *	W	2-0		10	vs. Villanova <sup>8</sup>	W	3-0
	11 vs. Dayton <sup>7</sup>	w	4-0		6	PROVIDENCE *	W	3-0		11	vs. Notre Dame <sup>8</sup>	L	1-2
	12 at Massachusetts <sup>7</sup> 12 vs. Dayton <sup>7</sup>	L W	2-6 1-0	Home		mod in ALL CARS				11	vs. Notre Dame <sup>8</sup>	L	1-3
	13 at Massachusetts <sup>7</sup>	L	0-6			<i>mes in ALL CAPS</i> <i>s BI</i> G EAST game			Hom	- <b>a</b>	mes in ALL CAPS		
	15 at Massachusetts	L	0-0	<sup>1</sup> Man	di G	ras Classic at Monroe, La	,				es BIG EAST game		
Hon	ne games in ALL CAPS					Classic at Chattanooga,					Classic at Raleigh, N.C.		
	ndicates an Atlantic 10 game					assic at Virginia Beach, V					lassic at Chattanooga, Te	nn.	
1 - L	INC/Triangle Classic at Raleigh,	N.C.				at Sunnyvale, Calif.			<sup>3</sup> Spe	edli	ne Invitational at Plant Ci	tv. Fla	
	tate Line Classic at Bristol, Teni					o Invitational at Rock Hill,	S.C.		4 Hok	ie C	Classic at Blacksburg, Va.	,,	
	peedline Invitational at Tampa,					-Hokie Classic at Blacksb		a.	5 at S	alei	n, Va.		
	SU Invitational at Tallahassee, I					ne Classic at Bristol, Tenr	п.				ine Classic at Bristol, Teni	٦.	
	Georgia Tech Buzz Classic at Atl			<sup>8</sup> at S	alen	n, Va.					town, Pa.		
	ludson-Hokie Classic at Blacks					2002			<sup>®</sup> BIG	ΕA	ST Softball Tournament @	🦻 Sale	em, Va.
′ - A	tlantic 10 Championship at Aml	herst, Ma	ISS.		<b>n</b>	2002	0 0 (44	L. )	<b>F</b> 7	n	<b>ND</b>	~ 7	
	2001				нес	cord 42-18 / BIG EAST 1		n)	For	- 1	<b>03</b> results, see page 2		
	Record 36-23 / BIG EAST 12	_8 (5th)				Coach Scot Thomas	<b>)</b>						7
	Coach Scot Thomas	-0 (301)		Date		Opponent	W/I	Score					
					15	vs. Miami, Ohio <sup>1</sup>	L	6-7					
Date	e Opponent	W/L So	ore	. 00.		vs. Elon <sup>1</sup>	Ŵ	15-4					
	. 16 vs. SE Louisiana <sup>1</sup>	L	2-3			vs. East Carolina 1	L	2-3					
	16 vs. #21 Southern Miss 1	L	0-2			vs. Miami, Ohio 1		10-2 (5)	1 6.53				
	17 vs. Arkansas <sup>1</sup>	L	0-1			vs. Long Island <sup>1</sup>	L	3-5		a.			
	17 vs. Northern Iowa 1	L	0-2			at Winthrop		10-0 (5)		(ALA)	<b>FTB</b>		1
	21 RADFORD	W	2-0			at Winthrop	w	6-0		and a			

21 RADFORD

W

14-4

23 at Winthrop

24 at Charlotte

2004 Virginia Tech Softball 41

6-0

W 8-5 (9)

W

## **The BIG EAST Conference**

#### As The BIG EAST

Conference celebrates its 25th anniversary in 2003-04, it takes pride in its long list of accomplishments. Providing opportunities to excel amongst the nation's best, both athletically and academically, has always been its mission.

Since opening its doors in 1979, the league has won 22 national championships in six different sports and 118 studentathletes have won individual national titles.

The BIG EAST has always been able to boast that some of its best students are also some of its best athletes. More than 300 student-athletes have earned Academic All-America honors, including former Hokie Ashlee Dobbe, who earned firstteam recognition in 2002.

A BIG EAST student-athlete has won the Honda-Broderick Cup as Collegiate Woman of the Year four times, the last by Notre Dame soccer player Cindy Daws in 1997-98.

The BIG EAST continued to thrive amongst the nation's elite in 2002-03. It became the first conference to win the men's and women's NCAA titles and the men's NIT Championship in the same year. The Syracuse men won their first national title, the UConn women took home their fourth national title and St. John's won the NIT for the sixth time. The BIG EAST has won each of the last four women's basketball titles.

In the classroom, 21 studentathletes earned 2002-03 Academic All-America honors, including 10 who garnered first team accolades. UConn's Diana Taurasi was the consensus national player of the year in women's basketball. Additionally, she was the women's basketball Honda Award winner.

The BIG EAST became a reality on May 31, 1979, following a meeting of athletic directors from Providence College, St. John's, Georgetown and Syracuse Universities. Seton Hall, Connecticut and Boston College completed the original seven school alliance.

After one season, Villanova was added and began play in 1980-81. Two seasons later, Pittsburgh joined the group and started competition in '82-83. Miami was admitted in 1990 and began BIG EAST competition in '91-92. Rutgers, West Virginia and Notre Dame joined in '94 and started to compete in '95-96. Virginia Tech became the league's 14th full member in 2000-01.

The BIG EAST Conference has enjoyed a leadership role nationally. Its student athletes own significantly high graduation rates and their record of scholastic achievement notably reflect a balance between intercollegiate athletics and academics. More than 500 BIG EAST athletes have earned All-America recognition and dozens have won individual NCAA national championships.

Several BIG EAST athletes have earned gold medals in the summer Olympiads in Sydney in 2000, Atlanta in '96, Barcelona in '92, Seoul in '88 and Los Angeles in '84.

The BIG EAST has its headquarters in Providence, R.I., where the conference administers to more than 5,500 athletes in 23 sports.

#### **COMMUNICATIONS OFFICE**

Conference Communications Phone	(401) 453-0660
Communications Fax	(401) 751-8540
BIG EAST Softball on the Internet	www.bigeast.org
Softball Contact	Doug Richards



#### Softball Contact

Doug Richards — Communications Assistant Office Phone: (401) 453-0660 E-Mail Address: drichards@bigeast.org

#### Mailing Address

The BIG EAST Conference 222 Richmond St. Providence, RI 02903

### The BIG EAST Softball Championship

After successful 2002 and 2003 tournaments in Salem, Va., the BIG EAST Softball Championship moves north to Syracuse, N.Y.

This year, the top four teams in the conference will meet at Skytop Stadium for a three-day, double-elimination tournament to determine the conference's automatic bid to the NCAA Championships.

Last year, Notre Dame, the top seed, won the tournament,

42

while, Villanova, the No. 3 seed, made it to the championship game.

In the opener, No. 3 Villanova downed No. 2 Boston College, 7-1 before No. 1 Notre Dame beat Seton Hall, 9-0, in five innings.

On the second day, the Irish held on to beat 'Nova, 9-7. Boston College rallied to eliminate Seton Hall, 4-3, in the second game of the day. The Wildcats then advanced to the

The 2004 BIG EAS #2.Seed Game 1 • Thur.; TBA	Tournament •	Syracuse, N.Y. • I	May 13-15, 2004
#Sæd	Game 3 • Fri.; TBA	Winner Gane#3	
Game 2 • Thur.; TBA #4Seed	Jwinner Gane#2 Lozer Gane#3	Game 6 • Sat.;TBA	Cane 7 • TBA
Iceer Caue#1 Game 4 • Fri.; TBA	Game 5 • Fri.; TBA	Winner Gane #5	(ifi <del>nessay</del> )

championship game with a 3-0 win over the Eagles.

On the final day, Notre Dame captured a 3-2 win over Villanova in nine innings. Notre Dame's Andrea Loman was named the most outstanding player of the tournament for the second year in a row.

Both Notre Dame and Boston College received bids to the NCAA Regionals.



The Softball Stadium at Skytop at Syracuse University is home to the BIG EAST Softball Championship this year.

## **Tech Softball Facilities**

The Virginia Tech softball team has the luxury of playing and practicing in some of the finest facilities on the east coast. Using the Tech Softball Field, Rector Field House and the Jim "Bulldog" Haren weight room, the Hokies train with the best in preparing to win championships.

The Tech Softball Field is a great complex that just keeps getting better. A new backstop and padding was installed in 2001 to give fans more protection when enjoying a game.

The field has a playing surface that is properly maintained and upgraded as needed. Tech also has one of the best field crews around.

The dugouts, faced with Hokie stone, are complete with bathrooms, water fountains and equipment rooms. They are ADA accessible and have access to separate bullpens.

The field, which was completed in the fall of 1997, has dimensions of 200 feet down the lines and 220 feet to center field. Over the past five seasons at home, the Hokies have compiled a record of 81-17 (.827), including a 17-0 campaign in 1999, a 20-3 record in





With permanent seat-back bleachers, handicap accessibility and a modern press box, Tech Softball Park has become one of the best facilities around and always draws great crowds to Hokie softball games (left).

2000, 18-4 in 2001 and a 16-3 season in 2002.

In 1999, permanent bench-back seats were added. With the new bleachers, the complex can easily hold up to 500 fans.

At the top of the new seats is a prefabricated, 8-by-18 foot press box. Complete with power and phone lines, it accommodates all the needs of the media. The press box also has Ethernet cable, which allows for live stats of every home game on hokiesports.com.

A state-of-the-art scoreboard was installed during the 1998 season, making it easier for coaches, players and fans to keep up with the game.

**Individual Game Records** 

When weather doesn't allow for outdoor practice, the team moves into Rector Field House.

Located adjacent to the playing field, the field house has an artificial surface, batting cages and ample room for drills. It is also equipped with a training room.

This year, the Hokies will have use of new batting cages, located behind their dugout.

Thanks to a generous donation, Tech will have another great tool in helping them achieve their goals.

On-site dressing rooms, permanent bathrooms and concession stands, as well as lights are still possible future projects.

**Team Game Records** 

#### Most At Bats 41, vs. Radford (3/30/02) Most Runs 17, vs. Brown (4/2/99) Most Hits 23, vs. Radford (3/30/02) Most RBI 15, vs. Radford (3/30/02) & Brown (4/2/99) Most Doubles 7, vs. James Madison (4/10/02) Most Triples 2, vs. Radford (3/29/02) & Hartford (3/22/01) Most Home Runs 3, on many occasions Most Stolen Bases 4, vs. NC A&T (4/25/98) & UConn (4/12/03) **Most Innings** 10.0, vs. Connecticut (3/31/02)

#### Most At Bats 6, Bronwyn Blair vs. Brown (4/2/99) Most Runs 4, Shanel Garofalo vs. Radford (3/30/02) Most Hits 5, Shanel Garofalo vs. Radford (3/30/02) Most RBI 7, Jennifer McKibben vs. Fordham (4/5/98) Most Doubles 2, on many occasions Most Triples 1, on many occasions Most Home Runs 2, on many occasions Most Walks 4, Megan Evans vs. St. John's (4/27/02) Most Times Hit By Pitch 3, Carmen Farmer vs. Syracuse (4/2/01)

#### The Tech Softball Park Recor Most Sacrifice Flies 1, on many occasions **Most Sacrifice Bunts** 2, on many occasions Most Stolen Bases 3, Bronwyn Blair vs. George Mason (3/20/00) Most Innings Pitched 10.0, Ashlee Dobbe vs. Connecticut (3/3101) Most Hits Allowed 14, Michelle Johnson vs. Rutgers (4/24/98) Most Walks Allowed 7, Christy Huber vs. La Salle (4/6/98) **Most Strikeouts** 14, Clarisa Crowell vs. Liberty (3/24/99) Most Home Runs Allowed 3, Katie Maynard vs. Syracuse (3/29/03) **Most Batters Faced** 39, Ashlee Dobbe vs. Connecticut (3/31/01) **Most Errors** 3, on many occasions

## Administration



Charles Steger University President



Jim Weaver Director of Athletics



Sharon McCloskey Senior Associate Director of Athletics



**David Chambers** Senior Associate Director of Athletics for External Affairs



**Tom Gabbard** Associate Director of Athletics for Internal Affairs



Jon Jaudon Associate Director of Athletics for Administration



John Ballein Associate Director of Athletics for Football Operations



Randy Butt Associate Director of Athletics for Financial Affairs



*Tim East* Assistant Director of Athletics for Marketing and Promotions



*Tim Parker* Assistant Director of Athletics for Compliance



*Mike Gentry* Assistant Director of Athletics for Athletic Performance



Sandy Smith Assistant Director of Athletics for Ticketing Operations

The Virginia Tech Sports Medicine Department is an everchanging and developing unit that strives to provide the most current and comprehensive care to all student-athletes.

The department, under the leadership of Gunnar Brolinson, D.O., Delmas Bolin, M.D., and Mike Goforth, director of athletic training, is constantly evolving to incorporate new ideas and stateof-the-art resources for the betterment of student-athletes.

A professional staff including primary care physicians who are Board certified in family medicine and sports medicine, orthopaedic surgeons, certified athletic trainers, physical therapists, chiropractors, massage therapists, sports psychologists, nutritionists and orthotists — is available to manage the health care of Tech's student-athletes.

As part of the evolution, Tech recently completed its first full year in the new 4,300-squarefoot Eddie Ferrell Memorial Training Room. This area consolidated the training rooms that existed in the Merryman Center and Cassell Coliseum. The new facility gives the training staff a centralized area to care for Tech's student-athletes.

The new room, which nearly doubles the size of the former Merryman Center facility, also allows the staff to utilize that room for physical therapy, chiropractic care and massage therapy.

With its completion, Virginia Tech now has more than 10,000 square feet dedicated to sports medicine, placing Tech in the top five percent nationally.

In addition, the \$10 million Merryman Center, a state-of-theart facility which includes 2,400 square feet of medical space, supplements the training room.

This treatment room has numerous treatment modalities, including portable X-ray, electric stimulation, ultrasound, hot and cold packs and a lumbar/cervical traction unit. It also has offices for the staff, dozens of training tables, two cold tubs, whirlpools, an underwater treadmill, a Biodex System 3 and various other pieces of rehabilitation equipment.

### **Athletic Training**

The training, medical and strength and conditioning staffs each have a role in bringing the athlete back quickly and ready to play. After an

injury, an athlete will go through rehabilitation and physical therapy. Athletes are then moved

to weight

Nick Richey

training, as they become able. The strength and conditioning staff uses specific programs for each injury in an effort to get the athlete back quickly.

The range of benefits athletes have access to include custom orthotics, custom mouth guards, specialized DonJoy prophylactic bracing and many other options to help prevent or protect them from injuries.

A vital part of student-athletes services is the access to the Schiffert Student Health Center in McComas Hall.

A health center and counseling services are available on one side of McComas Hall, while recreation sports and fitness programs are available on the other. The center also has a fully operational diagnostic laboratory, X-ray facilities and eight full-time physicians.

If physical therapy is needed, student-athletes can be seen by therapist Mark Piechoski in the Ferrell Training Room. In addition, staff sport psychologist Gary Bennett is available to all student-athletes for personal and performance issues.

Virginia Tech also enjoys the services of Dr. Greg Tilley, team chiropractor.

Team orthopaedic surgeons Dr. Marc Siegel, Dr. Scott Urch and Dr. Joe Prudhomme bring a wealth of experience and skills to assist when athletes need orthopaedic surgery.

Tech also maintains a special relationship with Montgomery Regional Hospital, the choice for state-of-the-art equipment to perform surgeries, diagnostic imaging and processing of laboratory requests.

Nick Richey begins his first year as an athletic trainer with the Virginia Tech softball team.



### Student-Athlete Academic Support Services

The success of Virginia Tech's softball program rests largely on the academic progress of each student-athlete. The academic performance of Tech student-athletes has improved each year due in part to the Student-Athlete Academic Support Services (SAASS).

The Virginia Tech softball team consistently has one of the highest team GPAs in the athletic department. In 2000, the team had the ninth-highest GPA in Division I-A softball, with a team average of 3.28. That year, Michelle Meadows was voted a first-team Academic All-American for the second year in a row.

In 2002, Ashlee Dobbe, Carmen Farmer and Amy Voorhees all earned first-team all-district academic honors with Dobbe going on to earn firstteam All-America honors for her 3.86 GPA.

The Virginia Tech graduation rate for student-athletes has risen significantly in recent years and reached 70 percent in 2003 as compared to the national average of 60 percent.

The 70 percent studentathlete graduation rate marks the second straight year and five in the last 10 years that Tech has reached that level. In addition to

posting impressive

graduation



Lois Berg

figures, Virginia Tech's student-athletes continue to excel in the classroom. Last spring, the Athletic Director's Honors Breakfast paid tribute to a record 371 student-athletes, student trainers, student managers, cheerleaders and HighTechs who posted 3.0 or greater GPA's in the 2002 calendar year.

Student-athletes are the most visible student component of a university. They entertain thousands of fans, students and alumni. Their athletic ability and achievement is the primary focus for national media attention. Athletic events bring back not only faithful alumni, but are a welcome mat for potential new students.

Student-athletes devote many hours to practice, conditioning and training that are

not required of all students. Due to their time commitment and their high visibility, it is an obligation and in the best interest of the university to supply these students with services which will allow them to maximize their academic potential.

SAASS commits to providing fundamental and supplemental programming, consistent with University and NCAA policy, aimed at enhancing each student athlete's educational experience leading to graduation.

The expectations of the Virginia Tech community are that each student-athlete achieves their maximum academic and athletic potential. With the proper assistance, facilities and encouragement, these potentials can become a reality.

SAASS provides programming for studentathletes from their freshman year through graduation. This includes a comprehensive orientation to Tech, study hall, mentoring, tutoring, academic monitoring, academic recognition and eligibility education.

Additionally, student-athletes are referred to and encouraged to take advantage of other campus agencies charged with helping students in their academic pursuits.

Academic facilities for student-athletes include the Monogram Room, a large room used as a study hall area, adjacent to the SAASS office in Cassell Coliseum.

The HEAT (Hokies Engaging in Advanced Technology) Lab and its satellite sites house over 40 computers in Cassell Coliseum. Laptop computers are also available for Tech athletes to use when travelling to away contests. The athletic department also provides areas for private, quiet study for the athletes' convenience.

Chris Helms, in his fifth year at Tech, is the director and is responsible for the development and leadership of the office.

Assisting him are associate directors Lois Berg and Colin Howlett, Katie Ammons, Renia Edwards, Drew Scales and Terrie Repass.

Berg, who is in her 14th year at Tech, is in charge of the Hokie softball team.

The Office of Student Life at Virginia Tech helps in providing assistance to student-athletes in



a number of areas. Megan Armbruster, director of student life. is dedicated to enhancing

the quality of

Megan Armbruster

the studentathlete experience through the programs that this office administers.

The office implements the CHAMPS/Life Skills Program, which provides a well-rounded model for student-athletes to develop the individual skills necessary to lead successful and productive lives.

The goal of this program is to enhance five areas of

commitment that are vital to personal growth of studentathletes. Those areas are service, academic excellence, career development, athletic excellence and personal development.

The program attempts to build individual confidence, promote respect for diversity, enhance interpersonal relationships, develop leadership skills, and enable each one to make a valuable contribution to the community.

Armbruster is in her first year at Virginia Tech as the director of student life.

As director, she will oversee the day-to-day operation of the office of student life, as well as direct the CHAMPS/Life Skills Program.

Armbruster comes to Tech from the University of Nebraska, where she has spent the last

several years. She last served as assistant academic counselor at the Hewit Academic Center for Student-Athletes.

fice of Student Life

She earned her bachelor's degree in community health education in 1998 and received her master's in educational administration in 2001, both from Nebraska.

Graduate assistants Amy Turley and Jessica Hood are assisting Armbruster this year in coordinating the programs and activities of the Office of Student Life.

**Hokies With Heart** 

Hokies With Heart is a program developed by the Office of Student Life, which promotes the involvement of Virginia Tech's student-athletes in community service activities.

The Virginia Tech softball program takes great pride in the many projects to which it contributes, including the Hokie Readers program, the Special Olympics, hospital visits and a canned food drive.

#### VT-SAAC

The Virginia Tech Student Athlete Advisory Committee (VT-SAAC) promotes effective communication between athletics administration and studentathletes to better serve their needs.

The program is completely run by student-athletes and each varsity team has two representatives.

VT-SAAC participates in a community service activity called Winning Choices.

This program sends athletes to local elementary, middle and high schools to talk about the importance of citizenship, work ethic, and working with others.



### Athletic Performance

Thanks to the direction of Assistant Athletics Director for Athletic Performance Mike Gentry, the Virginia Tech strength and conditioning program is among the best in the nation

The softball team trains in the Jim "Bulldog" Haren Weight Room. Located in Jamerson Athletic Center, the 5,000-square foot weight room was officially dedicated in September 1985 to Haren, a former Hokie

football player and longtime supporter of the Virginia Tech Athletic Department.

With the two facilities, the Hokies have over 22,000-square feet of strength and conditioning training space.



Gentry is in his 16th season as the Hokies'

Terry Mitchell director of strength and conditioning.

As assistant athletics director for athletic performance, his duties include overseeing the strength and conditioning training of athletes in all 21 varsity sports at Virginia Tech.

A native of Durham, N.C., he received his bachelor's degree in physical education from Western Carolina University in 1979 and received his master's from the University of North Carolina at Chapel Hill in 1981.

He received his doctorate in curriculum and instruction, with an emphasis in motor behavior, from Tech in 1999.

Gentry worked as an assistant strength coach at UNC and as the head strength coach at East Carolina University prior to

coming to Virginia Tech in 1987.

In 1995 and 1996, Gentry was recognized by the National Strength and Conditioning Association as a finalist for the National Strength and Conditioning Professional of the Year.

Gentry has a son, Roy Christopher, who is 12.

Assisting Gentry in the weight room this year are three full-time assistant strength and conditioning coaches: Jay Johnson, assistant director of strength and conditioning, Terry Mitchell, strength and conditioning coordinator of men's Olympic sports and Emily Chones, strength and conditioning coordinator for women's Olympic sports. Gentry will also have the services of four graduate assistants — Erin O'Neil, Lisa Guarneri, Gabe Teeple and Jarrett Ferguson.

Mitchell, who handles strength and conditioning for Virginia Tech's softball team, has experience in the Texas Rangers farm system.

He graduated from Lee (Tenn.) College in 1994 and is currently pursuing a master's at Tech.

He is married to the former Terri Thompson and this is his third year with the softball program.

Chones, who is in her third year at Tech, handles many of the women's Olympic sport teams. She graduated from Maryland, where she played lacrosse.

Johnson helps out with the Hokie football team. He received his B.A., in physical education from Emory & Henry in 1995, his master's in physical education from Radford University in 1998 and his doctorate from Virginia Tech in 2001.



The Virginia Tech softball team works out in the Jim "Bulldog" Haren weight room, one of two weight rooms in the athletic department complex.

#### **Sports** Nutrition

In July 2000, the Virginia Tech Athletics Department added another program to better serve the needs of student-athletes - sports nutrition. Amy Freel serves as the Director of Sports Nutrition at Virginia Tech.

Freel graduated from Ball State University with her bachelor's degree in dietetics in

1996 and received her master's in dietetics from Ball State in 1998.



Freel works one-onone with student-athletes to provide them with information that they need on their diet. She also provides individual players with diet counseling on issues

Amy Freel

such as gaining lean muscle mass, losing body fat, and how to eat to improve performance.

The sports nutritionist works with the "Training Edge," a dining option for healthconscious students and athletes, to design menus for training tables and daily menu selections.

Also in July 2002, the Virginia Tech Athletics Department purchased the BOD POD body composition system. Tech is one of a handful of college athletic departments using this type of cutting edge technology.

#### Sport Psychology

A service offered to Virginia Tech studentathletes since August, 2000, is sport psychology.

The sport psychology staff includes Dr. Gary Bennett, who coordinates psychological services for student-athletes, and Dr. Robert Miller, director of the Cook Counseling Center.

The psychologists meet with studentathletes on an individual basis for personal counseling and to discuss the mental aspects of the game.

As a team, the sport psychologists work on team building, communication and performance enhancement.

The psychologists also offer an injury group to afford injured athletes the opportunity to meet with other injured athletes and talk about their recovery process.

Injured athletes may also meet individually with the sport psychologists if they do not feel comfortable in the group or cannot make the sessions.

The response to the sport psychology program has been very positive. The studentathletes are very receptive to the services offered by the doctors.

The sport psychology office reaches out to athletes who may not have considered going to the counseling service that is offered to all students at Virginia Tech.

### Hokie Fastpitch Club The Backbone of Virginia Tech Softball

## Hopes are high for Virginia Tech softball, and for good reason ...

With five winning seasons in the book and yet another successful campaign looming in 2004, in addition to its move to the Atlantic Coast Conference next season, the Virginia Tech softball program is poised to take the step to the next level.

With a solid nucleus of upperclassmen returning, a good group of newcomers joining the squad, and several new upgrades in facilities, the program is headed in the right direction.

But there's more to the Virginia Tech softball program than the present. Now in his ninth season as the head coach of the Hokies, Scot Thomas, along with assistants Alicia Smith and Al Brauns, is working hard to build Virginia Tech softball into a national power. The staff's hard work is only equalled by the dedicated studentathletes who proudly represent Virginia Tech athletics.

However, building the program into a national power cannot be accomplished without the support of the Fastpitch Club. Through valuable donations to the Virginia Tech softball program, you can share the experience of helping Virginia Tech reach its ultimate goal of reaching the top. For more information, contact Bobby Swain at (540) 231-1320 or (540) 382-0903 Mailing address: PO Box 703 Christiansburg, VA 24068 divot@vt.edu

#### About the Hokie Fastpitch Club

#### Make-A-Hit (Levels of Support)

Single: \$25.00 Double: \$50.00 Triple: \$75.00 Home Run: \$100.00 or above make checks payable to VTAF

#### Mail Application to:

Virginia Tech Softball Office Hokie Fastpitch Club 218 Cassell Coliseum Blacksburg, VA 24061

Herb Alcorn David & Susan Amos Ron Angert Crystal Armes Dick & Sally Arnold Bane & Margaret Atkinson William Atkinson Kim Avent-Wyngaard R.T. & Brenda Avery Pat Ballard Bayse & Company Mary Beall Sandy, Sandi & Stefany Bennett Aaron Blacka Archie Blair Jim & Barb Blair Jim & Treva Blair Bronwyn Blair Todd & Mary Brinkman Paul & Cynthia Brown Randv Butt C & F Construction Samuel Camden Dan Carper Vincent J. Cilimberg, Jr. Henry Clifton Cara Colbert Deborah Cook Paul Cox Randy Crockett Shannon Crowder Rob & Lori Crowell

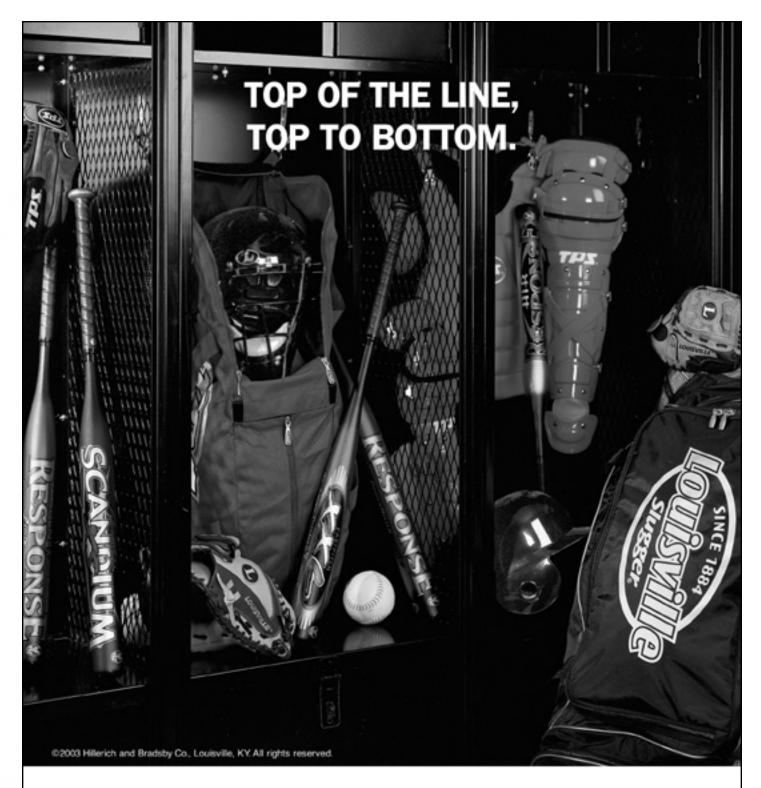
**Richard Crowell** Tiny & Wanda Croy Jim Davis Doris Despar Larry Devereaux Tina Diamond Chris & Cindy Dobbe Margaret L. Driscoll Larry & Paulette Drombetta Tom Duetsch Dennis & Susan Duncan Don Dunford Bill Ellenberger Wayne & Kathleen Evans Jennifer Evans-Casstevens Chuck & Betty Farmer John Flowers Laura Flowers Laura Fornash Marshall & Peggy Frank Joseph Gabbard Terri Garland Harold Gray Jim & Eileen Green Marcellas Hampton Tony Handy Bob Hansen George Hawkins Wendy Hayden-Niday Mike & Pam Hayes Christy Huber Firel & Kim Hudson Robby Hudson

Sarah Hudson Jerry & Tonya Hurt Jim & Phyllis Hutton Billy & Linda Hypes Bill Jackson Jr. Angle Jenkins-Sponaugle Bob & Judith Job Michelle Johnson Doug & Helene Jones Jim & Carmen Jones Randy Jones, Jr. Ray Kaczmarek Jennie Kallio Bud & Barbara Keever Jack & Rhonda King Doug Koelemay Lauren Koelemay Erik, Brenda & Kara Krumhardt Susan Lavne Bill Lester Ira & Louise Long Tommy Love Mary Lowzinski Wes & Pat Lowzinski Wayne & Lynn Martin Luke & Marna Maynard Charles McKay Heather McKenzie Ray McKibben Jennifer McKibben Pete & Pat Meadows Tom & Glenda Meadows

Join us in supporting the Hokies (list updated as of Jan. 15, 2004)

> Stuart Mease Aubrey Meyers Larry Miller Bob Mills Katie Mills John & Kay Moody Bill & Kathy Moore Phillip Moore Patrick & Sydneia Murphy Bill Ortega (U.T.C.) Wes & Joanna Palmer Jim & Gail Patterson Larry & Joanne Perry Bill & Vicky Price Jay & Mary Price John & Amelia Prosise Dick Quible Glenn & Dixie Reynolds Ronald & Yvonne Reynolds Jim Rhodes Jack & Judy Ridinger Jason Ridinger Roanoke Valley Hokie Club Sara Rowley-Hipple Malinda Sayers John & Judy Scott Kevin & Cindy Shrader Mr. & Mrs. W. E. Skelton Pete & Lisa Smith **Bob Spencer** Jeb & Susan Stewart Blaine & Dreda Stone **Bill Stover**

Nicole Strada Kristi Strang Bud & Nikki Sutphin Bobby & Patricia Swain Mike & Mark (T.O.T.S.) Darren Talbert John & Rosemarie Tamminen Lincoln Taylor Pete Terry Wec Terry Charles Teske Carolyn Thomas Wayne & Kim Todd Christine Trunnell Raybur Vandergrift Larry & Vickie Verbage Richard & Cheryl Voorhees Lawrence & Linda Walsh Fred & Dottie Weaver Erin Weaver Wendall & Ann Weisend Allison Weist Tom Whitaker John Widgen Jim Wightman Bill & Pam Winfrey Sara Wolf-Wright Mary E. Wolverton Wes & Janet Worsham William & Diane Wylie Pete Young



**ON YOUR WAY TO THE TOP?** Use the gear that can help you get there: TPS gear from Louisville Slugger.

Louisville Slugger can outfit you with everything from bats to fielding and batting gloves to equipment bags, helmets and accessories. Best of all, every item in the line is truly top of the line.


That's why you'll find TPS gear in the locker rooms of America's most dominant teams. And if you're serious about fastpitch, you'll have Louisville Slugger TPS gear in your locker, too.



The official bat of America's pastime.=

www.slugger.com

# Blacksburg, Va.



### **COLLEGE TOWN, U.S.A.**

One of America's classic college towns, Blacksburg is a perfect setting for Virginia Tech.

Located in Southwest Virginia on a plateau between the Blue Ridge and Alleghany Mountains, Blacksburg combines the laid-back lifestyle of a small town with the amenities one would expect to find around a major center of higher education. Together, the town and university have worked hard to create a progressive community that ranks among the nation's elite living

environments. Blacksburg was recently named one of the Top 10 places to live by *Outside* magazine. Virginia Tech and the Town of

Blacksburg gained national and international attention by creating the world's first "electronic village." Businesses and industries have been drawn by the quaint town's potential.

Established in 1798 by John and William Black, the town is surrounded by scenic mountain views that accentuate the area. The nearly 40,000 residents (including students) enjoy a close proximity to a variety of recreation areas such as the Blue Ridge Parkway, Appalachian Trail, Claytor Lake and the New River.

#### 2004 HOKIE SOFTBALL SCHEDULE

2004	HUKIE SUFIBALL SL	HEUULE
Feb. 13-15	Georgia Softball Invitational	
	(at Athens, Ga.)	
13	vs. Buffalo	Noon
	at Georgia	4 p.m.
14	vs. Appalachian State	10 a.m.
15	TBD	TBD
20-22	Elon Invitational	
	(at Burlington, N.C.)	
20	vs. Akron	11 a.m.
	vs. Campbell	1 p.m.
21	vs. North Carolina A&T	11 a.m.
	vs. Robert Morris	3 p.m.
22	vs. Elon	11 a.m.
27-29	NFCA Leadoff Classic	
	(at Columbus, Ga.)	
27	vs. Michigan	2:30 p.m.
27	vs. Georgia Tech	5 p.m. 🧉
27	vs. U.S. Olympic Team (scrim.)	8:30 p.m. 💡
28	vs. Nebraska	12:30 p.m.
29	TBD	TBD
Mar. 3	at Radford (DH)	2 p.m.
7-10	Rebel Spring Games	
	(at Kissimmee, Fla.)	
7	vs. George Mason	8:50 a.m.
	vs. Toledo	10:40 a.m.
9	vs. St. Bonaventure	10:40 a.m.
10	vs. Central Michigan	12:30 p.m.
10	vs. Niagara	8:50 a.m.
10.11	vs. Butler	10:40 a.m.
12-14	Blue & Gold Classic	
10	(at Miami, Fla.)	44
12	vs. UMass	11 a.m.
10	at Florida International	4 p.m.
13 14	vs. Miami (Ohio) TBD	11 a.m. TBD
14	JAMES MADISON (DH)	
19-21	Hokie Fastpitch Club Classic	2 p.m.
19-21	(at Blacksburg, Va.)	
19	EAST TENNESSEE STATE	1 p.m.
10	ST. FRANCIS	3 p.m.
20	MARSHALL	1 p.m.
20	APPALACHIAN STATE	3 p.m.
21	MOUNT ST. MARY'S	2 p.m.
24	at Virginia (DH)	2 p.m.
27	at Boston College (DH) *	Noon
28	at Connecticut (DH) *	11 a.m.
April 2	RUTGERS (DH) *	2 p.m.
4	VILLANOVA (DH) *	Noon
10	PITTSBURGH (DH) *	Noon
13	LIBERTY (DH)	3 p.m.
16	ST. JOHN'S (ĎH) *	2 p.m.
18	SETON HALL (DH) *	Noon
21	vs. East Tenn. State (at Bristol, Ter	
21	vs. Tennessee (at Bristol, Tenn.)	7:30 p.m.
24	at Providence (DH) *	Noon
27	vs. Virginia <i>(at Salem, Va.)</i>	7 p.m.
30	at Notre Dame (DH) *	4 p.m.
May 2	at Syracuse (DH) *	Noon
13-15	BIG EAST Championship (at Syr	acuse, N.Y.)
20-23	NCAA Regionals (TBA)	
26-30	WCWS (at Oklahoma, City, Okla.)	

\* denotes BIG EAST games Home games in ALL CAPS All home games played at Tech Softball Park All times and dates subject to change

